
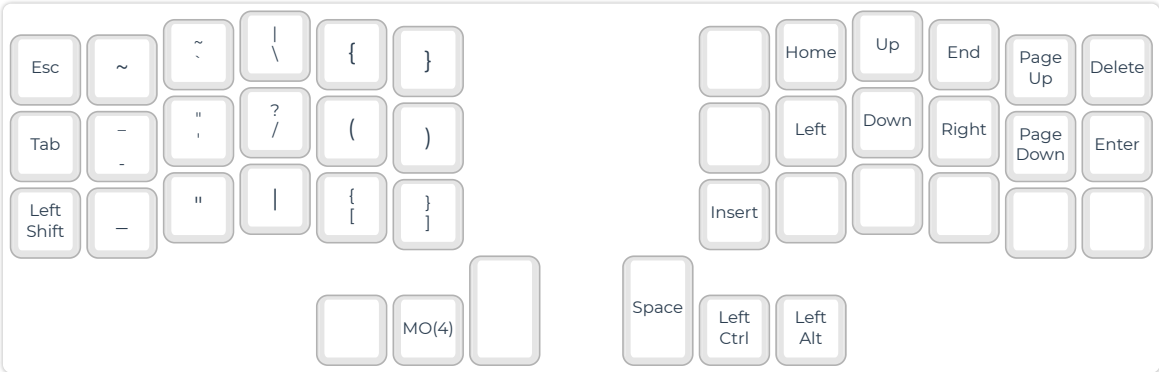


Keyboard	crkbd/r2g
Layout	LAYOUT_split_3x6_3
Author	Anonymous
Date	12/22/2022 10:20:22 AM
Source	https://github.com/qmk/qmk_firmware/tree/master/keyboards/crkbd/r2g
Notes	My awesome keymap

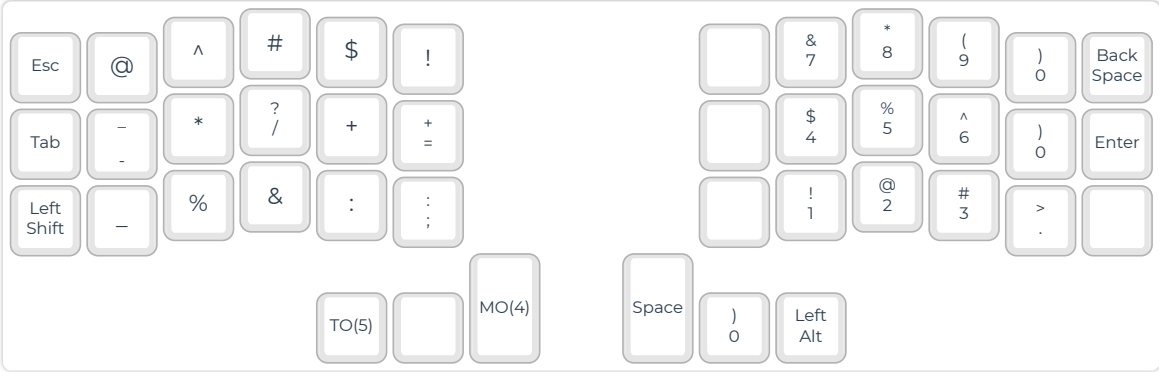
Layer 0



Layer 1



Layer 2



Layer 3

Esc

F1

F2

F3

F4

F5

F6

F7

F8

Left Shift

F9

F10

F11

F12

TO(5)

Space

Left Ctrl

Left Alt

Num Lock

Insert

Print Screen

Left OS

Right OS

Menu

Caps Lock

Layer 4

Hue +

Sat +

Bright +

Effect +

RGB Toggle

Hue -

Sat -

Bright -

Effect -

RGB Mode +

BL Breath

BL On

BL Off

BL +

BL Toggle

BL Cycle

Mute

Vol -

Vol +

Brightness Down

Brightness Up

Reset

EEPROM Reset

Layer 5

Esc

Q

W

E

Left Shift

A

S

D

Left Ctrl

Space

TO(0)

F2

F3

F5

F11

L

G

H

B