

# HR Analytics Dashboard

Associates Degree

Bachelor's Degree

Doctoral Degree

High School

Master's Degree

Total Employees

166

Attrition

39

Attrition Rate

17.31%

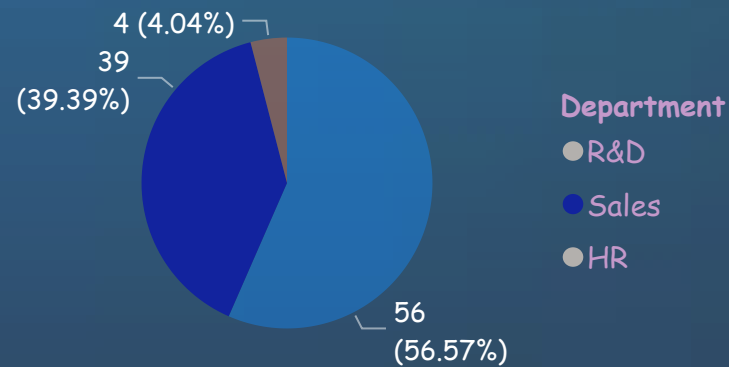
Active Employees

473

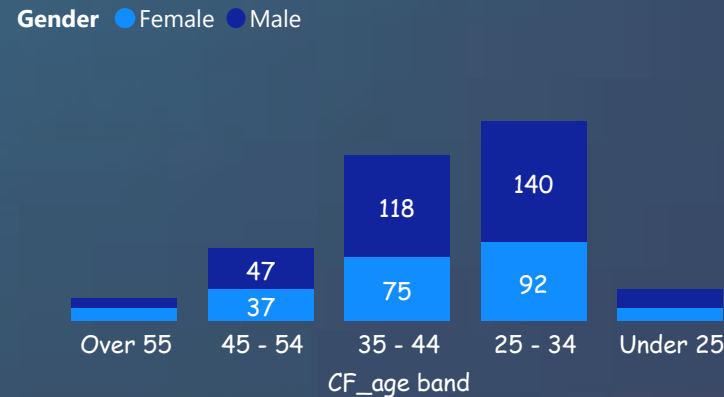
Average Age

36

## Department Wise Attrition



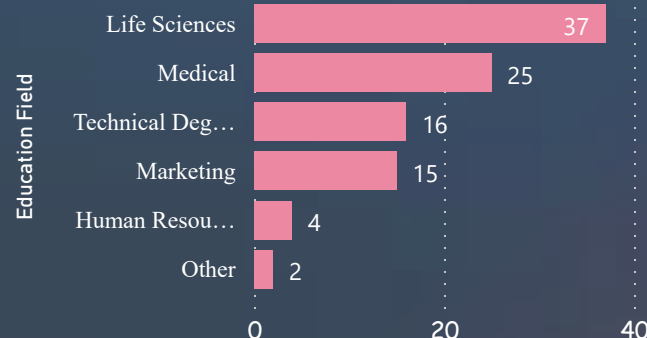
## No of Employees by Age Group



## Job Satisfaction(Ratings)

Job Role	1	2	3	4	Total
Healthcare Representative	11	7	12	18	48
Human Resources	5	7	4	6	22
Laboratory Technician	24	23	27	30	104
Manager	8	11	9	12	40
Manufacturing Director	8	17	17	12	54
Research Director	8	4	10	8	30
Research Scientist	21	29	38	34	122
Sales Executive	30	21	35	34	120

## Education Wise Attrition Rate



## Attrition Rate By Gender for Different Age Groups

