



Current Month Transactions

18,325✓

Goal: 17,339 (+5.69%)

Current Month Profit

\$71,682.4✓

Goal: \$67,871.8 (+5.61%)

Current Month Returns


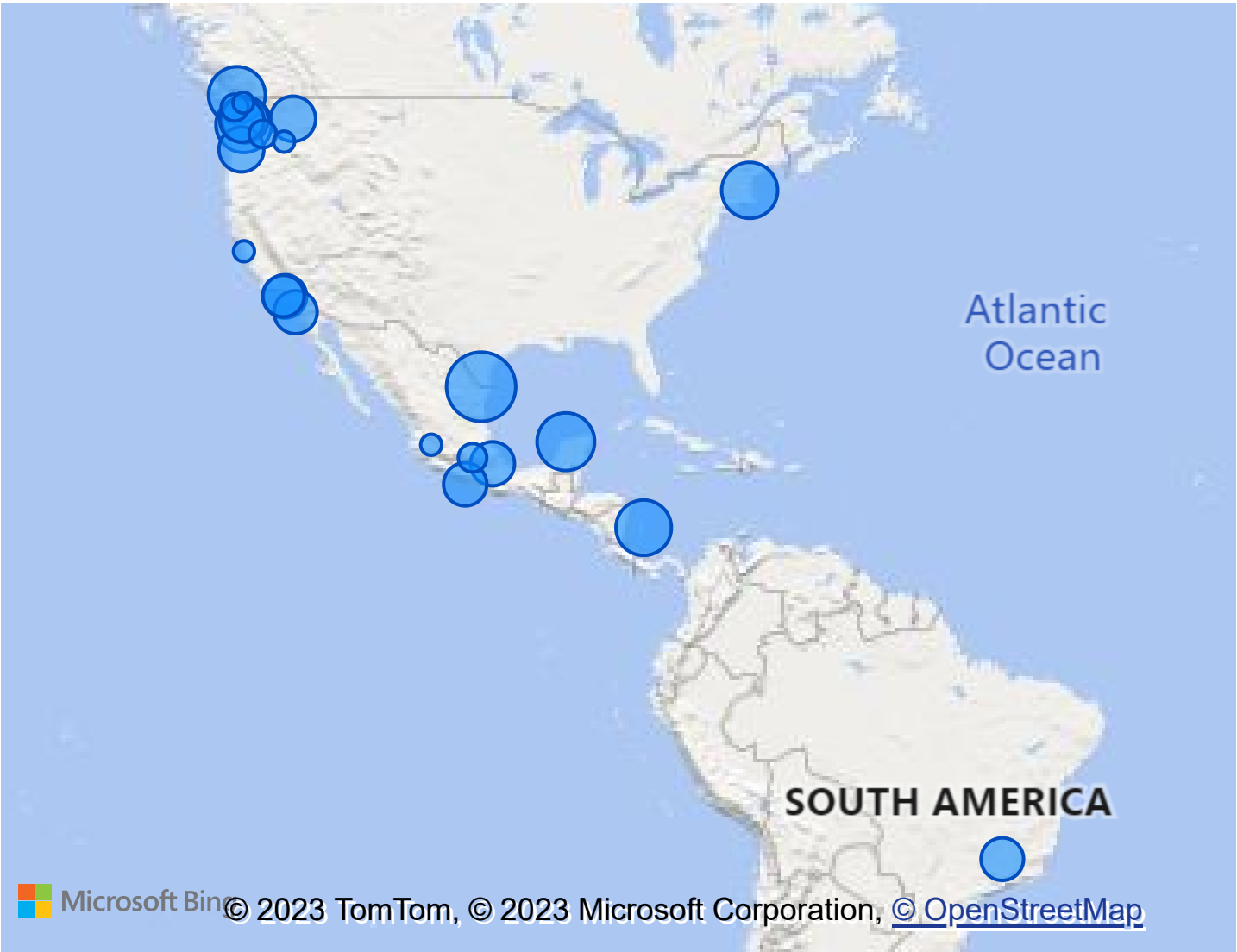
496!

Goal: 482 (-2.9%)

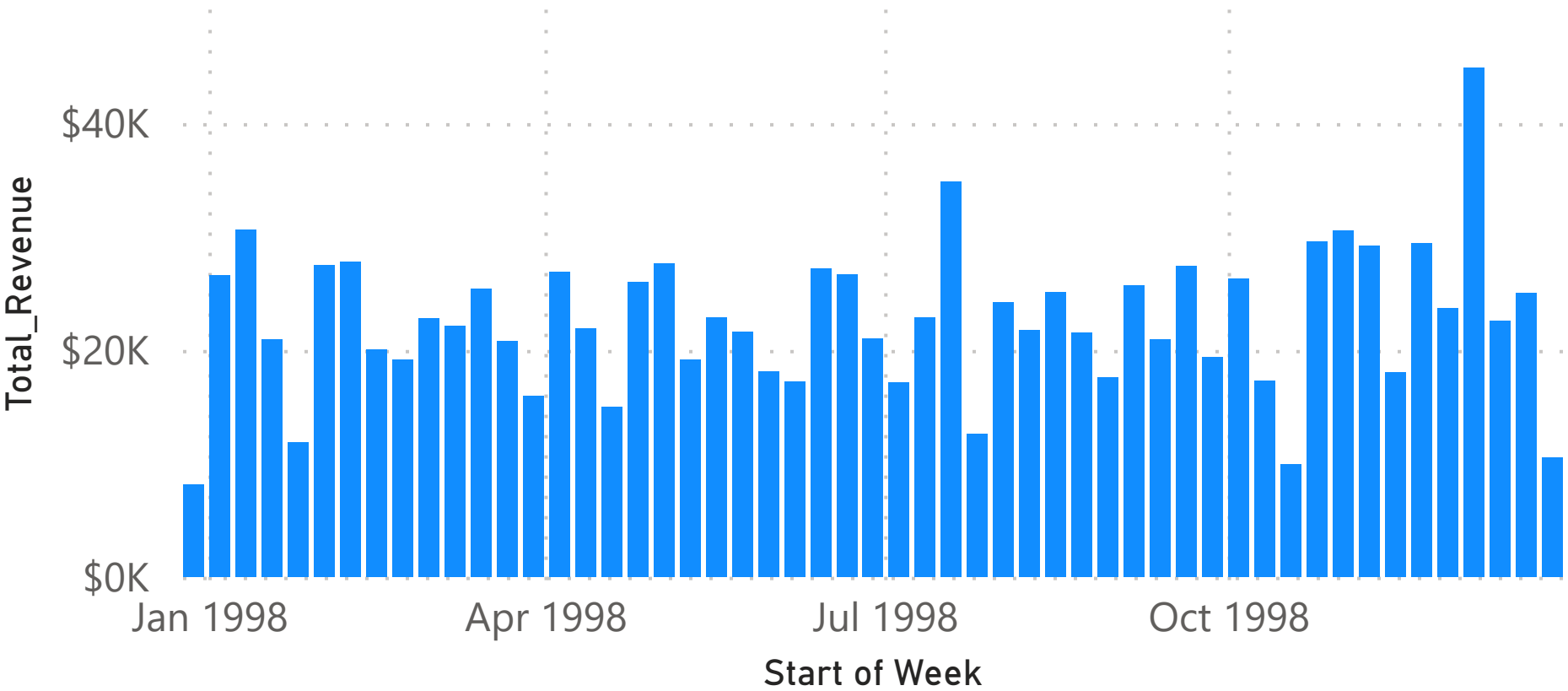
product_brand	Total_Transactions	Total_Profit	% Profit_Margin	% Return_Rate
Hermanos	5,342	\$21,753.1	58.64%	0.95%
Ebony	5,238	\$20,353.8	59.81%	0.96%
Tell Tale	5,112	\$19,982.0	58.05%	0.99%
Tri-State	5,099	\$19,979.8	58.91%	1.10%
High Top	4,940	\$19,810.4	60.42%	1.01%
Nationeel	4,408	\$18,616.8	60.44%	1.18%
Best Choice	4,218	\$18,354.5	60.64%	0.81%
Horatio	4,195	\$17,736.8	58.42%	1.26%
Fort West	4,108	\$15,834.2	59.80%	0.97%
Fast	4,097	\$16,468.8	61.03%	1.07%
Sunset	3,953	\$14,018.0	60.45%	1.03%
Carrington	3,891	\$14,883.0	59.52%	0.78%
Red Wing	3,870	\$15,869.5	59.36%	1.06%
Big Time	3,816	\$15,560.1	60.20%	1.05%
Cormorant	3,744	\$15,749.4	61.60%	0.87%
Imagine	3,634	\$15,102.5	61.40%	1.06%
Super	3,618	\$13,868.1	60.59%	0.96%
Denny	3,584	\$16,015.2	58.02%	0.99%
High Quality	3,577	\$16,138.9	59.98%	1.13%
Golden	3,550	\$13,255.6	58.72%	0.88%
BBB Best	3,514	\$12,991.3	62.12%	0.80%
PigTail	3,467	\$11,617.2	60.68%	1.04%
Plato	3,352	\$12,748.4	63.55%	1.06%
Landslide	3,270	\$10,646.9	58.65%	0.98%
CDR	3,078	\$12,062.1	58.98%	1.11%
Better	2,823	\$9,179.3	61.15%	1.07%
Carlson	2,564	\$10,534.0	61.20%	0.97%
Blissent	2,564	\$10,186.0	60.18%	0.93%
Total	113,668	\$449,626.6	59.94%	1.00%

Total_Transactions by store_city

- Select all
- Canada
- Mexico
- USA



Weekly Revenue Trend



Revenue vs. Target

