



# Employee Presence

Apr 22

May 22

Jun 22

91.83%  
Present %

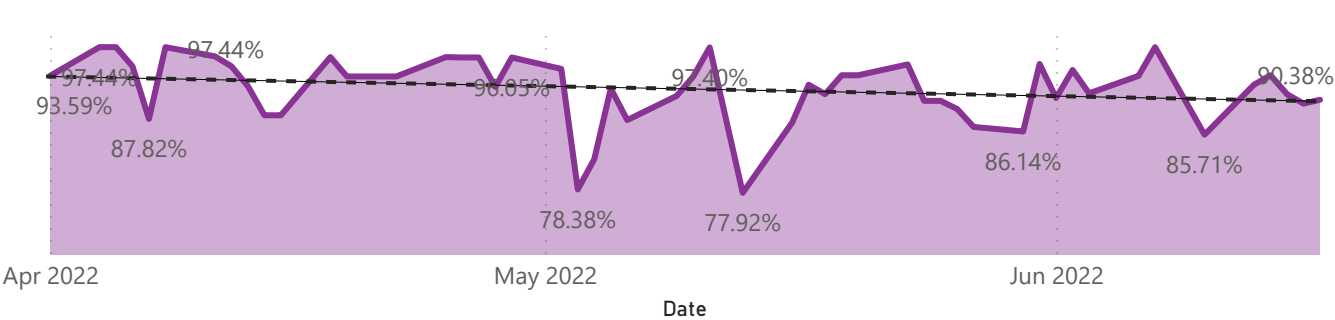
10.00%  
WFH %

1.10%  
SL %

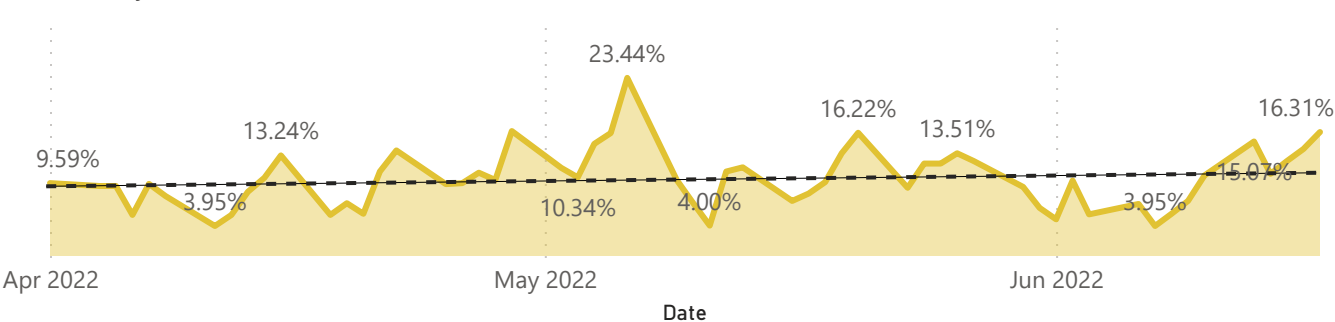
Name	Present %	SL %	WFH %
Gregory Carr	52.38%	0.00%	100.00%
Ayanna Atkins	58.93%	10.71%	9.09%
Kaylah Schultz	69.64%	0.00%	25.64%
Roman Colon	71.43%	0.00%	20.00%
Trystan Ortega	72.22%	1.85%	0.00%
Madelynn Gray	75.00%	5.21%	11.11%
Ana Little	76.36%	1.82%	0.00%
Zaiden Wheeler	80.00%	0.00%	100.00%
Finnegan Gilbert	81.40%	0.00%	8.57%
Emma Freeman	82.14%	6.25%	8.70%
Miya Hampton	83.04%	1.79%	3.23%
Bo Cordova	83.93%	1.79%	23.40%
Miley Combs	83.93%	0.00%	0.00%
Nick Orozco	83.93%	0.00%	12.77%
Phoenix Brady	83.93%	0.89%	0.00%
Esperanza Iwain	85.71%	1.79%	0.00%
Total	91.83%	1.10%	10.00%

Name	4/1/2022	4/4/2022	4/5/2022
Zaiden Wheeler			
Xiomara Ruiz	P	P	P
Will Mahoney	P	P	P
Weston Horton	P	P	P
Tucker Austin	P	P	P
Trystan Ortega	P	P	P
Total	HML	HPL	HPL

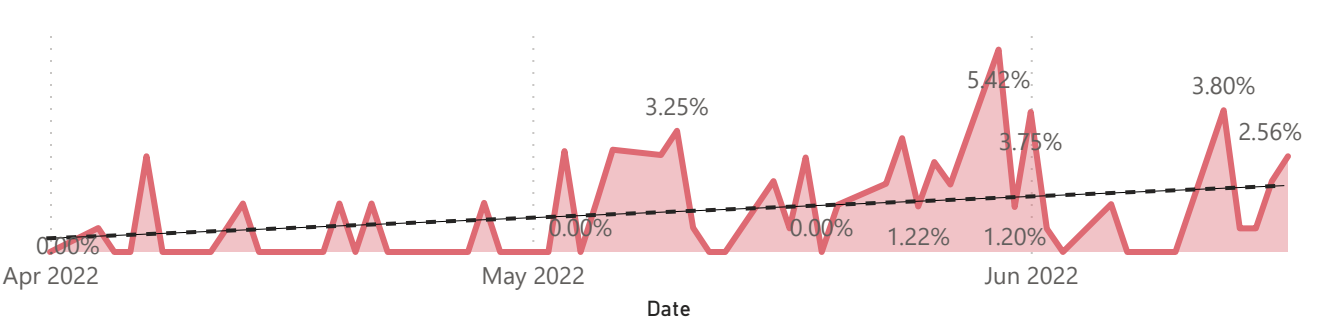
Present % by Date



WFH % by Date



SL % by Date



Total Leaves

