



Northwinds Sales Analysis

Click one of the options below to navigate:

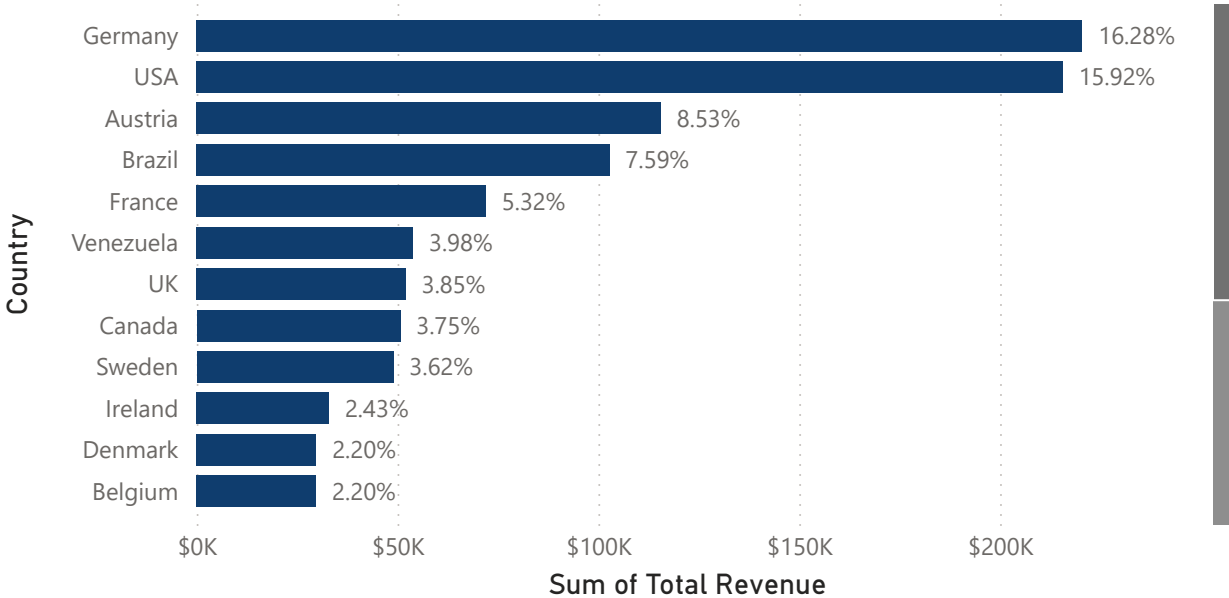
Sales by Country

**Sales by Products
and Categories**

Sales by Year

[Return to Dashboard](#)

Sum of Total Revenue by Country



Top 3 Companies

QUICK-Stop (Germany)	
\$106,726.49	7.88%
Sum of Total Revenue	% Revenue

Ernst Handel (Austria)	
\$92,212.35	6.81%
Sum of Total Revenue	% Revenue

Save-a-lot Markets (USA)	
\$84,801.95	6.26%
Sum of Total Revenue	% Revenue

\$1.14M

Sum of Total Revenue

91

Number of companies

Sum of Total Revenue by Country

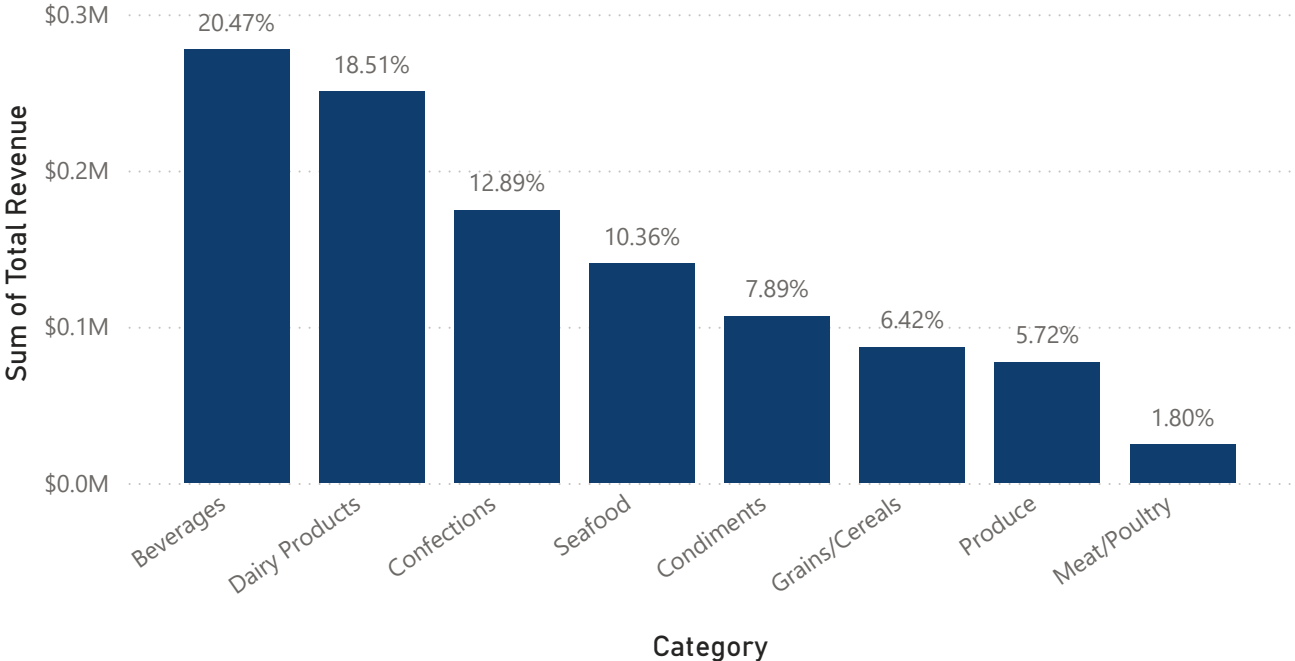


Return to Dashboard

Country ▼

- ☐ Argentina
- ☐ Austria
- ☐ Belgium
- ☐ Brazil
- ☐ Canada
- ☐ Denmark
- ☐ Finland
- ☐ France
- ☐ Germany
- ☐ Ireland
- ☐ Italy
- ☐ Mexico
- ☐ Norway
- ☐ Poland
- ☐ Portugal
- ☐ Spain
- ☐ Sweden
- ☐ Switzerland
- ☐ UK
- ☐ USA
- ☐ Venezuela

Sum of Total Revenue by Category




Most profitable categories and products

Least profitable products and categories

\$1.14M
Sum of Total Revenue

Top vs Least Selling Products Overview (Toggle bookmark to change)

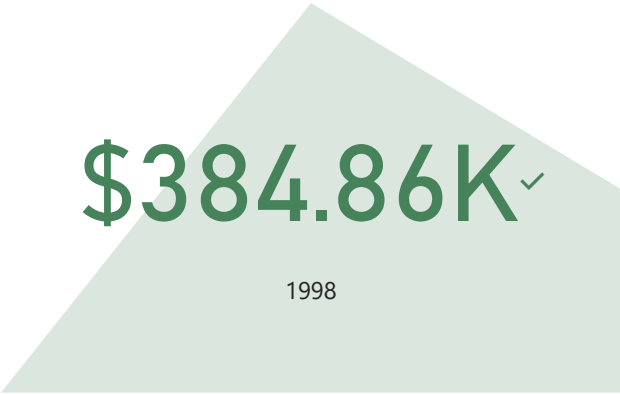


Return to Dashboard

Year: All ▼

- ☒ Select all
- ☐ 1996
- ☐ 1997
- ☐ 1998

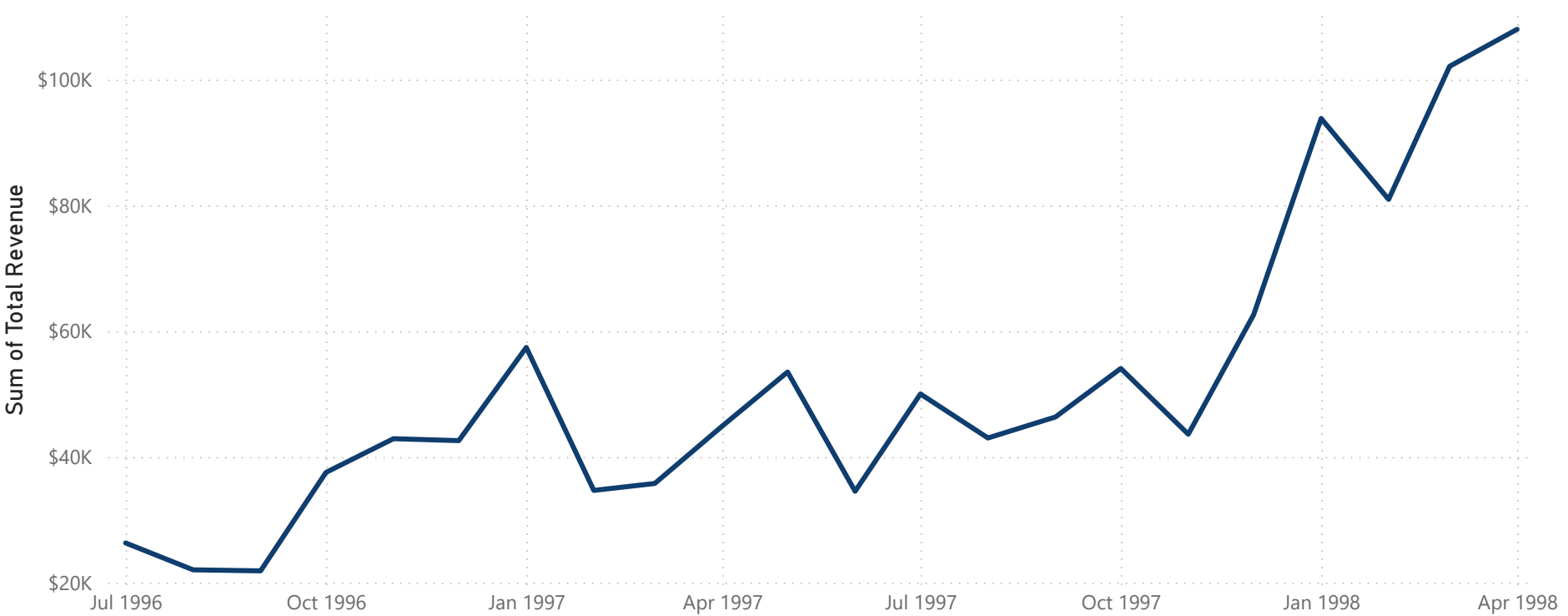
Sum of Total Revenue by Year



Top 3 Products in the Period

Côte de Blaye	
\$149,983.10	60,656.95
Sum of Total Rev...	Previous Year Sales
Raclette Courdavault	
\$76,293.45	24,154.85
Sum of Total Rev...	Previous Year Sales
Camembert Pierrot	
\$50,214.80	16,930.45
Sum of Total Rev...	Previous Year Sales

Sum of Total Revenue by Year and Month



Sum of Total Revenue by Year and Category

Category ● Beverages ● Condiments ● Confections ● Dairy Products ● Seafood

