

# CREDIT CARD TRANSACTION REPORT

week\_start\_date

All

Q4

Q3

Q2

Q1

Revenue

55M

Total Interest

7.8M

Transaction Amount

45M

Transaction Count

656K

F

M

Silver

Blue

Gold

Platinum

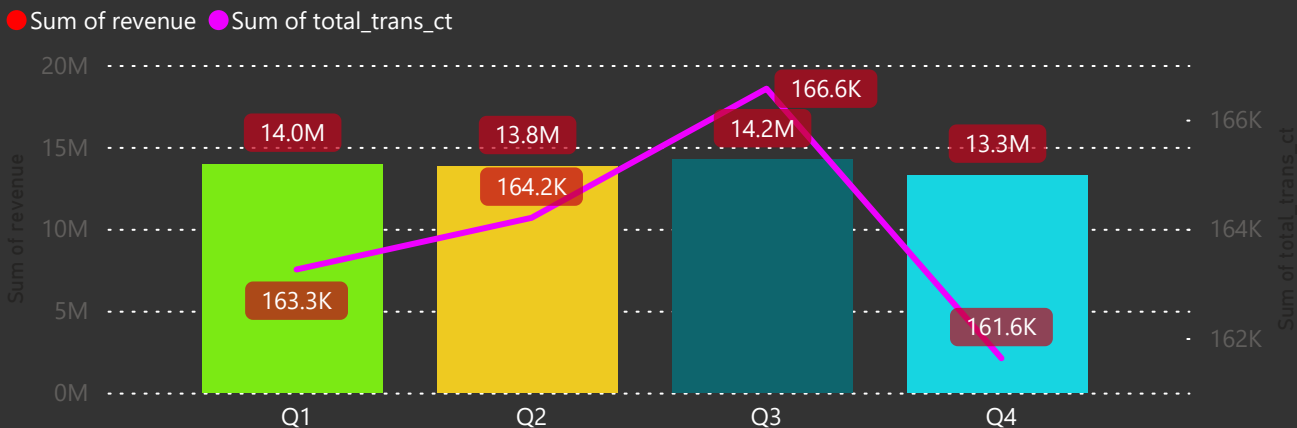
Med

Low

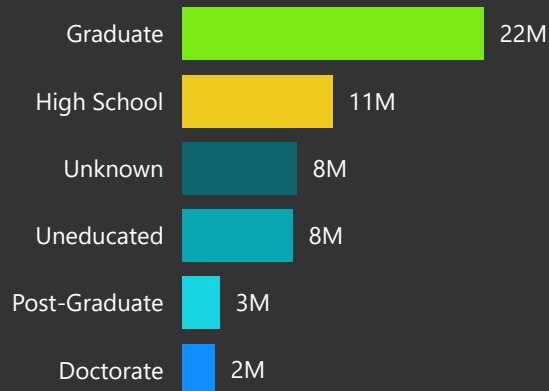
high

card_category	Sum of revenue	Sum of total_trans_amt	Sum of interest_earned
Platinum	1135608	953314	1,61,629.05
Gold	2454072	2024078	3,73,784.16
Silver	5586332	4586746	8,12,081.28
Blue	46139398	36957875	64,95,887.74
Total	55315410	44522013	78,43,382.23

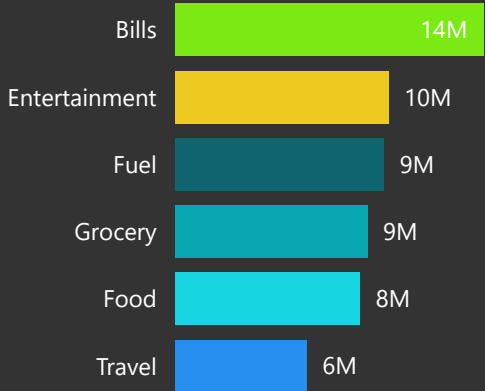
QTR Revenue and Total Trans Count



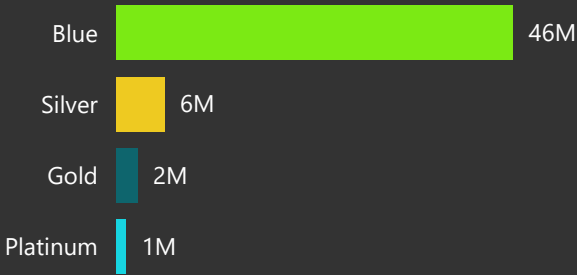
Revenue by Education



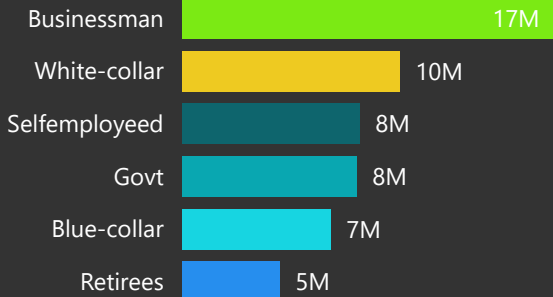
Revenue by Expenditure Type



Revenue by Card Category



Revenue by Customer Job



# CREDIT CARD CUSTOMER REPORT

Revenue

55M

Total Interest

7.8M

Customer satisfacti

3.2

Income

576M

week\_start\_date

All

M

30M

F

25M

Q4

Q3

Q2

Q1

Silver

Blue

Gold

Platinum

Swipe

Online

Chip

customer_job	Sum of revenue	Sum of income	Sum of interest_earned
Blue-collar	6904279	72262158	9,52,800.57
Businessman	17387832	186959919	25,39,390.31
Govt	8111701	88773989	11,60,016.37
Retirees	4535184	48675030	6,30,359.24
Selfemployed	8261758	75313288	11,19,741.81
White-collar	10114656	103930055	14,41,073.93
Total	55315410	575914439	78,43,382.23

