

Years

2012

2013

2014

2015

Sales
\$28.48K

Quantity
313

Avg del
days
-5

Return orders
1079

Sum of Sales by Segment



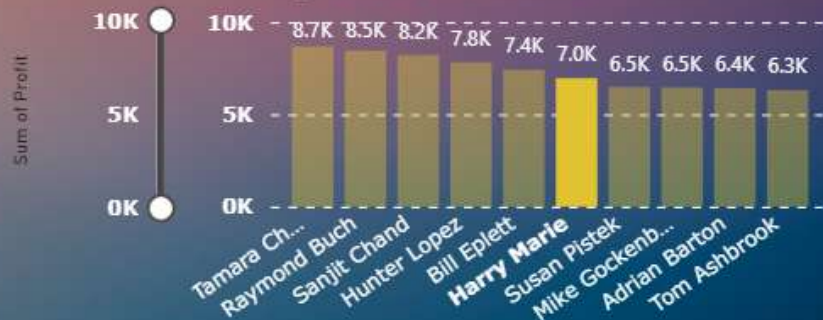
Sum of Sales by Market




Sales by Region




Top 10 Customers



Top 5 loss products



Top 5 Profit products





Sales
\$2.68M

Quantity
38.11K

Avg del
days
-4

Return orders
1079

Sum of Sales by Segment



Sum of Sales by Market



Sales by Region



Top 10 Customers



Top 5 loss products



Top 5 Profit products





Years

2012

2013

2014

2015

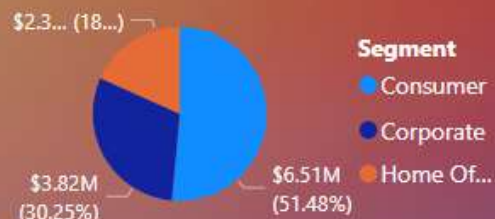
Sales
\$12.64M

Quantity
178.3...

Avg del
days
-4

Return orders
1079

Sum of Sales by Segment



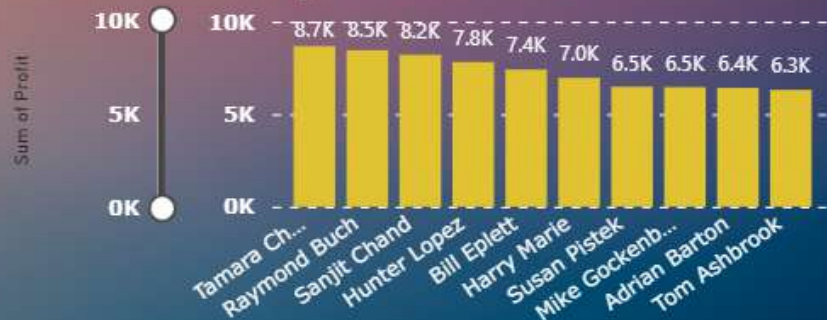
Sum of Sales by Market



Sales by Region



Top 10 Customers



Top 5 loss products



Top 5 Profit products

