

Orders and Reviews dashboard

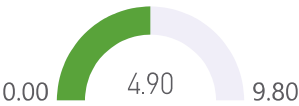
No Of Payments
using CCAvenue

60

No Of Offline
Payments

199

average rating



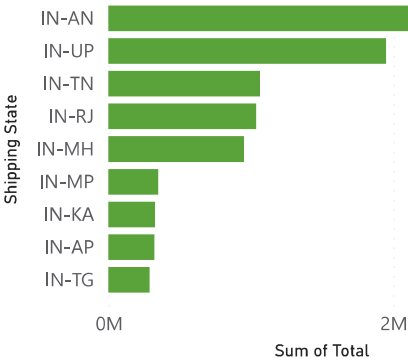
stars

2.30	3.30	4.20	4.50	4.70	4.90
3.00	4.00	4.30	4.60	4.80	5.00

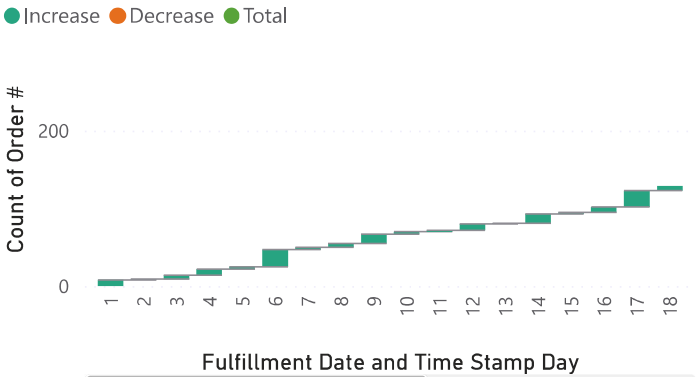
category

All

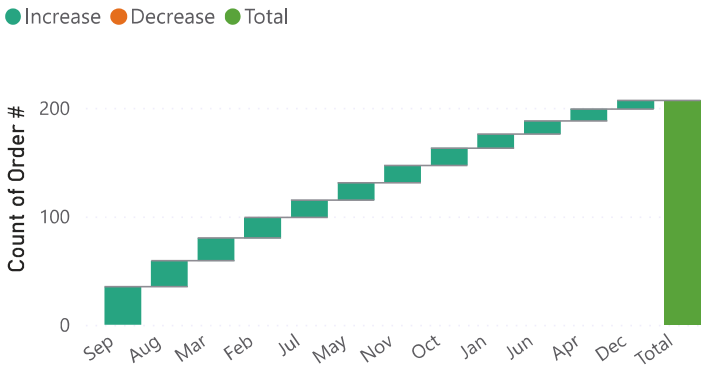
Top 10 consumer States of India



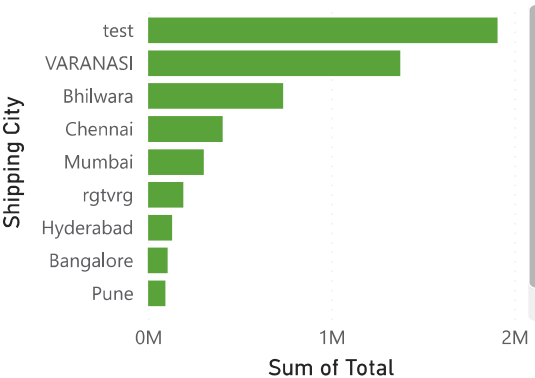
No of Order by Day



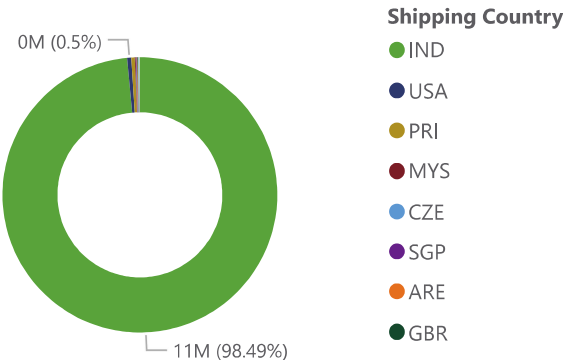
No Of Orders Per Months



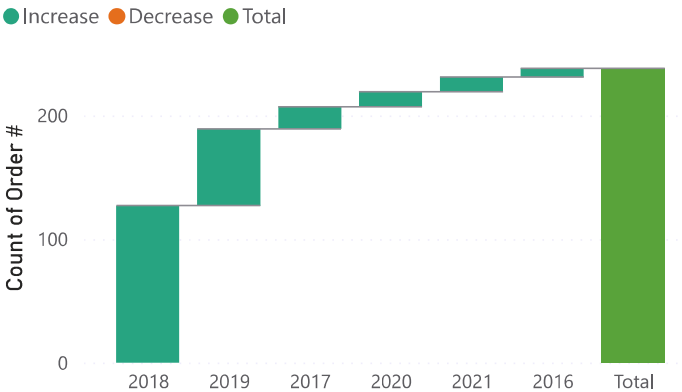
Top 10 consumer cities of india



total sales country wise



No Of Order Per Year



INSIGHTS

Out of 259 payments data 60 are done using CCAvenue and 199 are done using offline payments.

Highest number of order are received in the month of september .

Highest no of order are received in year 2018 .

Top 10 consumer cities of India are Varanasi , Bhilwara , Chennai ,Mumbai , rgtvrg , Hyderabad ,Bangalore , Pune .

Top 10 consumer state of India are Andhra Pradesh , Uttar Pradesh , Tamil Nadu , Rajasthan , Maharashtra , Madhya Pradesh , Karnataka ,Telangana

98.49% of sales are from India .