

# HR Analytics

Associates  
Degree

Bachelor's  
Degree

Doctoral  
Degree

High  
School

Master's  
Degree

Female

Male

## Overall Employees

1470

## Attrition

237

## Attrition Rate

16.1%

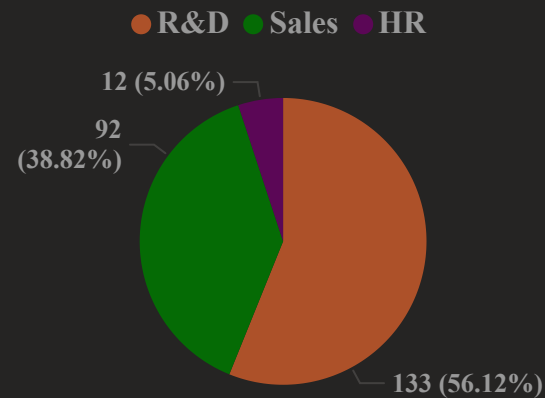
## Active Employees

1233

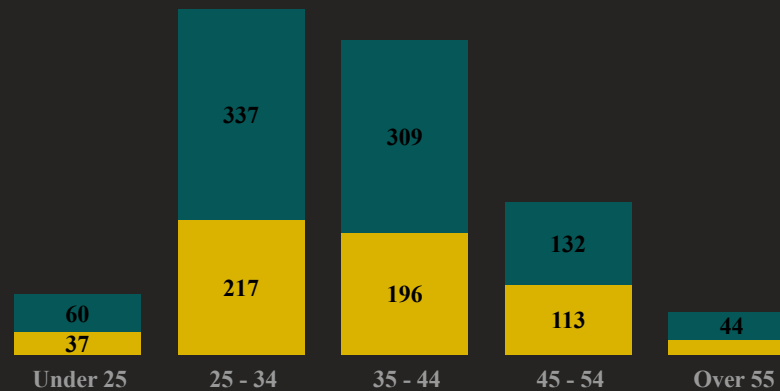
## Average Age

37

## Department Wise Attrition



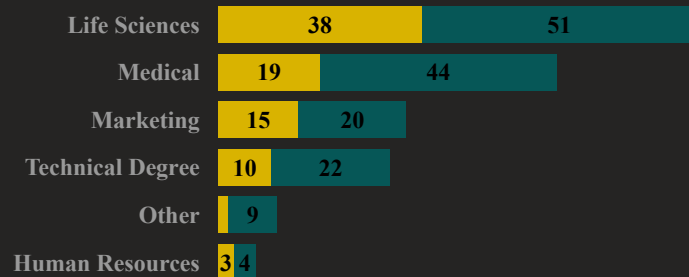
## No of Employees by Age Group



## Job Satisfaction Rating

Job Role	1	2	3	4	Total
Healthcare Representative	26	19	43	43	131
Human Resources	10	16	13	13	52
Laboratory Technician	56	48	75	80	259
Manager	21	21	27	33	102
Manufacturing Director	26	32	49	38	145
Research Director	15	16	27	22	80
Research Scientist	54	53	90	95	292
Sales Executive	69	54	91	112	326
Sales Representative	12	21	27	23	83
Total	289	280	442	459	1470

## Education Field Wise Attrition by Gender



## Attrition Rate by Gender for Different Age Groups

