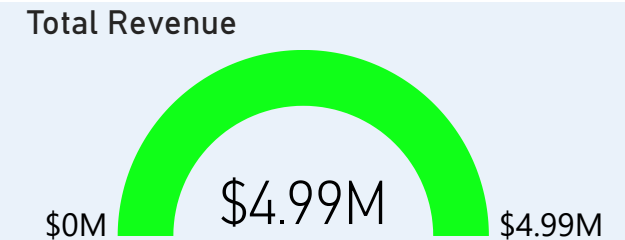




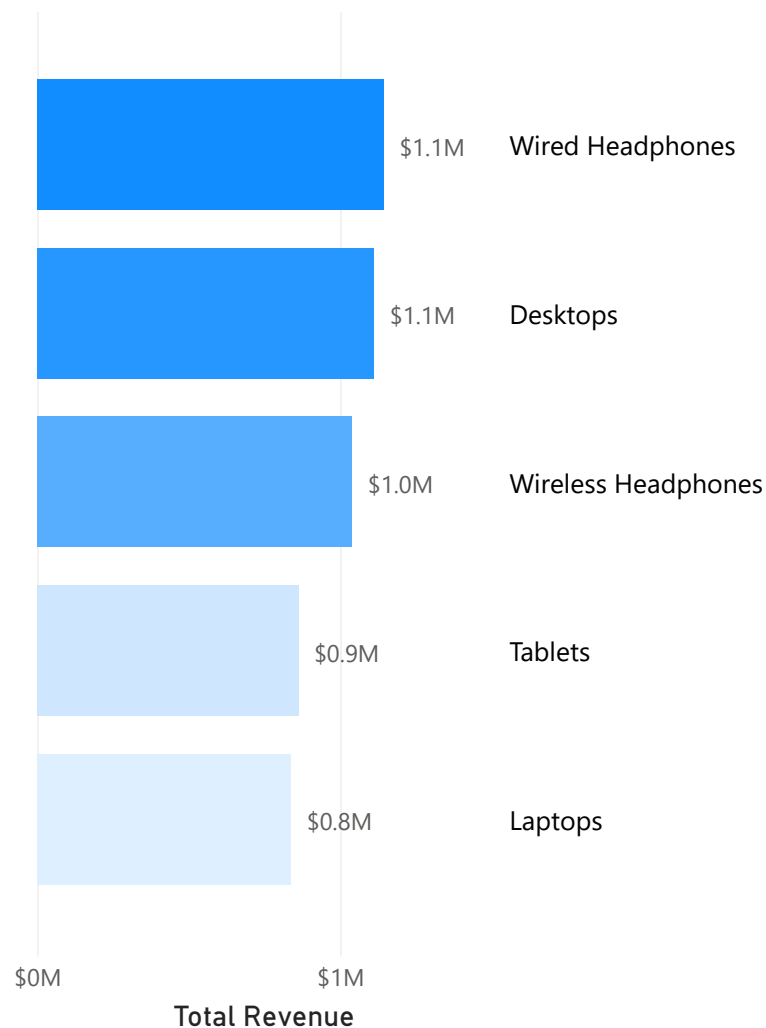
40.69%
Gross Profit Margin

14.01%
Net Profit Margin



Total Revenue by Subcategory

Total Revenue \$0.84M \$1.14M



SubcategoryName

ProductName	Total Revenue	Total Orders	TotalReturns
AKG K371	\$103,283.1	166	22
Alienware m15	\$175,500.99	299	28
Amazon Echo Dot	\$94,314.61	169	20
AmazonBasics Laptop Sleeve	\$42,605.64	84	12
Anker PowerCore 10000	\$38,050.25	85	18
Anker PowerLine+ Lightning Cable	\$132,710.17	284	24
Anker Powerline+ USB-C to USB-A Cable	\$77,693.04	108	10
APC Back-UPS Pro UPS	\$79,686.57	179	19
Apple HomePod mini	\$48,794.25	85	6
Apple iMac	\$37,844.68	83	7
Apple MagSafe Charger	\$32,328	90	12
ARRIS SURFboard SB6183 Cable Modem	\$106,559.64	204	16
ASUS ROG Zephyrus	\$64,100.8	173	18
ASUS RP-AC1900 WiFi Range Extender	\$99,470.37	185	22
ASUS RT-AC88U Router	\$51,871.08	68	10
ASUS ZenBook	\$84,583.03	181	13
Audio-Technica ATH-M50x	\$82,800.06	189	16
Bang & Olufsen Beoplay H9	\$29,479.11	83	14
Beats Studio3	\$58,994.25	85	7
Belkin Boost Charge Power Bank	\$76,765.45	181	17
Belkin MIXIT DuraTek Lightning Cable	\$36,306.9	85	12
Belkin SurgePlus USB Swivel Charger	\$92,180.55	183	20
Belkin Thunderbolt 3 Dock	\$16,560.18	78	12
Blue Yeti USB Microphone	\$57,166.56	88	10
Bose SoundLink Revolve	\$100,916.49	201	19
Total	\$4,993,858.29	10000	1000

Return on Assets

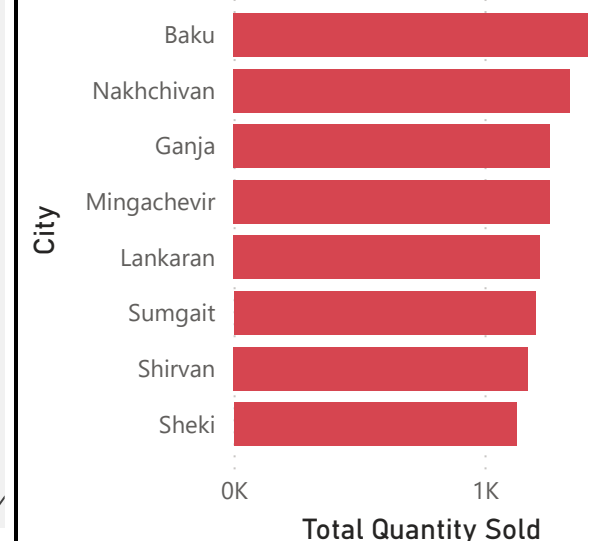
17.58%
ROA

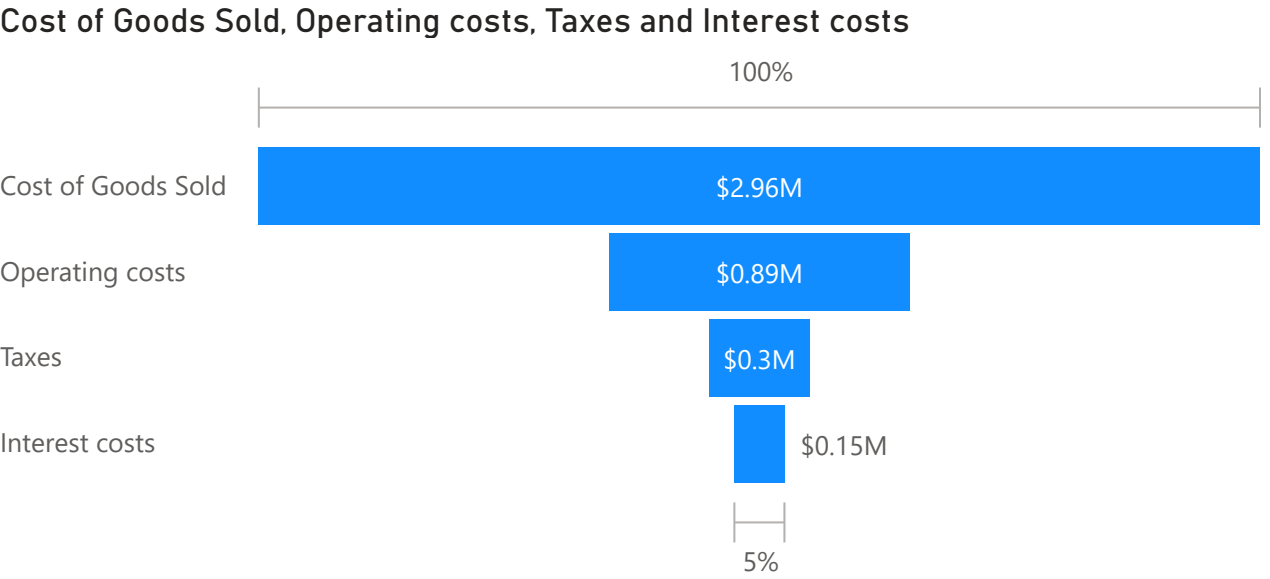
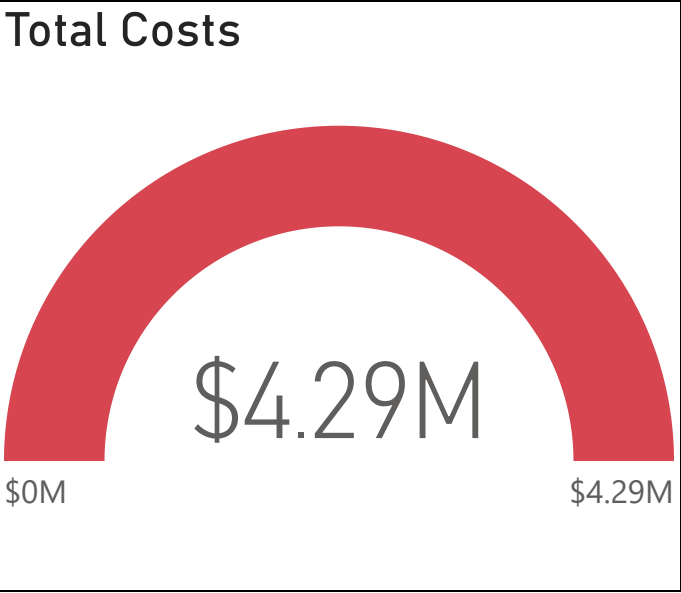

Return on Equity

19.01%
ROE

Alienware m15
Most popular product

Total Quantity Sold by City





Total assets

● Accounts Receivable ● Cash Assets ● Equipment ● Inventory

