

HR ATTENDANCE INSIGHTS

PRESENCE %

91.83%

WFH %

10.00%

SL %

1.10%

Name	presence %	wfh%	SL %
Ayanna Atkins	58.93%	9.09%	10.71%
Emma Freeman	82.14%	8.70%	6.25%
Mckayla Parker	91.07%	1.96%	5.36%
Madelynn Gray	75.00%	11.11%	5.21%
Kenley Marsh	87.50%	16.33%	4.46%
Ryann Guerrero	88.39%	1.01%	4.46%
Rey Novak	94.64%	3.77%	3.57%
Tucker Austin	94.64%	1.89%	3.57%
Xiomara Ruiz	92.86%	1.92%	3.57%
Salvatore Hendrix	94.44%	44.12%	2.78%
Total	91.83%	10.00%	1.10%

Name	01 April 2022	04 April 2022	05 April 2022	06 April 2022
Aditya Walls	P	P	P	P
Adriel Pace	P	P	P	P
Adyson Moyer	P	P	P	P
Alexander Davenport				
Alyson Huber				
Ana Little	P	P	HPL	PL
Andrew Cummings	P	P	P	P
April Ayers	P	P	P	P
Athena Rios				
Ayanna Atkins	WFH	P	P	P
Total	HML	HPL	HPL	HPL

Apr 22

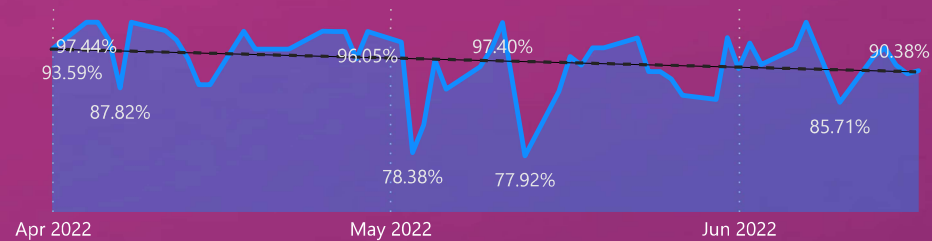
May 22

Jun 22

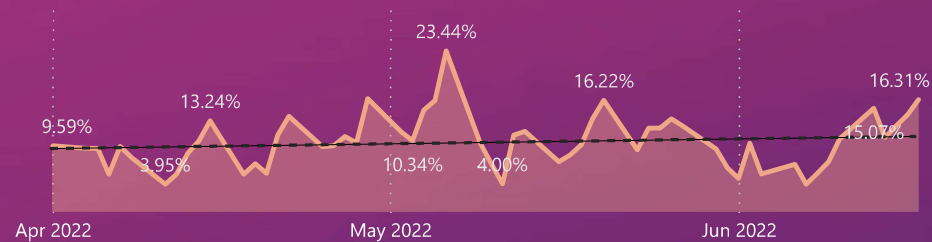
TOTAL WD

56

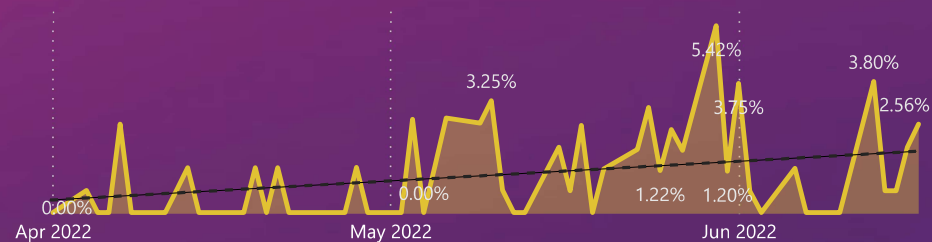
Presence Percentage By Date



WFH Percentage By Date



SL Percentage By Date



DAY	presence %
Mon	93.21%
Tue	93.03%
Wed	92.11%
Thu	90.72%
Fri	90.19%
Total	91.83%

DAY	wfh%
Fri	13.01%
Mon	8.77%
Thu	11.51%
Tue	8.11%
Wed	8.43%
Total	10.00%

DAY	SL %
Mon	1.62%
Tue	1.22%
Thu	1.05%
Wed	0.93%
Fri	0.70%
Total	1.10%