

The **E-Voting** Guide Book



Indian Institute of Technology Patna

About This Guide:

E-voting system :

Student User's Guide: It describes the basic and advanced features available on the Web pages for a student.

Administrator's Guide: It describes how to configure, customize.

Contents:

- 1 Student User Guide
- 2 Admin Guide

Student User Guide

Student User's Functionalities:

- 1.User Login
- 2.Voting
- 3.See Result
- 4.Logout
- 5.Register as Nominee

LOGIN

Login with the username and password provided through e-mail. See that you have entered the correct username, password and the most important the hall.


[IIT Patna](#) [About](#) [Services](#) [Contact](#)

E-Voting for Gymkhana, IIT Patna

E-Voting Team: Sourabh Bhagat, Vinod Dosapati, Yaswanth Duvvuru, Vinayak Bhockya :

LOGIN

Demo: User- 1201cs12 : Password- vinod



[Register as a nominee](#)

CONFORMATION CODE :

User will get the conformation code to e-mail it is default . you can also get code to your mobile. If you enter the wrong code you will be redirected to your home page ie login page. This increases the security of the software.

Confirm Your Entry

VOTING PAGE

Click on the post you want to vote. At the right side you will see the nominees. You will be provided with specific vote id for each nominee.

IIT Patna

Index

General Secratry

Technical Department

Mess Secratery

Litrature

Sports

Environmental

Cultural Depertment

Maintainance Secretry

Patna 2013-14

भारतीय प्रौद्योगिकी संस्थान पटना
Indian Institute of Technology Patna

VoterID : 2

Name	vinod
Department	tech
Vote	11
Supporter1	m
Supporter2	n

Agenda

Tooltip on top

भारतीय प्रौद्योगिकी संस्थान पटना
Indian Institute of Technology Patna

VoterID : 85374

Name	1201EE10
Department	tech
Vote	0
Supporter1	1201EE07
Supporter2	1201EE06

Agenda

Tooltip on top

Enter VoterID...

Vote

AGENDA

If you want to see the agenda of the nominee
click the button as shown in the image .

The screenshot displays the IIT Patna voting interface. On the left is a dark sidebar with navigation links: Index, General Secretary, Technical Department (highlighted), Mess Secretary, Literature, Sports, Environmental, Cultural Department, and Maintenance Secretary. The main content area shows two nominee profiles under the header 'भारतीय प्रौद्योगिकी संस्थान पटना' and 'Indian Institute of Technology Patna'. Each profile includes a table of details and two buttons: 'Agenda' (red) and 'Tooltip on top' (white). The first nominee has VoterID : 2, Name: vinod, Department: tech, Vote: 11, and Supporters: m, n. The second nominee has VoterID : 85374, Name: 1201EE10, Department: tech, Vote: 0, and Supporters: 1201EE07, 1201EE06. A blue circle highlights the 'Agenda' button for the second nominee, with a blue arrow pointing to it from the text 'click here to see agenda'. At the bottom, there is a search bar 'Enter VoterID...', a blue 'Vote' button, and a footer 'Patna 2013-14'.

भारतीय प्रौद्योगिकी संस्थान पटना Indian Institute of Technology Patna	
VoterID : 2	
Name	vinod
Department	tech
Vote	11
Supporter1	m
Supporter2	n
Agenda	Tooltip on top

भारतीय प्रौद्योगिकी संस्थान पटना Indian Institute of Technology Patna	
VoterID : 85374	
Name	1201EE10
Department	tech
Vote	0
Supporter1	1201EE07
Supporter2	1201EE06
Agenda	Tooltip on top

click here to see agenda

Enter VoterID...

Vote

Patna 2013-14

Continue Voting

Agenda

====> iam vinod

User Feedback.

POST

1201CS12

haii

1201CS12

how r u ??????

VOTED

If you have voted you will displayed as “you have voted”.Now you cannot vote to that post again.

The screenshot shows the IIT Patna website interface. A green banner at the top of the main content area displays the text "you have voted". Below this, there are two voter profiles, each with the IIT Patna logo and name. The first profile is for VoterID : 4, and the second is for VoterID : 444. Both profiles show a table with fields for Name, Department, Vote, and Supporter1. A red oval highlights the green banner, and a red arrow points from it to the text "you have voted" next to the second voter profile.

IIT Patna

1201CS12

you have voted

you have voted

भारतीय प्रौद्योगिकी संस्थान पटना
Indian Institute of Technology Patna

VoterID : 4

Name	sourabh
Department	mess
Vote	8
Supporter1	vinod

भारतीय प्रौद्योगिकी संस्थान पटना
Indian Institute of Technology Patna

VoterID : 444

Name	google
Department	mess
Vote	9
Supporter1	a

VOTING PROGRESS

You can see your voting progress in the homepage.

IIT Patna

1201CS12

Index

General Secratry

Technical Department

Mess Secratery

Litrature

Sports

Environmental

Cultural Department

Maintainance Secretry

Patna 2012-14

Hello 1201CS12

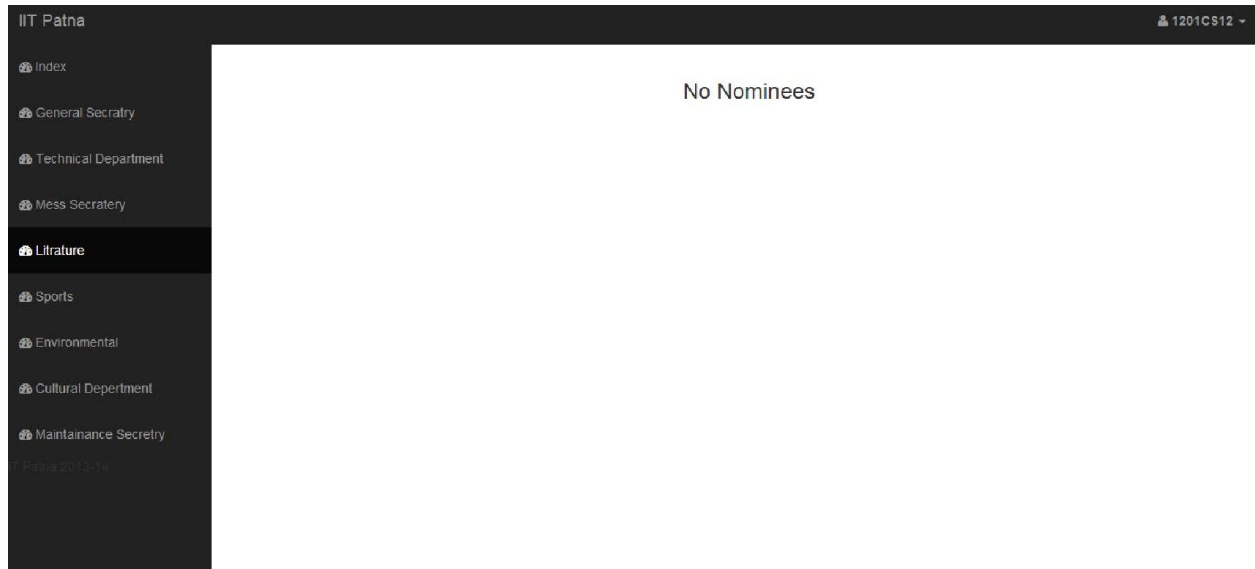
Welcome to Aryabhata Hall

Voting Progress 12.5%

Voted Progress

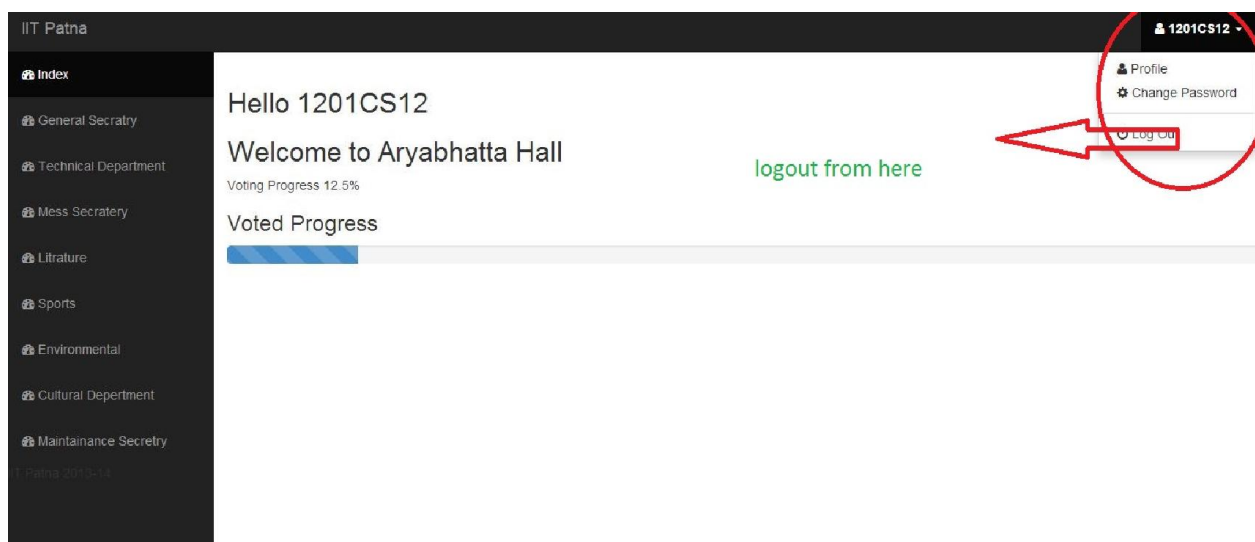
NO NOMINEE

If there is no nominee for any post ,you can leave the post.



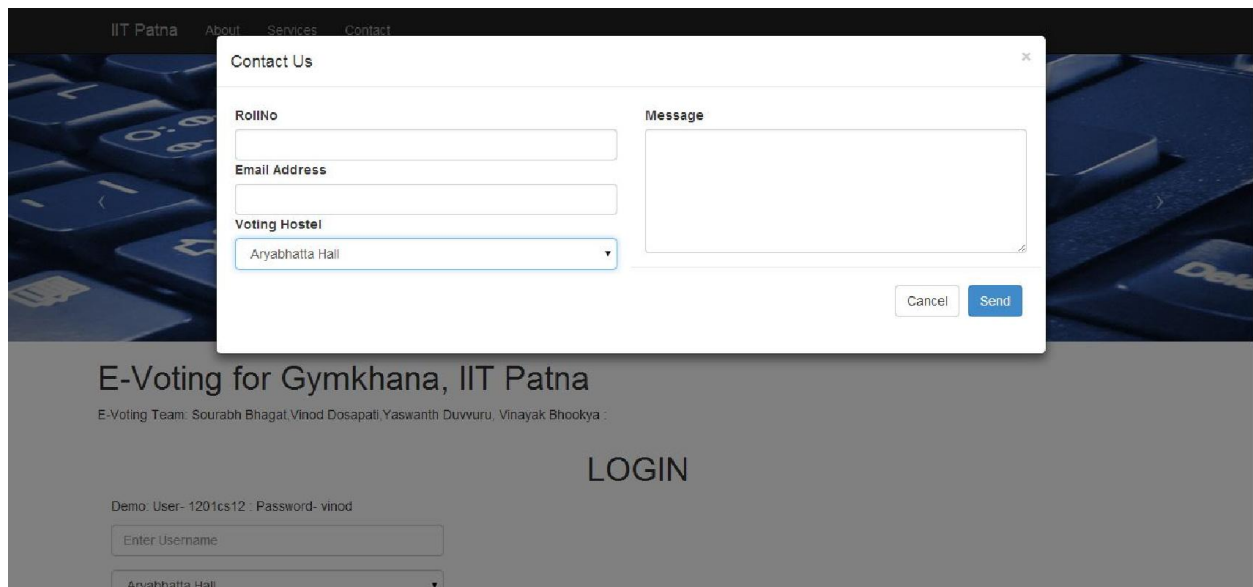
LOGOUT

You can logout from the link shown in the picture .You can also change the password of your account ,if you have any doubt on privacy.



CONTACT US:

If you have any queries about this project you can contact us .You can suggest us to implement any extra features.



The screenshot displays the 'E-Voting for Gymkhana, IIT Patna' website. A 'Contact Us' modal form is open, featuring a close button (X) in the top right corner. The form contains the following fields:

- RollNo**: A text input field.
- Email Address**: A text input field.
- Voting Hostel**: A dropdown menu with 'Aryabhata Hall' selected.
- Message**: A large text area for the user's message.

At the bottom right of the modal are 'Cancel' and 'Send' buttons. The background of the website shows a navigation bar with links: 'IIT Patna', 'About', 'Services', and 'Contact'. Below the navigation bar, the page title 'E-Voting for Gymkhana, IIT Patna' is visible, followed by the team name: 'E-Voting Team: Sourabh Bhagat, Vinod Dosapati, Yaswanth Duvvuru, Vinayak Bhokya :'. A 'LOGIN' section is also present, with a demo user note: 'Demo: User- 1201cs12 : Password- vinod'. The login form includes an 'Enter Username' input field and a dropdown menu currently showing 'Aryabhata Hall'.

REGISTER AS NOMINEE

If you want to Register as a nominee click the register link and enter the details. You can even watch the video how to proceed for the nomination. You need to enter your supporters.

IIT Patna About Services Contact

Nominations..!!

Step 1

Step 2

Step 3

Username

Confirm Username

Select Hostel

Aryabhata Hall

Select Department

General Secratry

Supporter 1

Supporter 2

Register



STEP 2

You need to enter the confirmation code to proceed for step 3 of registration.

[IIT Patna](#) [About](#) [Services](#) [Contact](#)

E-Voting for Gymkhana, IIT Patna

E-Voting Team: Sourabh Bhagat, Vinod Dosapati, Yaswanth Duvvuru, Vinayak Bhokya :

Nominee Code Sent to : dosapati.cs12@iitp.ac.in
Supporter1 Code Sent to : dosapati.cs12@iitp.ac.in
Supporter2 Code Sent to : dosapati.cs12@iitp.ac.in

Step2 For Nominations

Step 1

Step 2

Step 3

Enter Nominee Confirm Code

Enter Nominee Code

Enter Supporter1 Confirm Code

Enter Supporter1 Code

Enter Supporter2 Confirm Code

Enter Supporter2 Code

Step 2

STEP 3

In step 3 you can upload your photo or even you can take your image directly. Agenda should be entered below.

[IIT Patna](#) [About](#) [Services](#) [Contact](#)



E-Voting for Gymkhana, IIT Patna

E-Voting Team: Sourabh Bhagat, Vinod Dosapati, Yaswanth Duvvuru, Vinayak Bhokya :

Step 1

Step 2

Step 3



Select image

Enter Your Agenda

Submit

STEP 3 CONTINUATION

[IIT Patna](#) [About](#) [Services](#) [Contact](#)



E-Voting for Gymkhana, IIT Patna

E-Voting Team: Sourabh Bhagat, Vinod Dosapati, Yaswanth Duvvuru, Vinayak Bhokya :

Step 1

Step 2

Step 3



Change

Remove

Enter Your Agenda

I will change the country

Submit

DETAILS OF NOMINEE

You can take print out of your nomination form .

Information of candidate



Roll No	: 1201CS12
Nominee ID	: 96514
Department	: gs
Supporter 1	: 1201CS01(Verified)
Supporter 2	: 1201CS04(Verified)
Status	: Under Verification

Print this page

ADMIN USER GUIDE

Admin Functionalities:

- 1.Admin Login
- 2.Add User
- 3.Delete User
- 4.Add Hall
- 5.Delete Hall

- 6.Add Post
- 7.Delete Post
- 8.Display Result

ADMIN LOGIN

Admin will be having a unique username and password.

LOGIN

Username

Password

ADD USER

Admin can add a user by entering his details .

Add a User

Roll Number of Student

Eg: 1201CS13,1201CS12,....

Select Hostel



IITP e-mail adress of student

Eg: someone@iitp.ac.in

Password for Student

Eg: *****

Add Student

ADD HALL

Admin can add the hostel by clicking the button at the bottom.

Add Hostel

Name of Hall

Eg: Aryabhatta,Ashoka,....

Nick Name of Hall

Eg: arya,ashoka,chan

Database Name of Hall for Students

Eg: hall1,hall2,hall3,...

Database Name of Hall for Nominees

Eg: nom1,nom2,nom3,.....

Add Hostel

DELETE HALL

Admin can delete the hostel by clicking the button at the bottom.

Delete Hostel

Delete Hostel!

ADD POST

Admin can add the post(example:sports) by clicking the button at the bottom.

Add Post

Name of Post

Eg: Technical,Cultural,...

Database Name of Post

Eg: eco,main,cult,....

Add Post

DELETE POST

Admin can delete the post or department by clicking the button at the bottom.

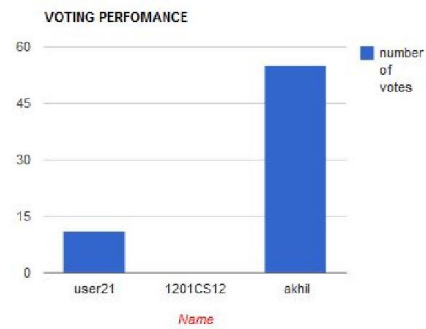
Delete Department

Department to Delete

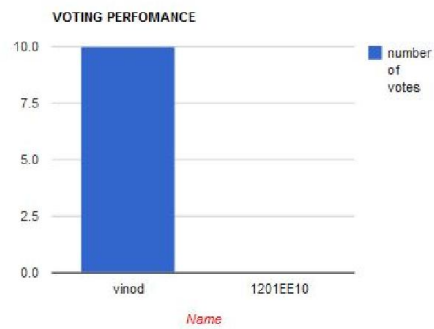
Delete Post!

DISPLAY GRAPH

VOTING PERFORMANCE for GS category





VOTING PERFORMANCE for tech category




ABOUT US

About us







Vinod Dosapati
dosapati.cs12@iitp.ac.in



Yashwanth Duwuru
duwuru.cs12@iitp.ac.in



Sourabh Bhagat
sourabh.cs12@iitp.ac.in



Rockie Vinayak
rockievinayak75@gmail.com