

# ORDER REPORT


Region



# of Orders  
1,945



# of Customers  
550



# of States  
45



# of Segments  
3

☒ Segment

- ☒ Consumer
- ☒ Corporate
- ☒ Home Office

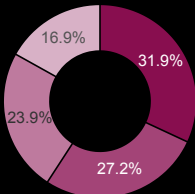
☒ Category

- ☒ Furniture
- ☒ Office Supplies
- ☒ Technology

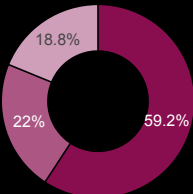
☐ Ship Mode (1)

- ☐ First Class
- ☐ Same Day
- ☒ Second Class
- ☐ Standard Class

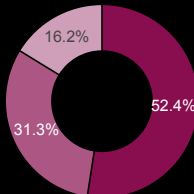
# of order by Region



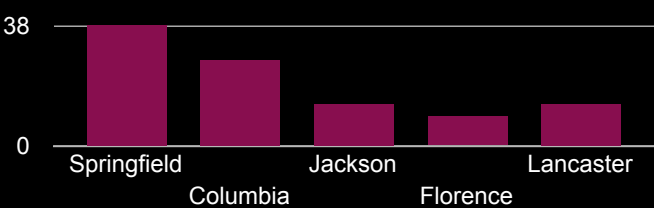
# of order by Category



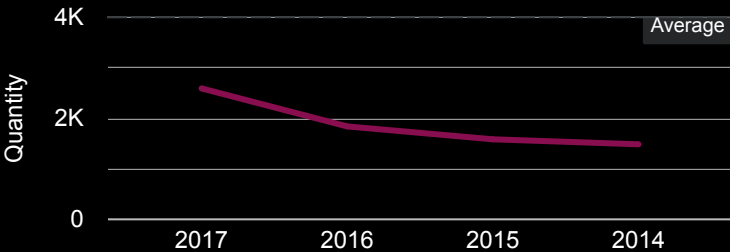
# of order by Segment



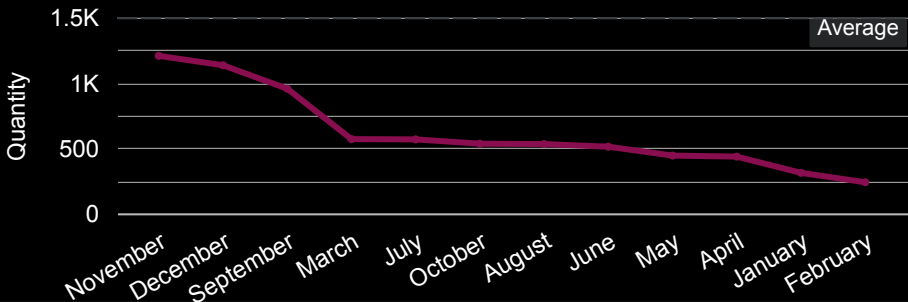
# of order by City



Orders Trends (Year)



Orders Trends (Months)



Order Date	Order ID	Quantity
Mar 17, 2017	CA-2017-140949	43
Apr 13, 2014	CA-2014-122336	39
Dec 3, 2017	CA-2017-118017	38
Mar 13, 2017	CA-2017-106859	34
Nov 10, 2016	CA-2016-158694	33
Nov 2, 2017	US-2017-163790	31
Mar 13, 2016	US-2016-114013	31
Sep 10, 2017	CA-2017-110905	30

1 - 100 / 964

State	Region	Quantity
California	West	1,475
New York	East	768
Texas	Central	718
Illinois	Central	396
Ohio	East	381
Washington	West	372
Pennsylvania	East	353
Florida	South	267

1 - 45 / 45

Customer ID	Quantity
JD-15895	102
KL-16645	57
LC-16870	56
DB-13405	54
MA-17560	54
RL-19615	52
TB-21400	48
SC-20770	47

1 - 100 / 550