

Total Sales

34M

Latest MOM Sales Change%
This month -10.8%

Total Boxes

2M

Total Costs

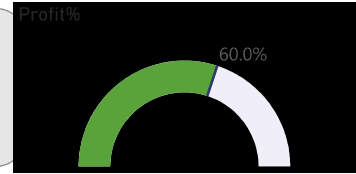
14M

Total Shipments

6K

Total Profit

21M



Measure Selector

Total Sales

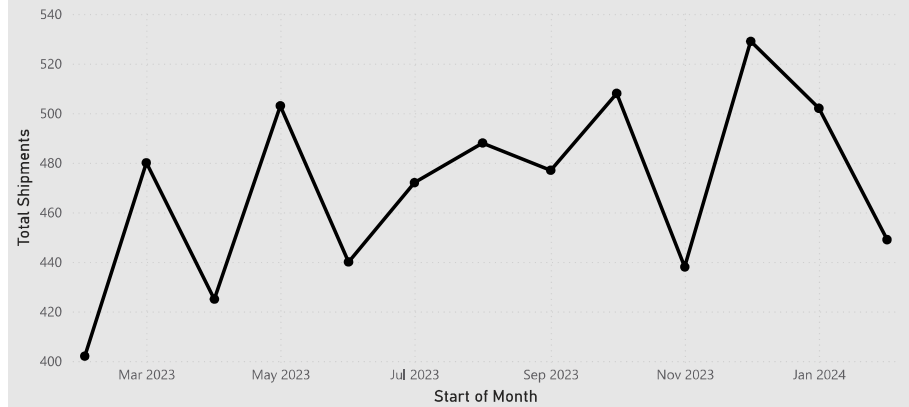
Total Boxes

Total Shipments

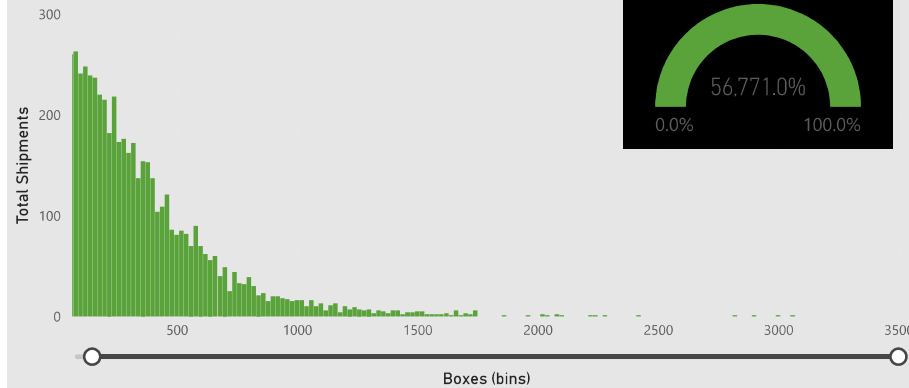
Total Costs

Total Profit

Total Shipments by Start of Month



Total Shipments by Boxes (bins)



Picture	Sales Person	Total Sales	Total Profit	LBS%	Profit%
	Andria Kimpton	1254488	717522	46,354.7%	57.2%
	Barr Faughny	1334268	792159	41,418.8%	59.4%
	Beverie Moffet	1345673	722645	51,365.3%	53.7%
	Brien Boise	1307102	814999	44,298.6%	62.4%
	Camilla Castle	1398227	853802	68,886.9%	61.1%
	Ches Bonnell	1219331	654065	26,424.1%	53.6%
	Curtice Advani	1386668	835607	57,786.4%	60.3%
	Dennison Crosswaite	1337234	782536	63,450.0%	58.5%
	Dotty Strutley	1423994	892576	68,250.0%	62.7%
	Gigi Bohling	1365107	858416	70,828.7%	62.9%
	Gunar Cockshoot	1382373	860284	66,501.4%	62.2%
	Husein Augar	1473073	926895	83,760.7%	62.9%
	Jan Morforth	1372491	788685	52,959.3%	57.5%
	Jehu Rudeforth	1388151	853163	41,420.9%	61.5%
	Kaine Padly	1380400	844962	50,629.6%	61.2%
	Karlen McCaffrey	1311800	752434	49,659.9%	57.4%
	Kelci Walkden	1517603	988320	65,273.7%	65.1%
	Madeleine Upcott	1303576	702768	54,685.9%	53.9%
	Mallorie Waber	1265632	738898	73,880.3%	58.4%
	Marney O'Brien	1325385	884148	77,957.6%	66.7%
	Oby Sorrel	1399739	803285	38,485.8%	57.4%
	Rafaelita Blaksland	1502559	958816	53,273.8%	63.8%
	Roddy Speechley	1329941	806881	45,213.0%	60.7%
	Van Tuxwell	1376532	889938	49,589.8%	64.7%
	Wilone O'Kieft	1341169	800266	79,363.6%	59.7%
Total		34042511	20524070	56,771.0%	60.3%

