

Coffee Shop Sales

\$6,98,812.33
Total Sales

149116
FootFall

4.69
Average Bill

1.44
Average Order

Day Name

Sunday
Monday
Tuesday
Wednesday
Thursday
Friday
Saturday

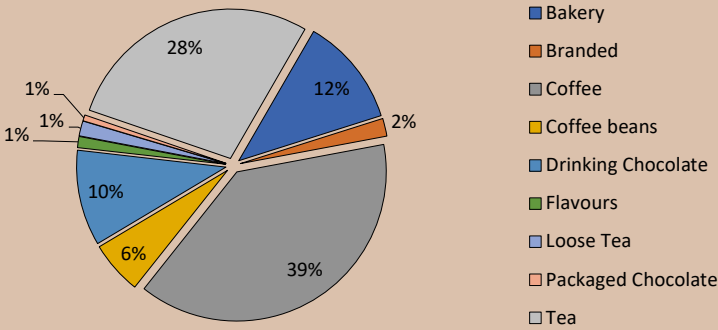
Month Name

January
February
March
April
May
June

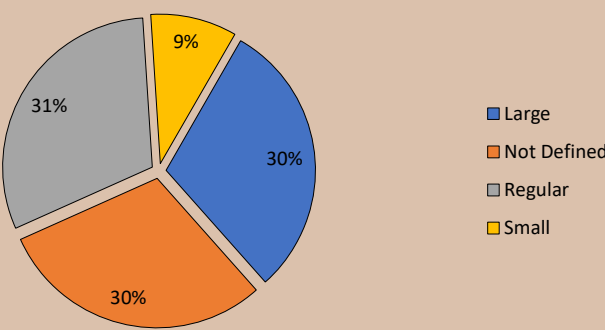
Quantity Orders based on Hours



Categories % Distribution Based on Sales



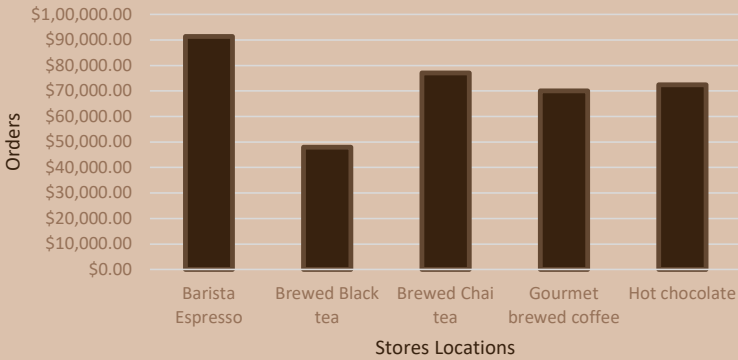
Order Size % Distribution



Footfall and Sales over various Store Locations



Top 5 Products Based on Sales



Orders on Weekdays

