


Retail Transaction Dashboard



Select date range

category

payment_method

Revenue
\$8.69B

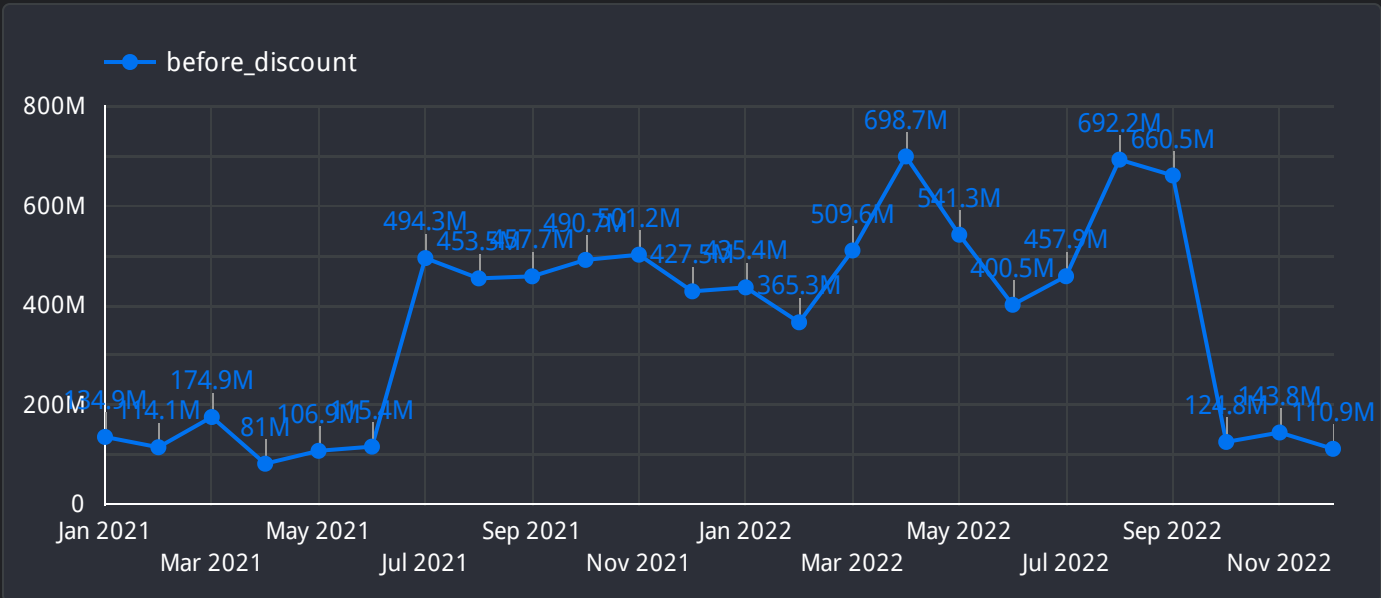
Customer
4.0K

Profit
\$2.03B

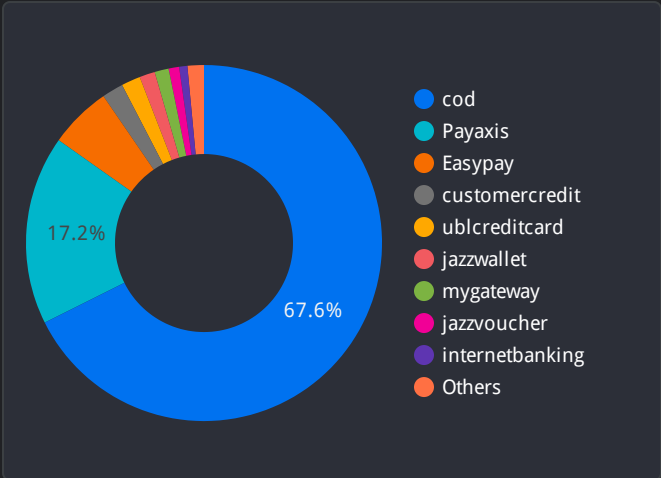
Discount
\$33.83M

Quantity
13.6K

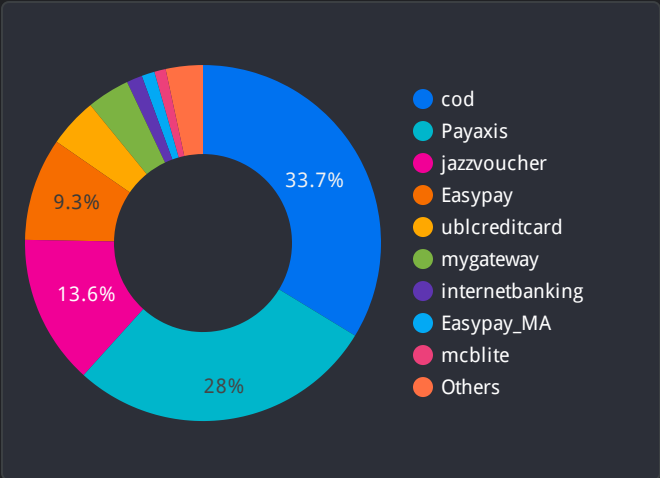
Sales Trend



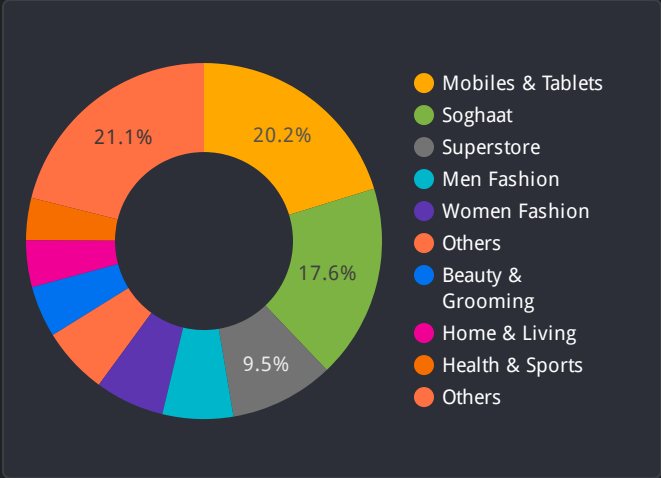
Transaction Per Payment



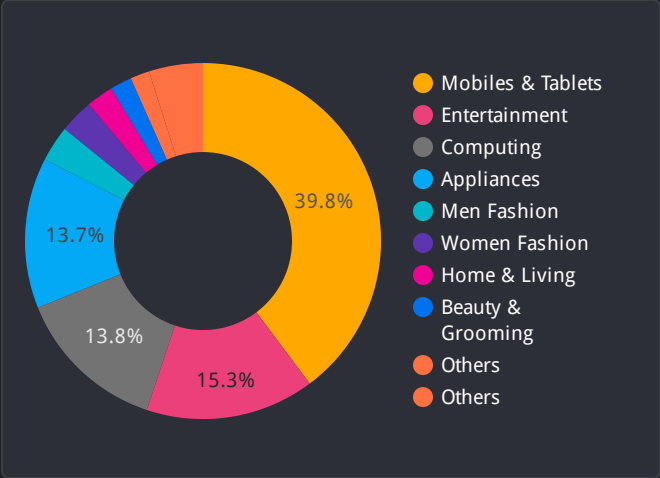
Value Per Payment



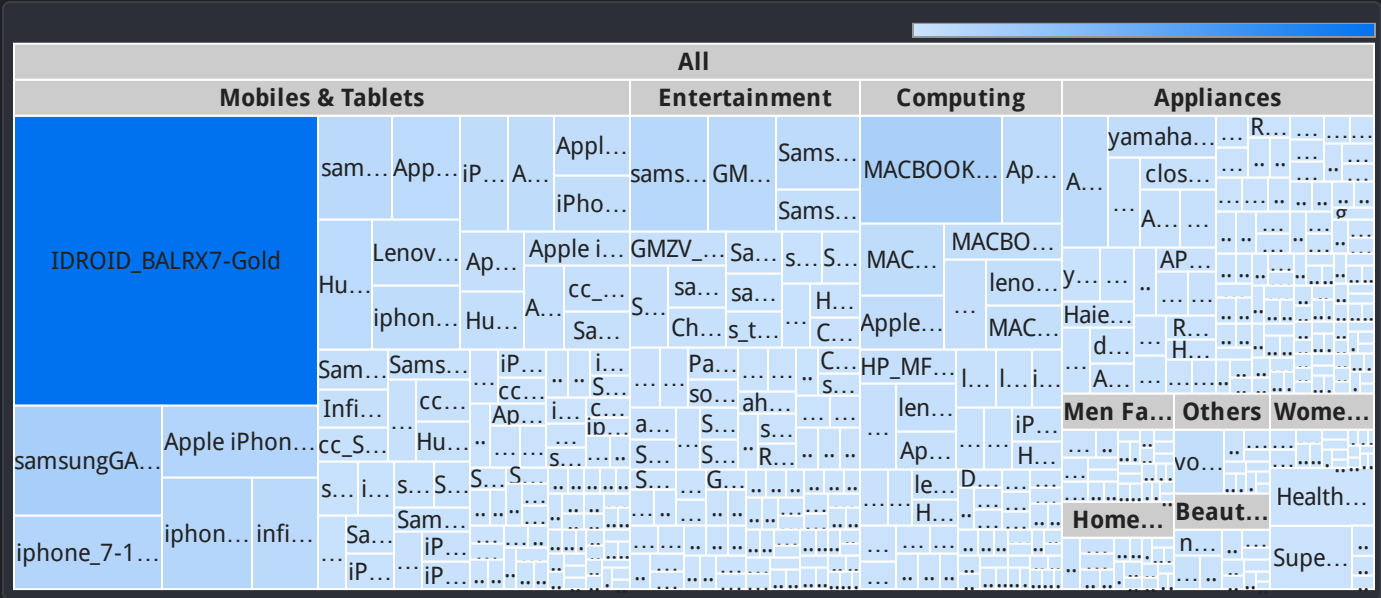
Transaction Per Category



Value Per Category



Discount Amount per Category and Product



Product Summary

	sku_name	Revenue	qty_ord...	discount_am...	Profit
1...	IDROID_BALR...	1,037,504,000	2,000	0	132,240,000
2...	samsungGALA...	188,106,238	41	440,800	21,687,360
3...	MACBOOK PR...	177,190,000	13	0	63,788,400
4...	iphone_7-128...	130,456,732	23	58,000	16,720,356
5...	Apple iPhone ...	129,997,720	26	0	24,619,608
1 - 100 / 3202					

Customer Summary

	customer_id	Revenue	qty_ord...	discount_am...	Profit
1...	C206125L	520,122,250	1,010	0	66,519,620
2...	C460487L	518,752,000	1,000	0	66,120,000
3...	C378684L	122,152,408	33	0	31,572,474
4...	C492850L	114,752,710	47	440,800	29,353,162
5...	C374672L	109,412,998	71	0	26,888,858
1 - 100 / 3998					