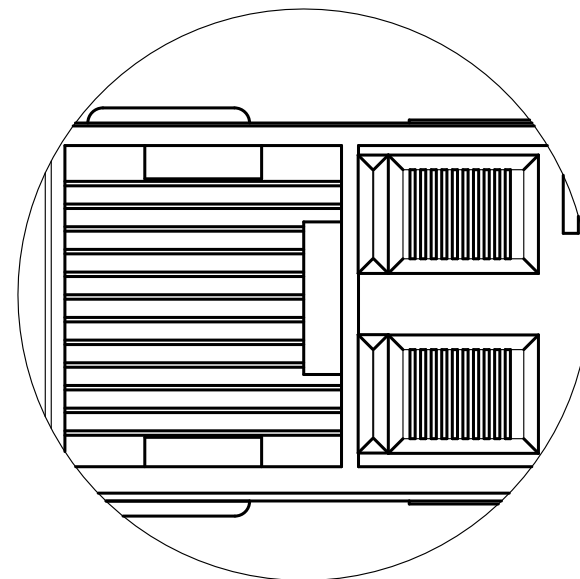
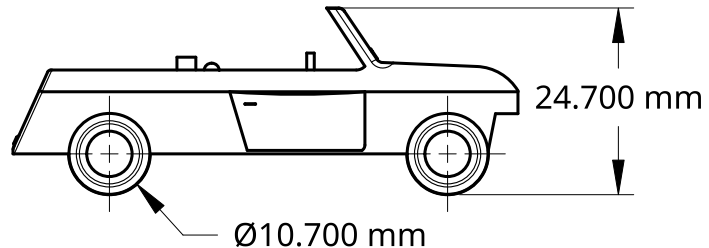


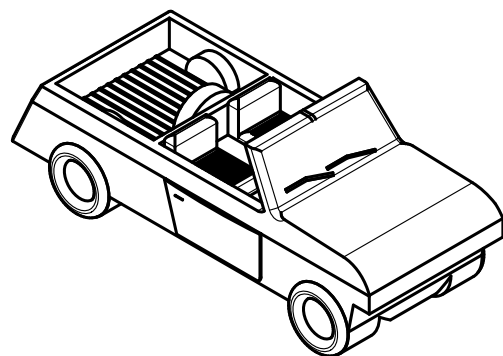
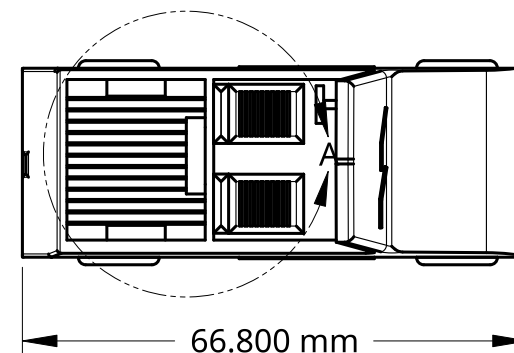
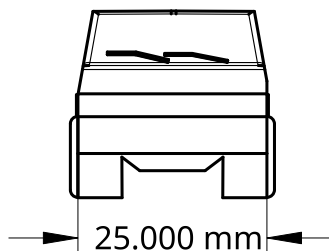
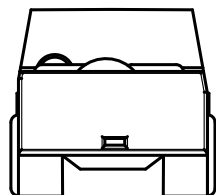
2

1

All my measurements match 1:1  
All Views  
Scale 1:1 except Detail A



DETAIL A  
SCALE 2:1



UNLESS OTHERWISE SPECIFIED,  
DIMENSIONS ARE IN INCHES

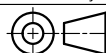
.XX = ±.0-  
.XXX = ±.00-  
.XXXX = ±.000-  
ANGULAR = ± °  
FRACTIONAL = ±

SURFACE FINISH ✓

DO NOT SCALE DRAWING

BREAK ALL SHARP EDGES AND  
REMOVE BURRS

THIRD ANGLE PROJECTION



	NAME	DATE
DRAWN	INES MATITIA	02/21/2025
CHECKED		
APPROVED		
MATERIAL	FINISH	

TITLE		
BLUE JEEP		
SIZE	DWG NO.	REV.
A		
SCALE	1:1	WEIGHT
		SHEET
		1 of 1

2

1