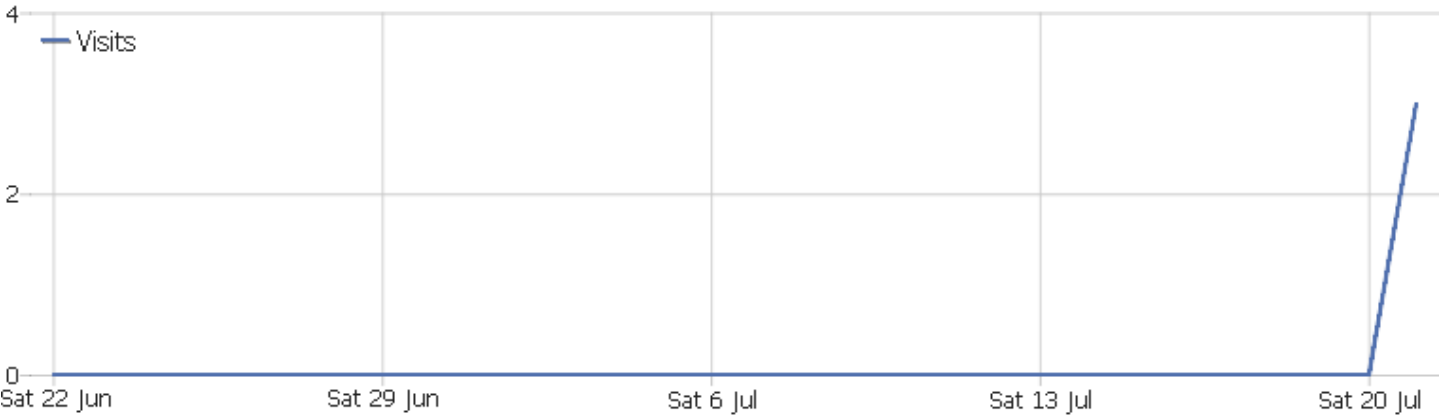


Website Newsroom

Date range: 22 Jun 13 - 21 Jul 13

Newsroom Report

Visits Summary



Name	Value
Visits	3
Actions	17
Maximum actions in one visit	12
Bounce Rate	33%
Actions per Visit	5.7
Avg. Visit Duration (in seconds)	00:00:53
Unique visitors	0

Page URLs

Page URL	Pageviews	Unique Pageviews	Bounce Rate	Avg. time on page	Exit rate	Avg. generation time
/browse	17	4	33%	00:00:39	75%	0.07s

Referrer Type

Referrer Type	Visits	Actions	Actions per Visit	Avg. Time on Website	Bounce Rate	Conversion Rate
Direct Entry	3	17	5.67	00:00:53	33.33%	0%

All Referrers

There is no data for this report.

Keywords

There is no data for this report.


Websites

There is no data for this report.

Search Engines

There is no data for this report.


Country

Country	Visits	Actions	Actions per Visit	Avg. Time on Website	Bounce Rate	Conversion Rate
 United Kingdom	3	17	5.67	00:00:53	33.33%	0%


Continent

Continent	Visits	Actions	Actions per Visit	Avg. Time on Website	Bounce Rate	Conversion Rate
Europe	3	17	5.67	00:00:53	33.33%	0%

Region

Region	Visits	Actions	Actions per Visit	Avg. Time on Website	Bounce Rate	Conversion Rate
 Leicester, United Kingdom	3	17	5.67	00:00:53	33.33%	0%

City

City	Visits	Actions	Actions per Visit	Avg. Time on Website	Bounce Rate	Conversion Rate
 Leicester, Leicester, United Kingdom	3	17	5.67	00:00:53	33.33%	0%


Length of Visits

Visit duration	Visits
0-10s	1
11-30s	1
31-60s	0
1-2 min	0
2-4 min	1
4-7 min	0
7-10 min	0
10-15 min	0
15-30 min	0
30+ min	0

Pages per Visit

Pages per visit	Visits
1 page	1
2 pages	0
3 pages	0
4 pages	1
5 pages	0
6-7 pages	0
8-10 pages	0
11-14 pages	1
15-20 pages	0
21+ pages	0

Returning Visits





Name	Value
Returning Visits	1
Actions by Returning Visits	1
Bounce Rate for Returning Visits	100%
Avg. Actions per Returning Visit	1
Avg. Duration of a Returning Visit (in sec)	00:00:00
Unique returning visitors	0


Screen Resolution

Resolution	Visits	Actions	Actions per Visit	Avg. Time on Website	Bounce Rate	Conversion Rate
1920x1080	3	17	5.67	00:00:53	33.33%	0%



Visitor Browser

Browser	Visits	Actions	Actions per Visit	Avg. Time on Website	Bounce Rate	Conversion Rate
 Firefox	2	5	2.5	00:01:13	50%	0%
 Chrome	1	12	12	00:00:13	0%	0%

Operating System Family

Operating system family	Visits	Actions	Actions per Visit	Avg. Time on Website	Bounce Rate	Conversion Rate
 Windows	3	17	5.67	00:00:53	33.33%	0%

Mobile vs Desktop

Mobile vs Desktop	Visits	Actions	Actions per Visit	Avg. Time on Website	Bounce Rate	Conversion Rate
 Desktop	3	17	5.67	00:00:53	33.33%	0%
 Mobile	0	0	0	00:00:00	0%	0%