

Unemployment Insurance Initial Claims Weekly Dashboard - Washington State

Weekly initial claims - 2020

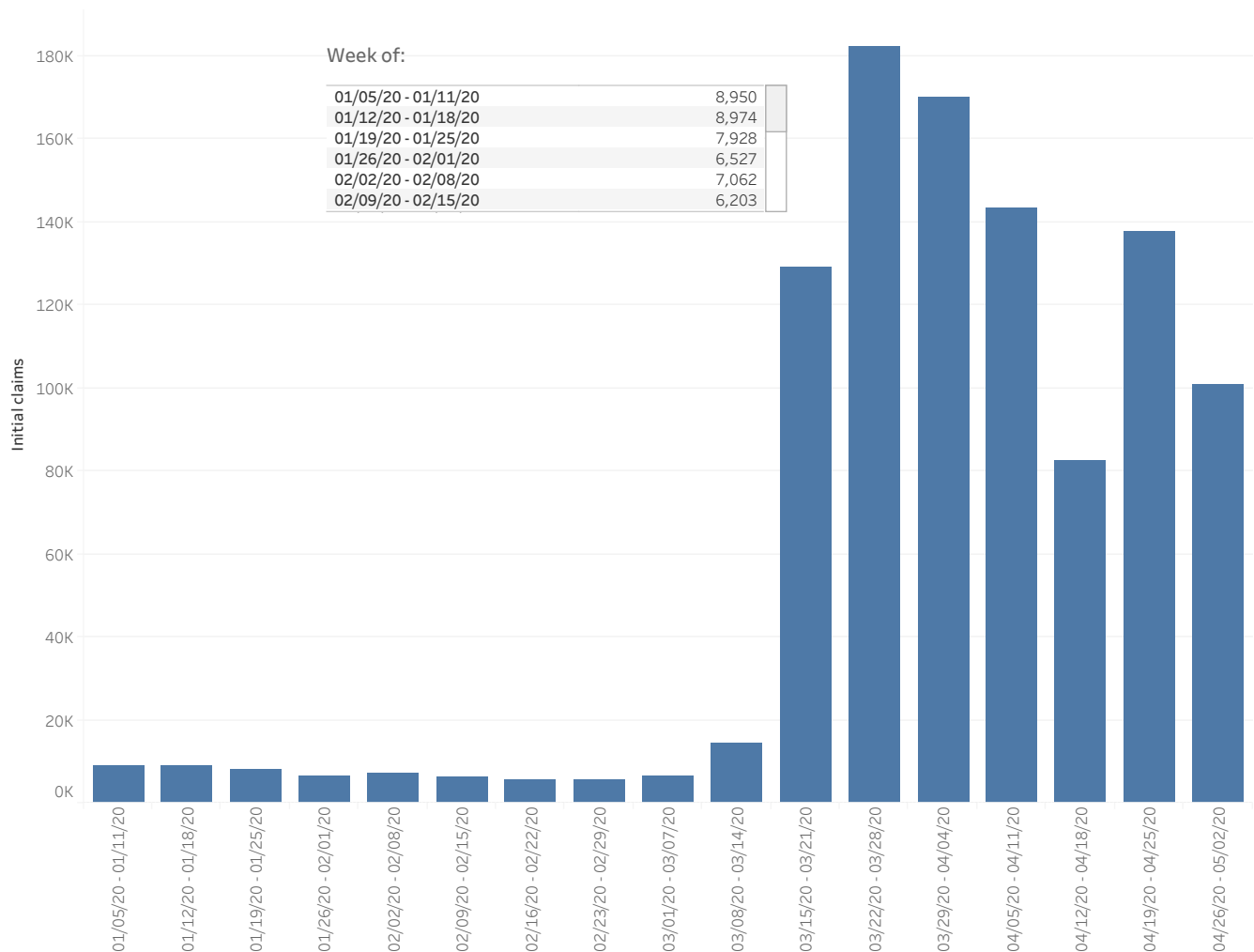
Initial claims by industry
supersector

Initial claims by county - 2020

County initial claims by industry
sector (3 digit NAICS)

Washington state initial claims by week - 2020

Select year:
2020



Unemployment Insurance Initial Claims Weekly Dashboard - Washington State

Weekly initial claims - 2020

Initial claims by industry
supersector

Initial claims by county - 2020

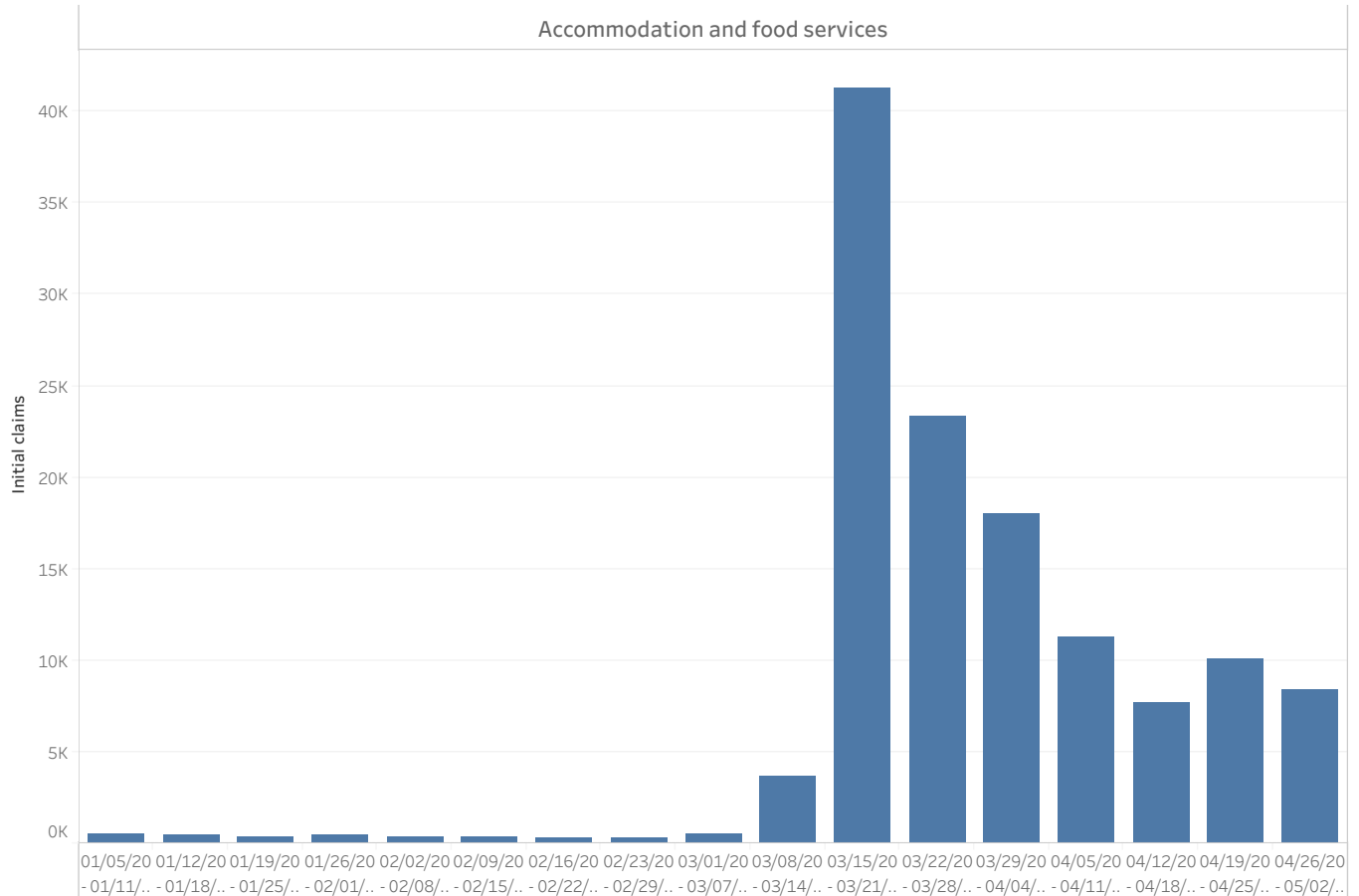
County initial claims by industry
sector (3 digit NAICS)

Select industry sector

Accommodation and food services

Select year

2020



DISCLAIMER: The data presented will not exactly match data that is presented officially in ETA (federal) reports. There are dozens of nuances, caveats, and assumptions that make tying business logic to a system of record. If we want to subdivide the data into demographic groups (county, industry, etc.), we have used queries that come very close to the ETA number but not exact. All data is subject to future revisions.

Unemployment Insurance Initial Claims Weekly Dashboard - Washington State

Weekly initial claims - 2020

Initial claims by industry
supersector

Initial claims by county - 2020

County initial claims by industry
sector (3 digit NAICS)

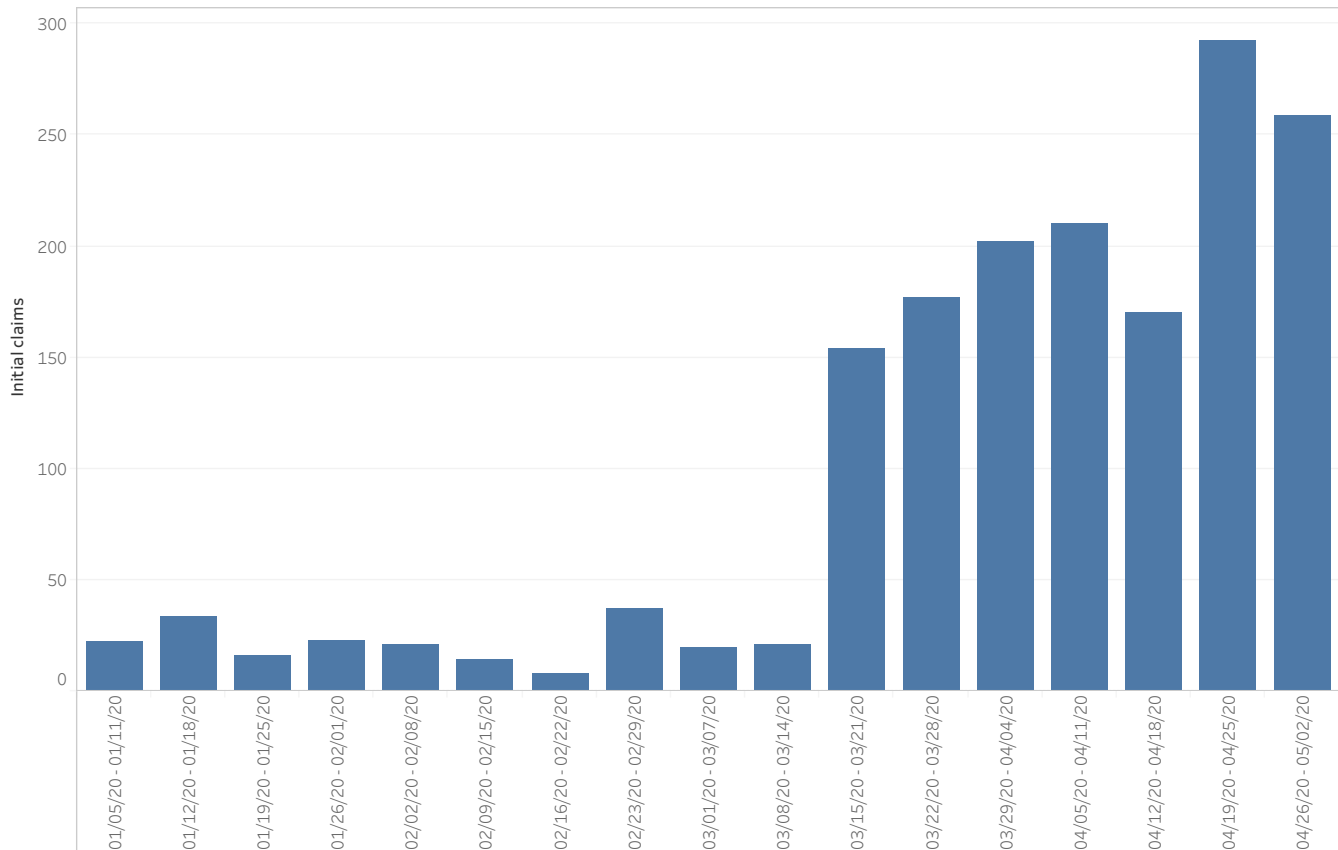
Select County:

ADAMS

Select Year:

2020

Initial claims applications for ADAMS county by week - 2020



DISCLAIMER: The data presented will not exactly match data that is presented officially in ETA (federal) reports. There are dozens of nuances, caveats, and assumptions that make tying business logic to a system of record. If we want to subdivide the data into demographic groups (county, industry, etc.), we have used queries that come very close to the ETA number but not exact. All data is subject to future revisions.

Unemployment Insurance Initial Claims Weekly Dashboard - Washington State

Weekly initial claims - 2020

Initial claims by industry
supersector

Initial claims by county - 2020

County initial claims by industry
sector (3 digit NAICS)

Select county:

All

Select week:

Week 17

Select industry sector:

All

NAICS 3-digit	Industry	ADAMS	ASOTIN	BENTON	CHELAN	CLALLAM	CLARK
111	Crop production	*	*	31	64	3	*
112	Animal production	*	0	0	0	0	*
113	Forestry and logging	0	0	*	*	*	*
114	Fishing, hunting and trapping	0	0	0	*	*	0
115	Agriculture and forestry support activities	*	0	*	*	*	*
211	Oil and gas extraction	0	0	0	0	0	0
212	Mining, except oil and gas	0	0	0	0	0	*
213	Support activities for mining	0	0	0	0	0	0
221	Utilities	0	0	*	*	*	*
236	Construction of buildings	0	0	42	10	13	72
237	Heavy and civil engineering construction	0	0	15	5	6	25
238	Specialty trade contractors	*	4	82	25	39	164
311	Food manufacturing	*	0	67	*	*	39
312	Beverage and tobacco product manufacturing	0	*	*	10	0	8
313	Textile mills	0	0	0	0	0	*
314	Textile product mills	0	0	0	*	0	0
315	Apparel manufacturing	0	0	0	0	0	0
316	Leather and allied product manufacturing	0	0	0	0	0	0
321	Wood product manufacturing	0	0	*	0	*	13
322	Paper manufacturing	0	0	*	*	*	7
323	Printing and related support activities	0	0	0	0	*	*
324	Petroleum and coal products manufacturing	0	0	0	0	0	*
325	Chemical manufacturing	0	0	*	0	0	6
326	Plastics and rubber products manufacturing	*	0	*	0	0	*
327	Nonmetallic mineral product manufacturing	*	0	*	*	*	13
331	Primary metal manufacturing	0	0	*	*	0	*
332	Fabricated metal product manufacturing	0	0	*	*	0	22
333	Machinery manufacturing	0	0	0	*	0	17
334	Computer and electronic product manufacturing	0	0	*	*	0	19

DISCLAIMER: The data presented will not exactly match data that is presented officially in ETA (federal) reports. There are dozens of nuances, caveats, and assumptions that make tying business logic to a system of record. If we want to subdivide the data into demographic groups (county, industry, etc.), we have used queries that come very close to the ETA number but not exact. All data is subject to future revisions. "*" = Not disclosed to preserve claimant privacy