

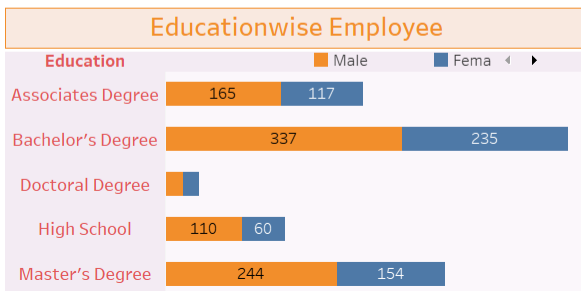
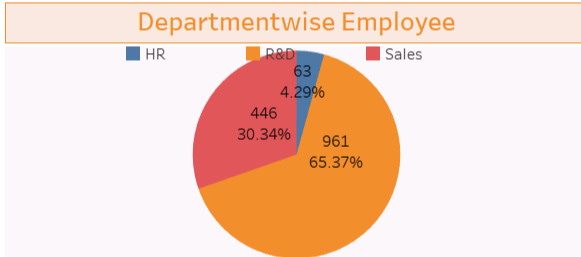
Employee Dashboard

Active Employee Dashboard

Attrition Employee Dashboard

## HR Analytics Dashboard

Employee Cou..	Active Emp	Attrition Emp
1,470	1,233	237

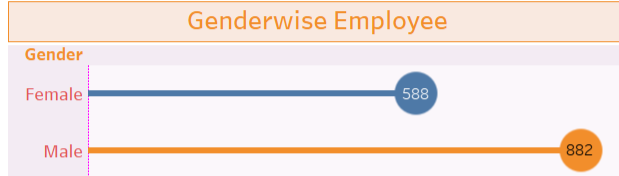


Department  
(All)

Job Role  
(All)

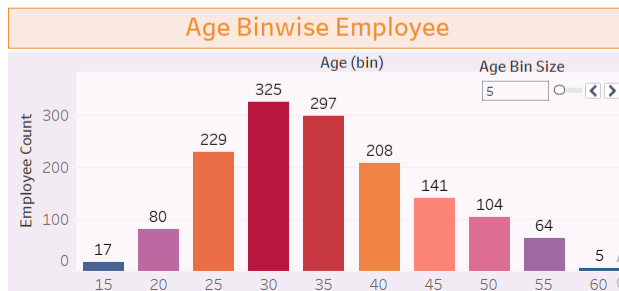
Education  
(All)

☒ (All)  
☒ Female  
☒ Male



Job Rolewise Employee

Job Role	1	2	3	4
Healthcare Representative	26	19	43	43
Human Resources	10	16	13	13
Laboratory Technician	56	48	75	80
Manager	21	21	27	33
Manufacturing Director	26	32	49	38
Research Director	15	16	27	22
Research Scientist	54	53	90	95
Sales Executive	69	54	91	112
Sales Representative	12	21	27	23



Employee Dashboard

Active Employee Dashboard

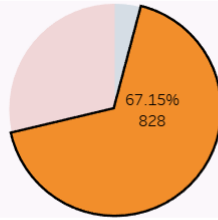
Attrition Employee Dashboard

## HR Analytics Dashboard

## Active Employee

Employee Cou..	Active Emp	Attrition Emp
1,470	1,233	237

## Departmentwise Active Employee



## Educationwise Active Employee

Education	
Associates Degree	96 63
Bachelor's Degree	188 135
Doctoral Degree	63 33
High School	63 33
Master's Degree	130 93

Department

(All)

Job Role

(All)

Education

(All)

☒ (All)☒ Female☒ Male

## Genderwise Active Employee

Gender

Female

336

Male

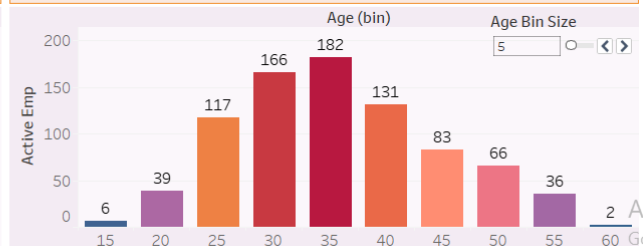
492

Attrition Emp: 237

## Job Rolewise Active Employee

Job Role	Job Satisfaction			
	1	2	3	4
Healthcare Representative	24	17	42	39
Laboratory Technician	36	40	54	67
Manager	14	5	15	17
Manufacturing Director	24	30	45	36
Research Director	15	15	26	22
Research Scientist	41	43	75	86

## Age Binwise Active Employee



Employee Dashboard

Active Employee Dashboard

Attrition Employee Dashboard

## HR Analytics Dashboard

### Attrition Employee

Department

(All)

Job Role

(All)

Education

(All)

☒ (All)

☒ Female

☒ Male

Employee Cou..	Active Emp	Attrition Emp
1,470	1,233	237

### Genderwise Attrition Employee

Gender

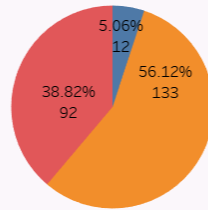
Female

87

Male

150

### Departmentwise Attrition Employee



### Job Rolewise Attrition Employee

Job Role	Job Satisfaction			
	1	2	3	4
Healthcare Representative	2	2	1	4
Human Resources	5	2	3	2
Laboratory Technician	20	8	21	13
Manager	1	2	1	1
Manufacturing Director	2	2	4	2
Research Director	0	1	1	0
Research Scientist	13	10	15	9
Sales Executive	16	9	18	14
Sales Representative	7	10	9	7

### Educationwise Attrition Employee

Education	
Associates Degree	25 19
Bachelor's Degree	61 38
Doctoral Degree	3
High School	20 11
Master's Degree	42 16

### Age Binwise Attrition Employee

