

## Sales Report

Selecione a data

01/09/2013

01/12/2014

118,73 Mi

Total de Vendas

1,13 Mi

Unidades Vendidas

9,21 Mi

Soma de Discounts

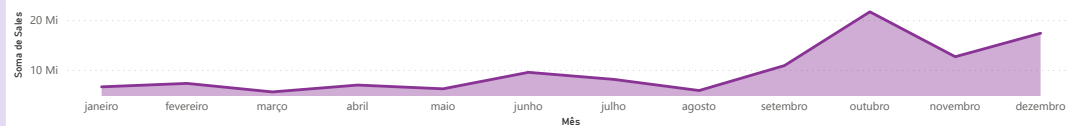
9,21 Mi

Soma de Discounts

101,83 Mi

Soma de COGS

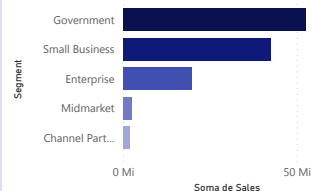
Soma de Sales por Mês



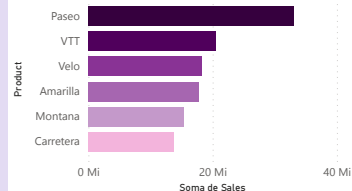
Sales x Segment

Bar Chart

Pie Chart



Sales x Product



Sales x Country

Treemap...

Maps Chart

