



Hello, Welcome to Your Live Coding CAT.

**WEB DEVELOPMENT SCHOLARSHIP 2022
VIVALDI MORNING CLASS
8 am - 11 am**

Instructions

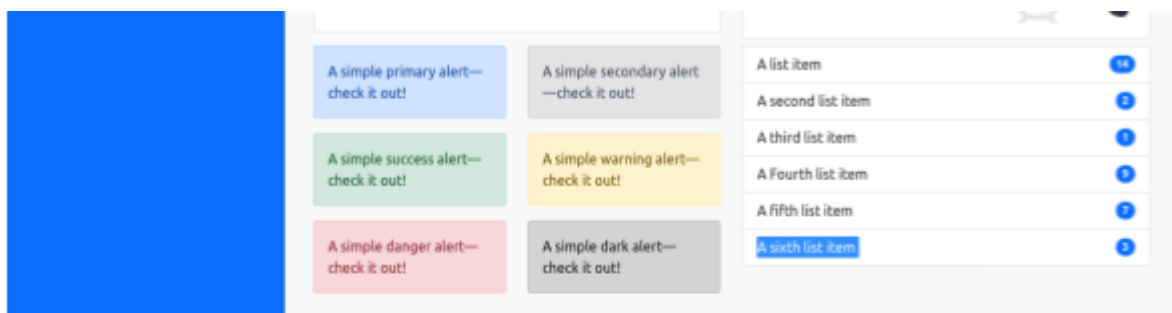
There are two sections in this CAT

Section A

1. Answer all the questions within the time limit set 3 hrs
2. Submit a screen-shot of the system display and the code section of the specific question to the LMS
3. Questions 1, 2, and 3 in section A require you to have the bootstrap Dashboard example tackled in class

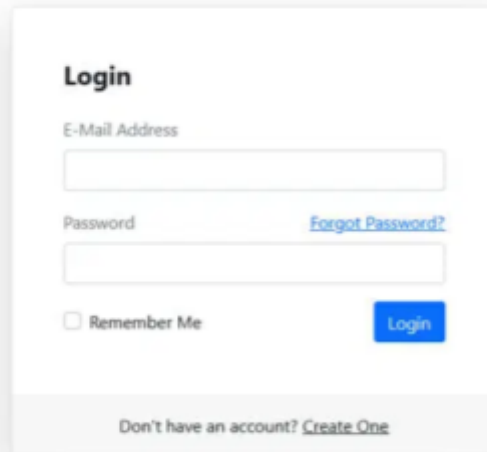
Answer All The Questions Below

1. On the Menu bar on the left of your dashboard, create a new link and make it a drop-down menu that can access two more items. (*hint~ Use Bootstrap Dropdown Menus*)
2. Make your Message Icon on the dashboard clickable to display a list of messages. (*hint~ You can use the Collapse or the Dropdown Menu*)
3. Create a Column on the dashboard to try and achieve the design below. (*hint Use Alert boxes and List Items*)



Section B

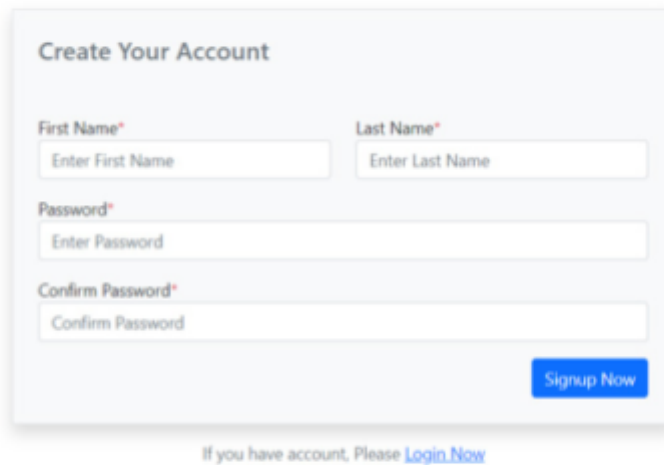
4. Using HTML, CSS, and Bootstrap Design a login page. Use Figure 1 as your guide for design. Link the login button to the Dashboard page



A login form with a white background and a light gray border. The title "Login" is in bold black text. Below it, the label "E-Mail Address" is followed by a text input field. The label "Password" is followed by a text input field and a blue link "Forgot Password?". Below the password field is a checkbox labeled "Remember Me" and a blue "Login" button. At the bottom, the text "Don't have an account? [Create One](#)" is displayed.

Figure 1

5. Using Bootstrap, HTML, and CSS, Create a Signup Form. Use figure 2 as a guide for your design. Link the Login Page to a Signup Page using the text [Create One](#) as shown above.



A "Create Your Account" form with a light gray background. The title "Create Your Account" is in bold black text. Below it, there are four input fields: "First Name*" (with placeholder "Enter First Name"), "Last Name*" (with placeholder "Enter Last Name"), "Password*" (with placeholder "Enter Password"), and "Confirm Password*" (with placeholder "Confirm Password"). A blue "Signup Now" button is at the bottom right. Below the form, the text "If you have account, Please [Login Now](#)" is displayed.

Figure 2