

No description, website, or topics provided.

🕒 10 commits

🌿 1 branch

📦 0 releases

👤 3 contributors

Branch: master ▾





New pull request



Create new file

Upload files

Find file

Clone or download ▾

 harinipradeep	Evaluation request form and Evaluation report form	Latest commit 975f97b 2 days ago
 omp	Evaluation request form and Evaluation report form	2 days ago
 .gitignore	First verion of report app	7 days ago
 README.md	added conda vir env setup	6 days ago

 README.md 

project-a

1. virtualenv --python=python3 ompvenv
2. cd ompvenv/
3. source bin/activate
4. pip install django
5. django-admin --version 2.1.4
6. cd ompsite/
7. python manage.py runserver
8. Access the report app at <http://127.0.0.1:8000/report/>

Environment Setup using Anaconda / Spyder

1. create a virtual environment from conda terminal conda create -n ompvenv python=3.7 anaconda
2. activate the virtual environment activate ompvenv
3. install django to the virtual environment conda install -c anaconda django
4. clone the git repository 'project a' to your local folder
5. navigate to that local folder in conda terminal and run the server python manage.py runserver
6. Access the report app at <http://127.0.0.1:8000/report/>