

# Care360 Styleguides Specification

# Color Palette

Blue



HEX #0051bf

Black




HEX #363c3f

Gray 3




HEX #62686b

Light Blue



HEX #e4f1fd

Gray 1



HEX #efefef

Gray 4




HEX #8e8e8e

Green



HEX #75aa0e

Gray 2



HEX #dbdbdb

Red



HEX #e43535

# Typography

Roboto is the only acceptable typeface for Android.

Roboto Light

Roboto Regular

**Roboto Medium**

**Roboto Bold**

**H1** Roboto Light 96

**H2** Roboto Light 60

**H3** Roboto Regular 48

**H4** Roboto Regular 34

**H5** Roboto Regular 24

**H6** Roboto Medium 20

Subtitle 1 Roboto Regular 16

Subtitle 2 Roboto Medium 14

Body 1 Roboto Regular 16


Body 2 Roboto Regular 14

Button Roboto Medium 14

# Components

## Top Status Bar:

- Top status bar bg color is #0051bf, Height 280px(4x)
- Hamburger: Vertical aligned in the middle, left margin: 45px  
Clicking on the hamburger, dropdown menu appears including profile pic and logout
- Bell Notification text should be Roboto 42 px Regular, #0051bf on 60x60px circle center aligned
- Spacing between the icons should be 70 px in width



# Components

## Breadcrumbs:

- All breadcrumbs text should be Roboto medium 60 px by default and center aligned in the middle
- Selected Active state text should be Roboto 60 px, #6f7f89
- Carat size should be 13 px width and 24 px height
- Padding between each carat should be 45 px both left and right
- Interaction: Clicking into the blue text # 0051bf, will go back to their respective pages.

## Bottom Navigation Bar:

- All bottom tab text should be Roboto medium 60 px by default and vertically and horizontally aligned in the middle
- Active state tab should be highlighted with top 12 px #0051bf border.
- Spacing between the icon and text should be 30 px
- Text should be Roboto Bold 60 px

[Home](#) > [Vitals and Notes](#) > [Vitals](#)



# Components

## For all the accordion boxes

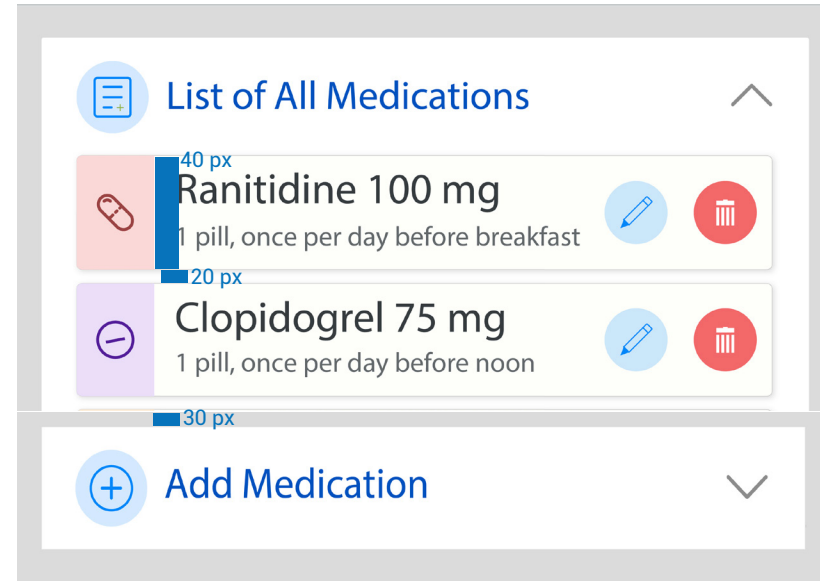
- All the Accordion title text should be 70 px Medium #0051bf and vertically aligned in the middle
- Spacing between the icon and the title should be 35 px
- Icon size should be 125 px 125 px and vertically aligned with the title text
- Left and right padding should be 60 px

## Accordion:

- All the dashboard and accordion should have **30 px padding** when its in **closed state** or one after another
- When **open state** it should have gap of **20 px** between each medicine boxes shown in the image
- Spacing between the icon and the text should be 40 px, vertically aligned in the middle
- All title text should be **75 px Medium #363c3f** and spacing between the icon and title should be 40 px
- Sub text should be 48 px Regular #62686b and spacing between the title text and sub text should be 30 px
- Padding between each right icons on the right should be 45 px and left 30 px left and right padding
- Any closed or open accordion title text should be 70 px Medium #0051bf
- All the carats should be on the right side aligned vertically in the middle with the title.

## All the accordion boxes

- All the boxes BG color should be #feffff and border 1 px # c9c9c9
- Box radius should be 10 px, drop shadow opacity 80%, x and y offset 3px, blur 5 px, color #d3d3d3



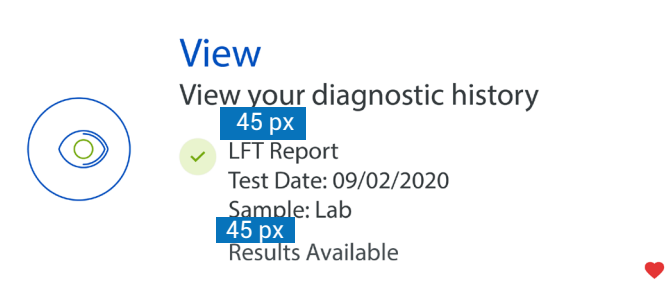
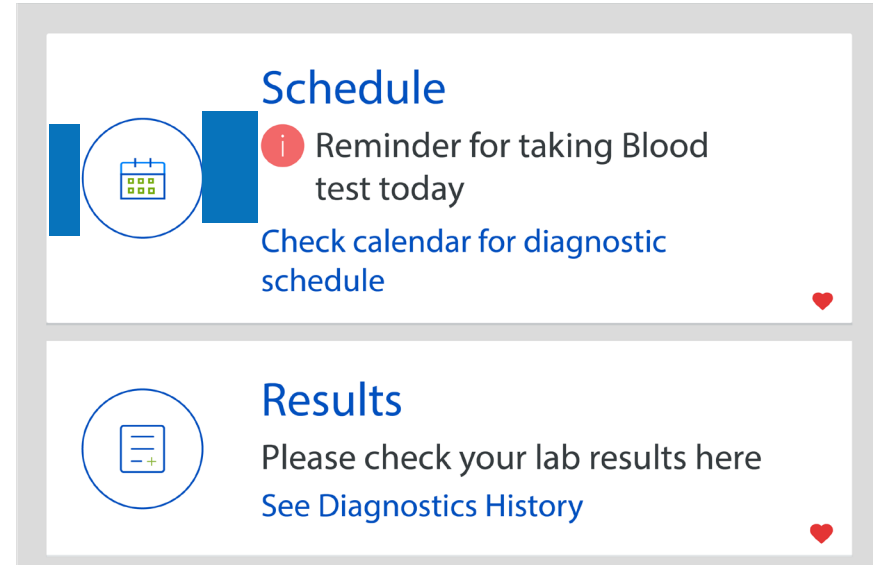
# Components

## Dashboards

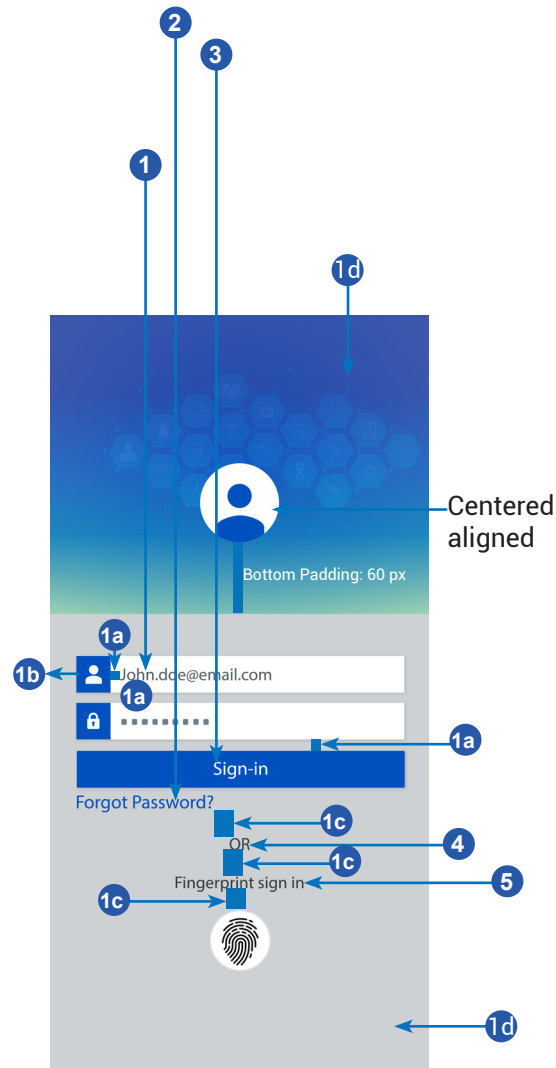
- All the dashboard background color should be #dddddd
- Dashboard boxes should have color #ffffff in background and 1 px border with color #dddddd and bottom border with 3 px height and color #6f7f89 with opacity 20%
- All the Icons should be 200x200px and vertically aligned in the middle
- Icons padding 55 px left width and 90 px right width for all the dashboard icons
- All the dashboard title text should be Roboto 96 px Medium #0051bf
- Sub text should be Roboto 60 px Medium, #363c3f
- Spacing between the smaller icons and text should be 20 px padding and vertically aligned in the middle with the text
- Spacing between the title text and all other texts should be 45 px
- All the links should be Roboto 55 px Medium #0051bf

## Smaller texts

- Text should be Roboto 48 px Regular, #363c3f with 57 px leading
- Favorite icons should be on the right bottom with padding right 30 px bottom 20 px with size 35 px width and 30 px height



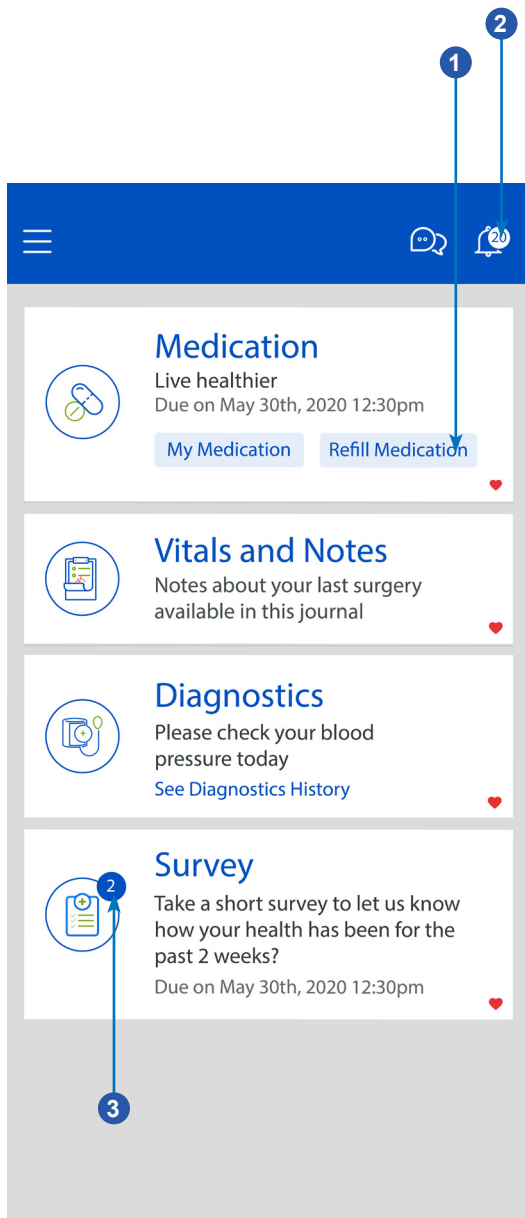
# Font Usage / Grid system & Measurement



## Health Care Login page Font Usage / Grid system & Measurement

1	<b>Input box Text</b> Roboto 65px, Medium, #535e63	1a	<b>Form Padding</b> 35 px Left Vertically aligned in the middle 35 px spacing between the input box, top and bottom button padding
2	<b>Forgot Password Text</b> Roboto 65 px medium, #0051bf	1b	<b>Icon Bg box size</b> Box Width: 130 px, Height: 140 px, Color: # 0051bf Radius: Top left & bottom 2 px, Top right and bottom 0 px
3	<b>Sign in button Text</b> Roboto 72 px Medium, #ffffff	1c	<b>OR &amp; Fingerprint Text Padding</b> 105 px Top & Bottom Fingerprint image Top Padding 85 px Vertically aligned in the middle
4	<b>Or Text</b> Roboto 65 px Regular, #363c3f Uppercase	1d	<b>Login Background color</b> Bg #cdd1d3  <b>Top image</b> Height: 1135 px
5	<b>Fingerprint sign in Text</b> Roboto 65 px Regular, #363c3f		



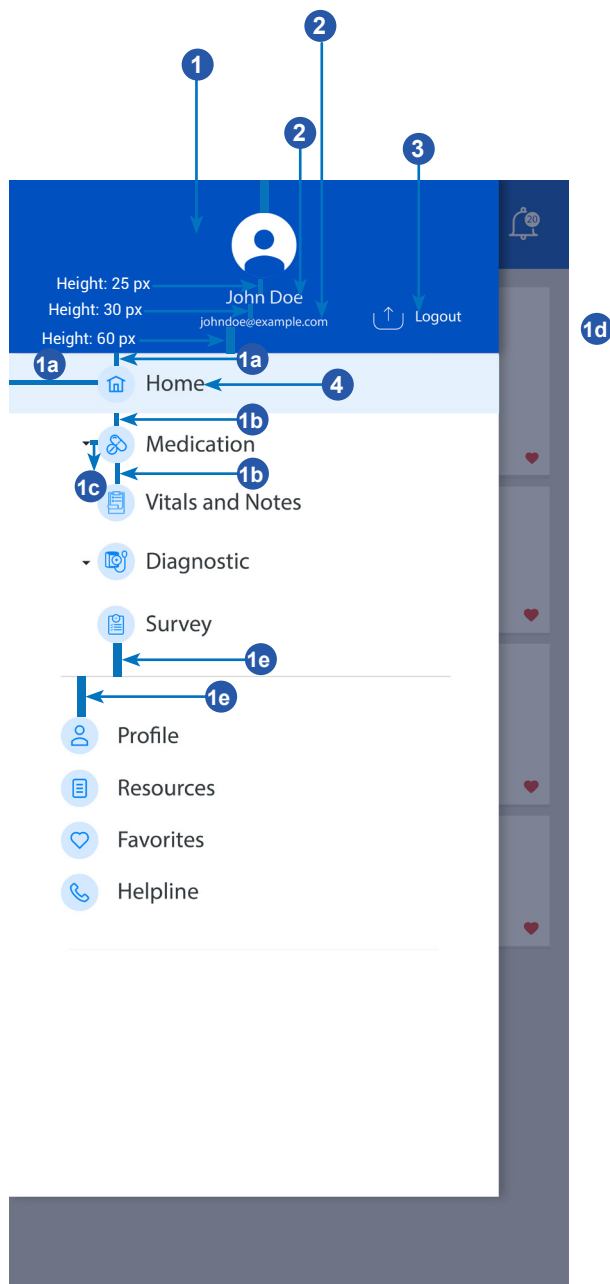


## Health Care Dashboard

### Font Usage / Grid system & Measurement

1	<b>Button Text</b> Roboto 55 px Medium, #0051bf BG color #e4f1fd with radius 10 px drop shadow opacity 80%, x and y offset 3px, blur 5 px, color #d3d3d3		
2	<b>Bell Notification Text</b> Roboto 42 px Regular, #0051bf		
3	<b>Notification Text</b> Roboto 50 px Regular, #ffffff on blue background #0051bf with center aligned		

# Font Usage & Grid system Measurement



## Health Care when clicking hamburger Font Usage / Grid system & Measurement

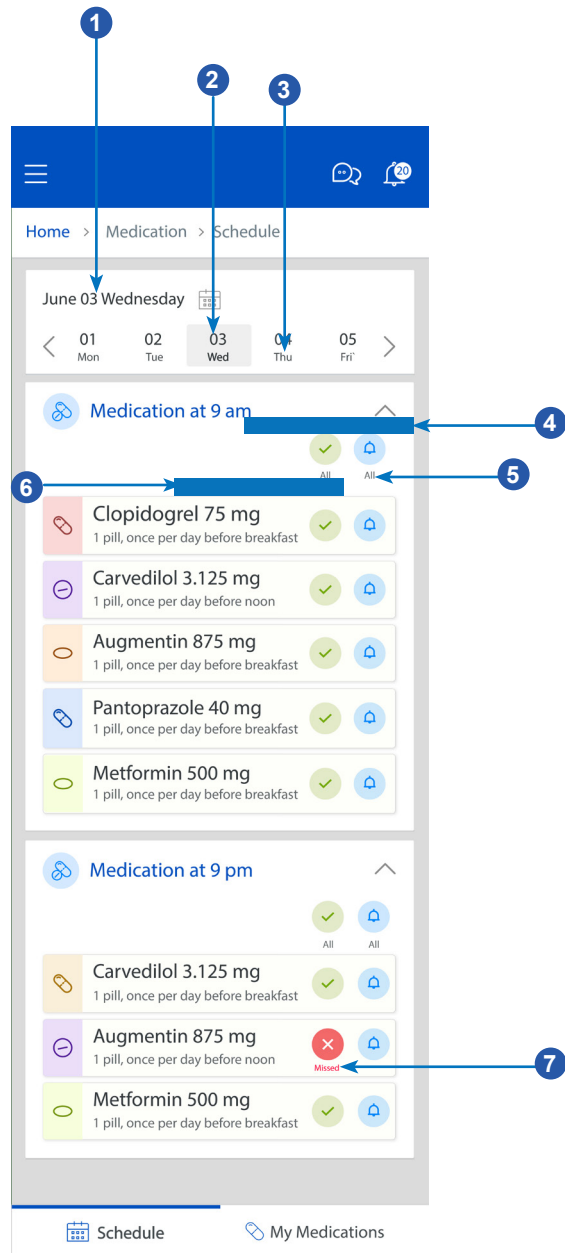
1	<b>Header color</b> Bg color #0051bf Height: 450 px	1a	<b>Navigation Image Padding</b> 30 px Top, Right, Bottom 230 px Left
2	<b>Name and email text</b> Roboto 50 px Regular, #ffffff Roboto 35 px Regular, #ffffff Both centered aligned	1b	<b>Image Padding with no BG color</b> 30 px Top, Right 50 px Bottom
3	<b>Logout text</b> Roboto 40 px Regular, #ffffff	1c	<b>Carat</b> Width: 20 px Height: 10 px Color: #24272d 20 px Right Padding, vertically aligned in the middle with the icon
4	<b>Dropdown menu text</b> Roboto 60 px Regular, #363c3f Vertically aligned in the middle By default active navigation menu will be selected Bg color: # e4f1fd	1d	<b>Logout Text Padding</b> 32 px Left, 90 px Right, 60 px Bottom Logout image size: Width:75 px, Height 56 px
		1e	<b>Image icon &amp; border Padding</b> 85 px Bottom Border color: # 8e8e8e 100 px Top padding from Icon to border

The mockup shows a mobile application interface for managing medications. It includes a blue header bar with a menu icon (1), a breadcrumb trail 'Home > Medication > My Medications', and a notification icon. The main content area is titled 'List of All Medications' (2) and contains a form to 'Add Medication'. The form fields include: a medication selection dropdown (3), dose selection, frequency selection, suggested times, start and end dates, shape and color selection, and a notes section. At the bottom, there are 'Cancel' (4) and 'Add Medication' (5) buttons. A bottom navigation bar shows 'Schedule' and 'My Medications' tabs.

## Health Care My Medication Form

### Font Usage / Grid system & Measurement

1	<b>Label Text &amp; spacing between each label</b> Roboto 50px, Medium, #363c3f spacing between the label text an the input box should be 35 px in height and each label text should be 80 px in height		
2	<b>Input type text field</b> Roboto 50 px Regular, #535e63, vertically aligned in the middle Left Padding 45 px and right padding 30 px		
3	<b>Input box</b> All input box should be 120 px in height (4x) with 2 px radius color: #ffffff border: 2 px solid #8c8c8c		
4	<b>Cancel Text</b> Roboto 72 px Medium, #0051bf		
5	<b>Add Medication button Text</b> Roboto 72 px Medium, #ffffff with BG color #0051bf and radius 4 px, centered aligned Button height:140 px		



## Health Care Schedule calendar and icon text

1	<b>Calendar Title Text</b> Roboto 65px, Medium, #535e63	6	<b>Icon text and the box</b> Spacing between the icon text and the box is 60 px in height
2	<b>Date Text</b> Roboto 60 px medium, #363c3f	7	<b>Missed Medicine Text</b> Roboto 30 px Regular, #ff0036 Spacing between the icon and text: 15 px height
3	<b>Day Text</b> Roboto 40px Regular, #464d51		
4	<b>Title text and icon spacing</b> Spacing between the title text and the icon is 55 px in height		
5	<b>All Text</b> Roboto 35 px Regular, #62686b Spacing between the icon and text: 25 px height		