

IQRA ECOMMERCE SALE DASHBOARD

Qtr 1

Qtr 2


Qtr 3

Qtr 4

State

All

Sum of Amount by State



Sum of Amount

438K

Sum of Quantity

6K

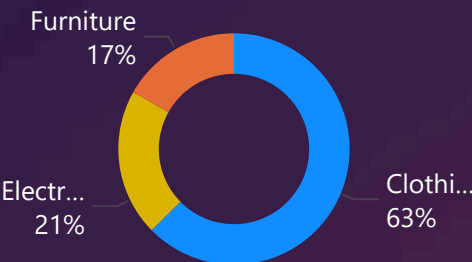
Sum of Profit

37K

Sum of AOV

121K

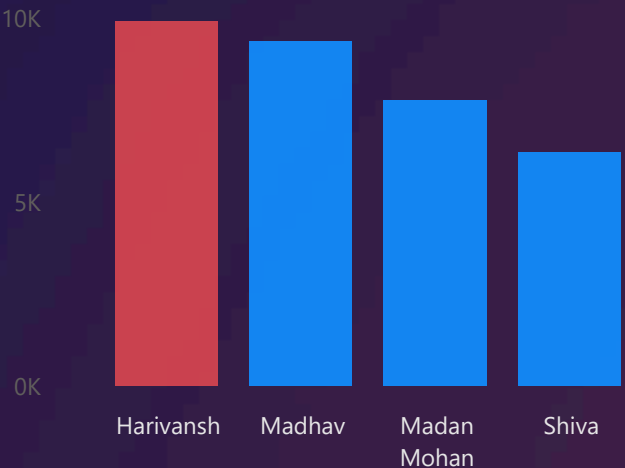
Sum of Quantity by Category



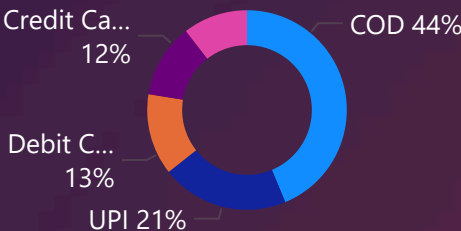
Profit by Month



Sum of Amount by CustomerName



Sum of Quantity by PaymentMode



Sum of Profit by Sub-Category

