



Overall



Vehicle Type



Revenue



Cancellation



Ratings

Date

01-07-2024

30-07-2024

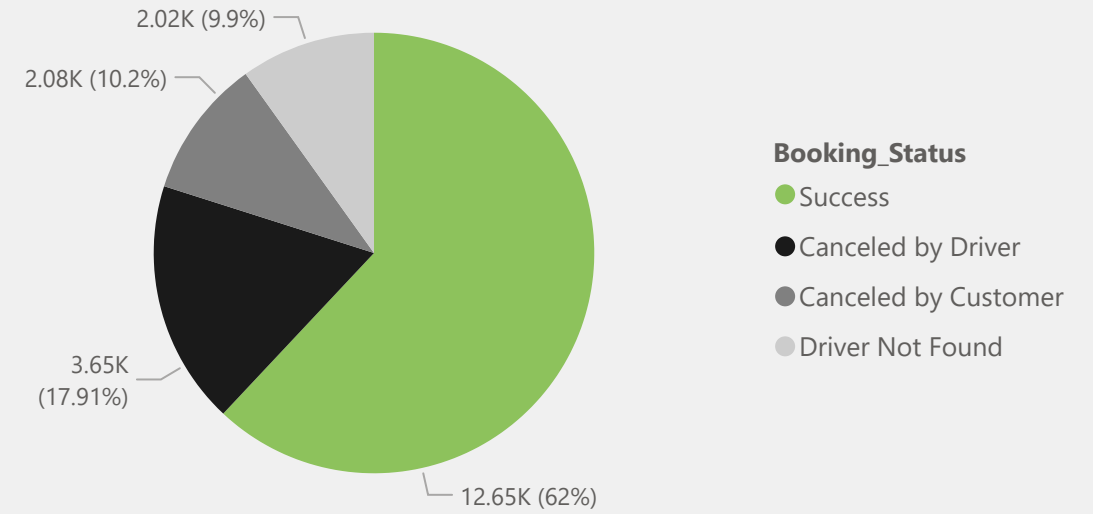
Total Bookings

20408

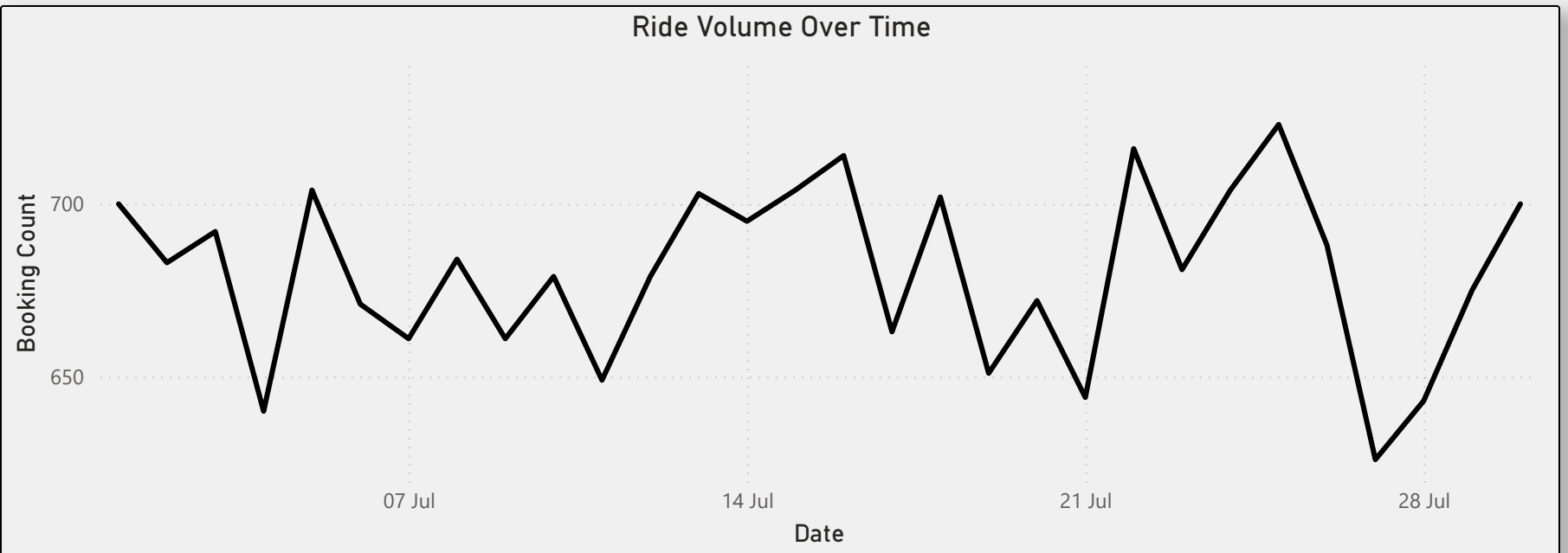
Booking Value

7M

Booking Status Breakdown



Ride Volume Over Time





Overall



Vehicle Type



Revenue



Cancellation



Ratings

01-07-2024



30-07-2024



Vehicle Type	Total Booking Value	Success Booking Value	Avg. Distance Travelled	Total Distance Travelled
 Prime Sedan	1.67M	1.06M	24.28	45K
 Prime SUV	1.58M	962K	25.07	45K
 Prime Plus	1.54M	935K	24.68	41K
 Mini	1.57M	974K	25.02	45K
 Auto	1.59M	993K	10.00	18K
 Bike	1.58M	985K	25.70	48K
 E-Bike	1.62M	995K	25.16	47K



Overall



Vehicle Type



Revenue

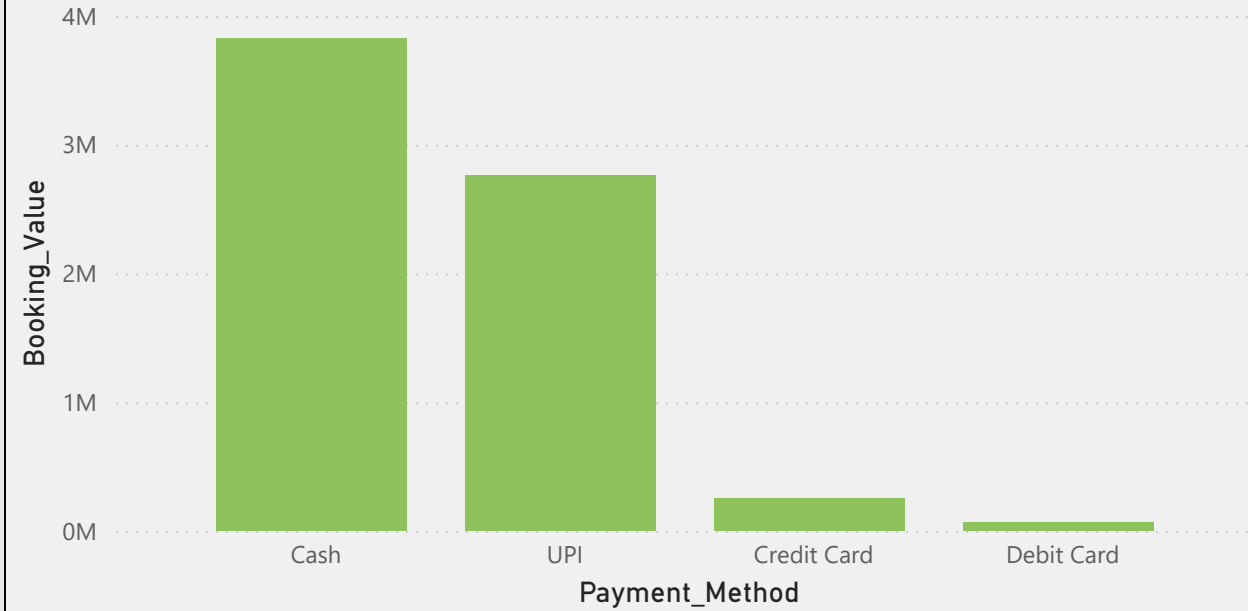


Cancellation



Ratings

Revenue by Payment Method



Date

01-07-2024



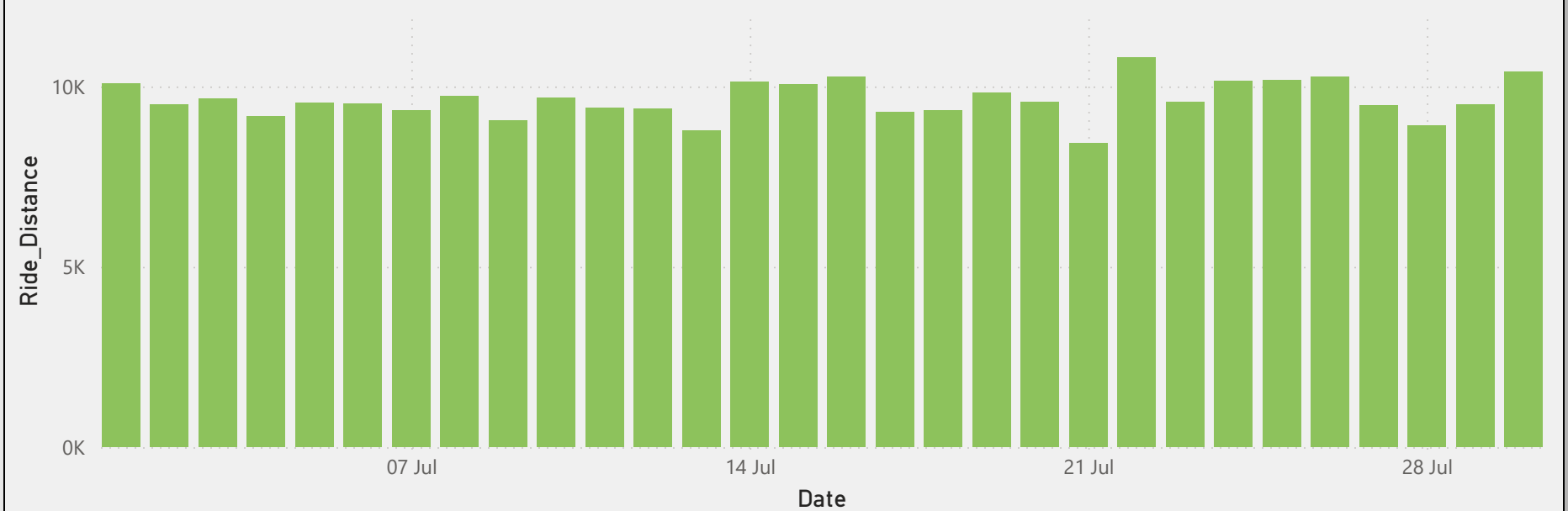
30-07-2024



Top 5 Customers

Customer_ID	Sum of Booking_Value
CID185837	3313
CID307511	3242
CID353074	3269
CID749265	3429
CID836942	3757
Total	17010

Revenue by Payment Method





Overall



Vehicle Type



Revenue



Cancellation



Ratings

Date

01-07-2024



30-07-2024



Total Bookings

20408

Successful Bookings

12652

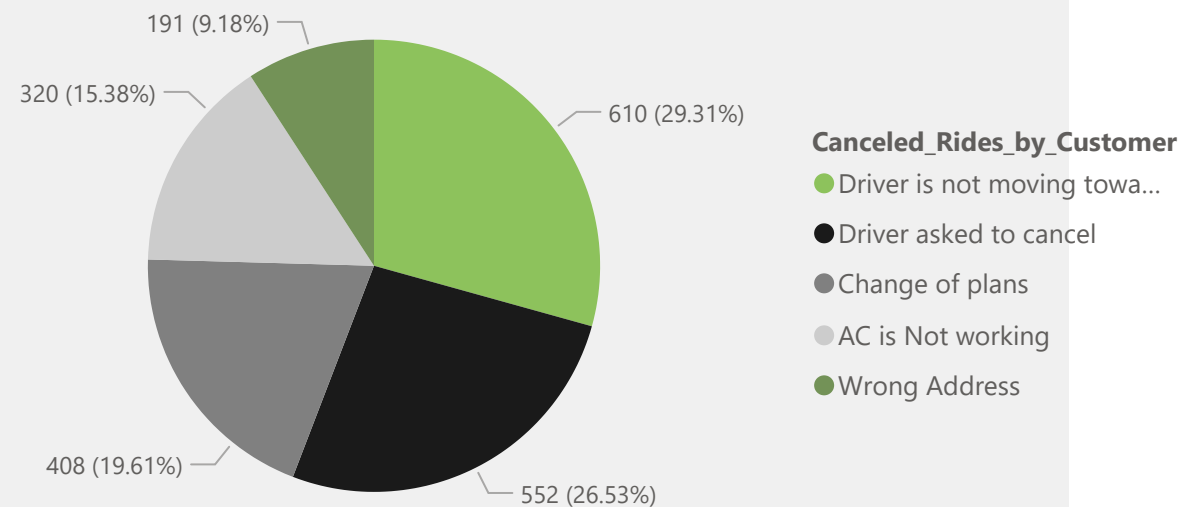
Cancelled Bookings

5735

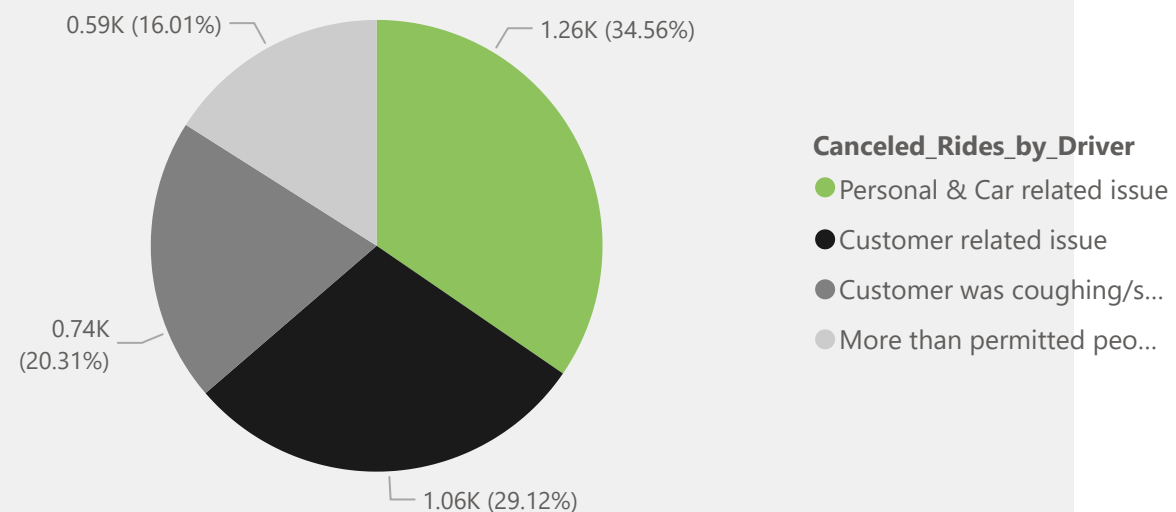
Cancellation Rate

5.57

Cancelled Rides by Customers



Cancelled Rides By Drivers





Overall



Vehicle Type



Revenue



Cancellation










Ratings

Driver Ratings

						
Prime Sedan	Prime SUV	Prime Plus	Mini	Auto	Bike	E-Bike
4.00	4.00	4.01	3.99	3.99	3.99	4.00

Customer Ratings

						
Prime Sedan	Prime SUV	Prime Plus	Mini	Auto	Bike	E-Bike
3.99	3.98	4.00	4.02	4.00	3.98	3.98