



WEB-BASED INTERFACE DESIGN

(CSF3133)

LAB REPORT 3

NAME : PUTERI IREENE HAZWANI BINTI MUHAMAD HAIZAR

NO. MATRIC : S75702

DATE : 5 NOVEMBER 2025

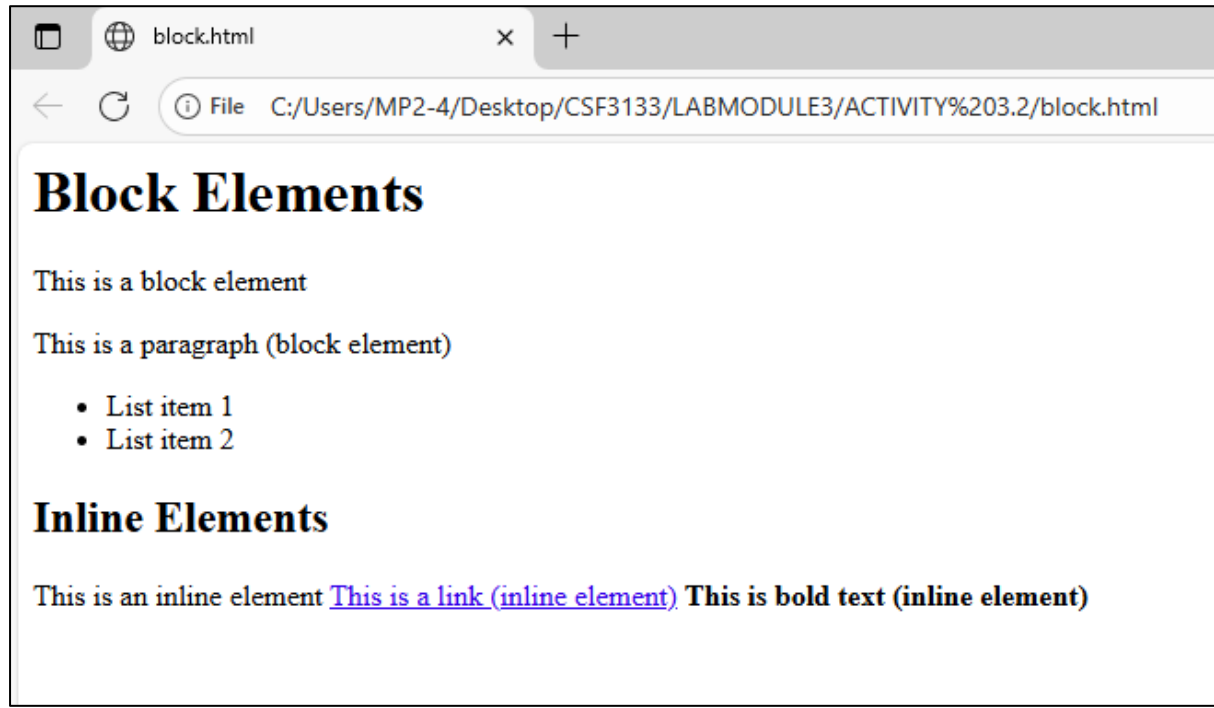
GROUP : K4

PROGRAMME : BACHELOR OF COMPUTER SCIENCE (SOFTWARE ENGINEERING)
WITH HONOURS

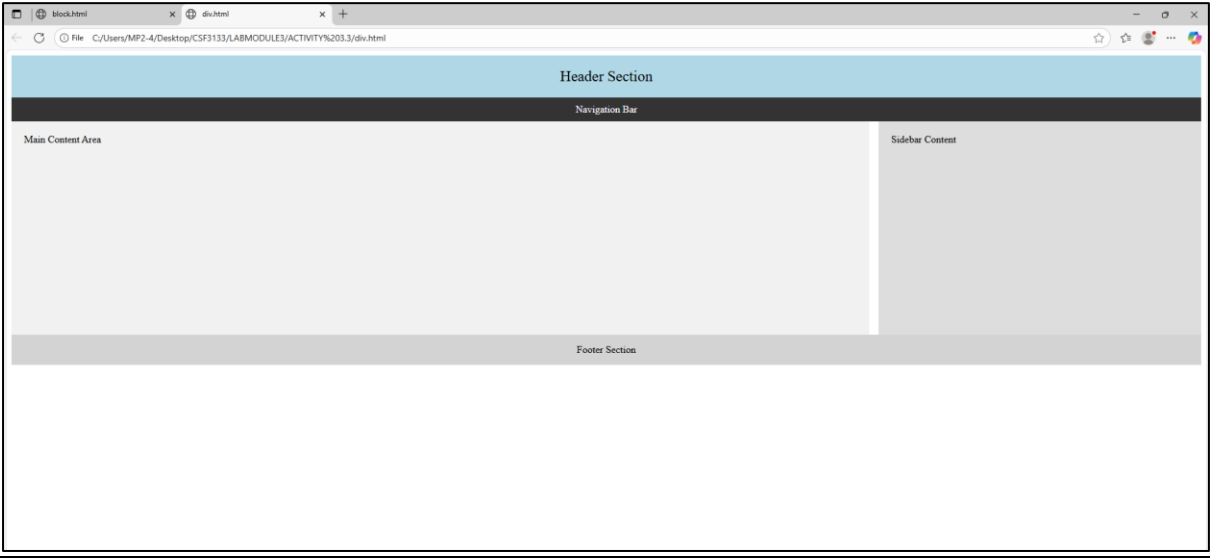
LECTURER'S NAME : ASSOC. PROF. TS. DR. WAN NURAL JAWAHIR

LAB MODERATOR'S NAME : MADAM WAN FATIN FATIHAH BINTI YAHYA

ACTIVITY 3.2



ACTIVITY 3.3



ACTIVITY 3.4



ACTIVITY 3.5

Nu Html Checker

This tool is an ongoing experiment in better HTML checking, and its behavior remains subject to change

Showing results for uploaded file intro5.html (checked with vnu 25.11.4)

Checker Input

Show ☐ source ☐ outline ☐ image report [Options...](#)

Check by file upload ▾ [Choose File](#) No file chosen

Uploaded files with .xhtml or .xht extensions are parsed using the XML parser.

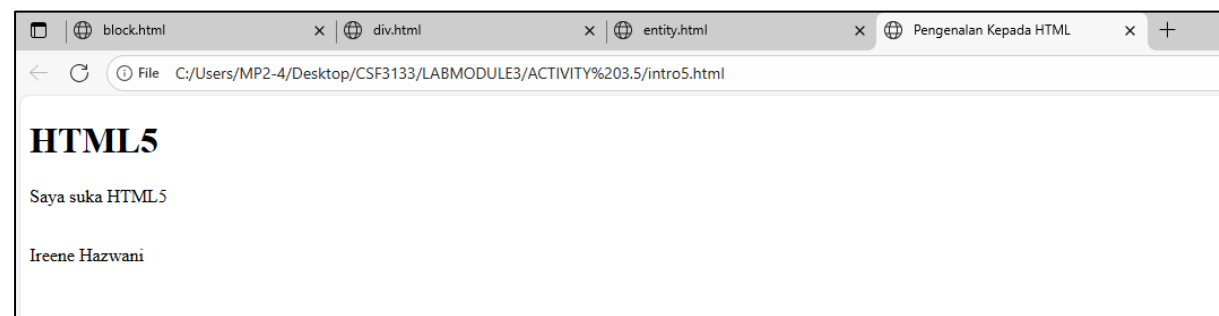
[Check](#)

Document checking completed. No errors or warnings to show.

Used the HTML parser.

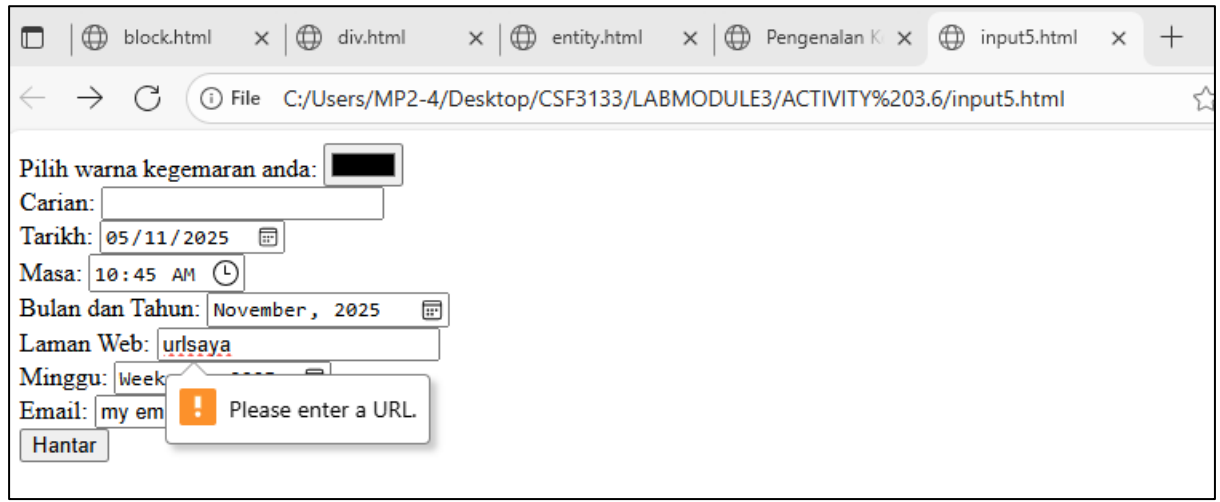
Total execution time 1 milliseconds.

[About this checker](#) • [Report an issue](#)



ACTIVITY 3.6

3.6.1



A screenshot of a web browser displaying a form titled "input5.html". The browser's address bar shows the file path: "C:/Users/MP2-4/Desktop/CSF3133/LABMODULE3/ACTIVITY%203.6/input5.html". The form contains several input fields: "Pilih warna kegemaran anda:" with a color picker, "Carian:" with a text box, "Tarikh:" with a date picker set to "05/11/2025", "Masa:" with a time picker set to "10:45 AM", "Bulan dan Tahun:" with a date picker set to "November, 2025", "Laman Web:" with a text box containing "urIsaya", "Minggu:" with a date picker set to "Week 45, 2025", and "Email:" with a text box containing "my em". A "Hantar" button is at the bottom. A red error message box is overlaid on the "Laman Web:" field, stating "Please enter a URL.".

Pilih warna kegemaran anda:

Carian:

Tarikh: 05/11/2025

Masa: 10:45 AM

Bulan dan Tahun: November, 2025

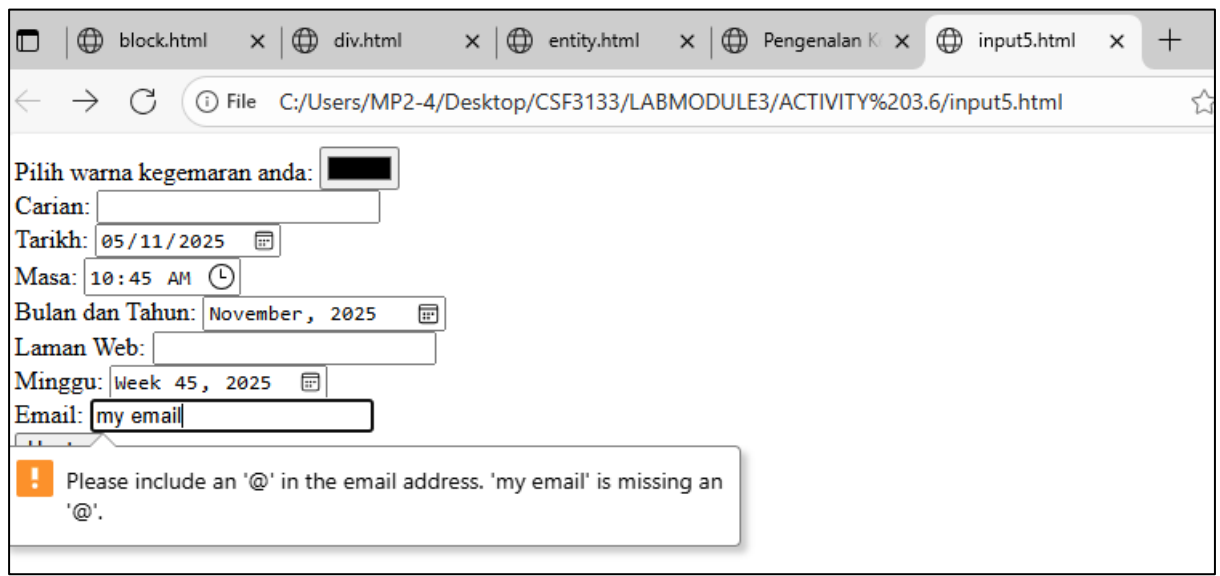
Laman Web: urIsaya

Minggu: Week 45, 2025

Email: my em

Hantar

Please enter a URL.



A screenshot of the same web browser and form as above. The "Email:" field now contains "my email". A red error message box is overlaid on the "Email:" field, stating "Please include an '@' in the email address. 'my email' is missing an '@'.".

Pilih warna kegemaran anda:

Carian:

Tarikh: 05/11/2025

Masa: 10:45 AM

Bulan dan Tahun: November, 2025

Laman Web:

Minggu: Week 45, 2025

Email: my email

Please include an '@' in the email address. 'my email' is missing an '@'.

3.6.2

block.htm x div.html x entity.htm x Pengenal x input5.htm x inattribut x +

File C:/Users/MP2-4/Desktop/CSF3133/LABMODULE3/ACTIVITY%203.6/inattribute5.html ☆

Nama Pelajar: Amen

Nama Bapa: Masukkan nama bapa pelaja

Simpan

! Please fill out this field.

block.htm x div.html x entity.htm x Pengenal x input5.htm x inattribut x +

File C:/Users/MP2-4/Desktop/CSF3133/LABMODULE3/ACTIVITY%203.6/inattribute5.html ☆

Nama Pelajar: A

Nama Bapa: Masukkan nama bapa pelaja

Simpan

! Please fill out this field.

3.6.3

inattribute5.html x output5.html x +

File C:/Users/MP2-4/Desktop/CSF3133/LABMODULE3/ACTIVITY%203.6/inattribute5.html ☆

0

+ 10

=

ACTIVITY 3.7 (LAB EXERCISE 3)

block.htmldiv.htmlentity.htmlintro5.htmlinput5.htmlinattribute5.htmloutput5.html**lab3.html**

FileEditView

```
<!DOCTYPE html>
<html>
<head>
  <title>lab3.html</title>
</head>
<body bgcolor="plum">

  <div>
    <h1><font color="white">Contact Us</font></h1>
    <p><font color="white">Your feedback matters!</font></p>
  </div>

  <hr>

  <!-- Contact Form-->
  <div>
    <h2><font color="purple">Contact Form</font></h2>
    <form>
      Full Name: <input type="text"><br><br>
      Age: <input type="number"><br><br>
      Date of Birth: <input type="date"><br><br>
      Email: <input type="email"><br><br>
      Contact Date: <input type="date"><br><br>
      Satisfaction Level (0-10): <input type="range" min="0" max="10"><br><br>
      <input type="submit" value="Submit">
    </form>
  </div>

  <hr>

  <!-- Inline Calculator -->
  <h2><font color="purple">Inline Calculator</font></h2>

  <input type="number" id="num1" oninput="hasil.value = Number(num1.value) + Number(num2.value)">
  <input type="number" id="num2" oninput="hasil.value = Number(num1.value) + Number(num2.value)">
  =
  <output id="hasil"></output>

  <hr>

  <!-- Footer-->
  <div>
    <p><font color="white">&copy; 2025 Ireene Hazwani Website</font></p>
  </div>

</body>
</html>
```

lab3.htmlLAB REPORT 3 CSF3133_S757024lab3.htmllab3.html

File C:/Users/MP2-4/Desktop/CSF3133/LABMODULE3/LAB%20EXERCISE%203/lab3.html

Contact Us

Your feedback matters!

Contact Form

Full Name:

Age:

Date of Birth:

Email:

Contact Date:

Satisfaction Level (0-10):

Inline Calculator

=

© 2025 Ireene Hazwani Website