



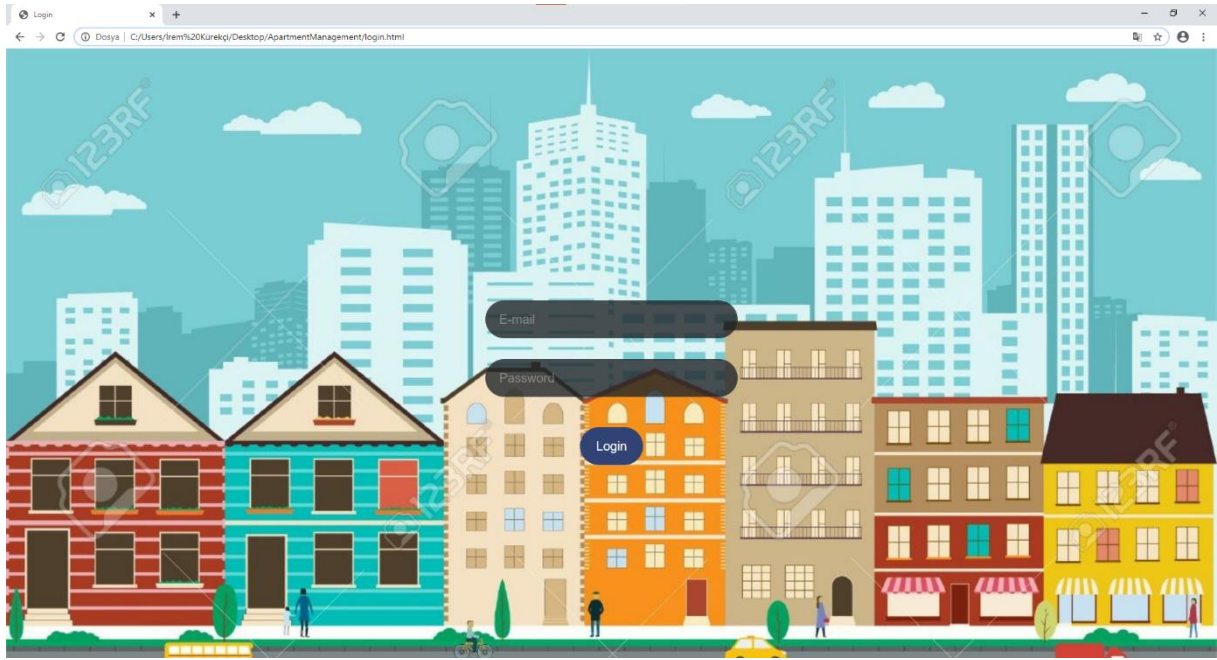
28 EKİM 2020

MYMANAGER

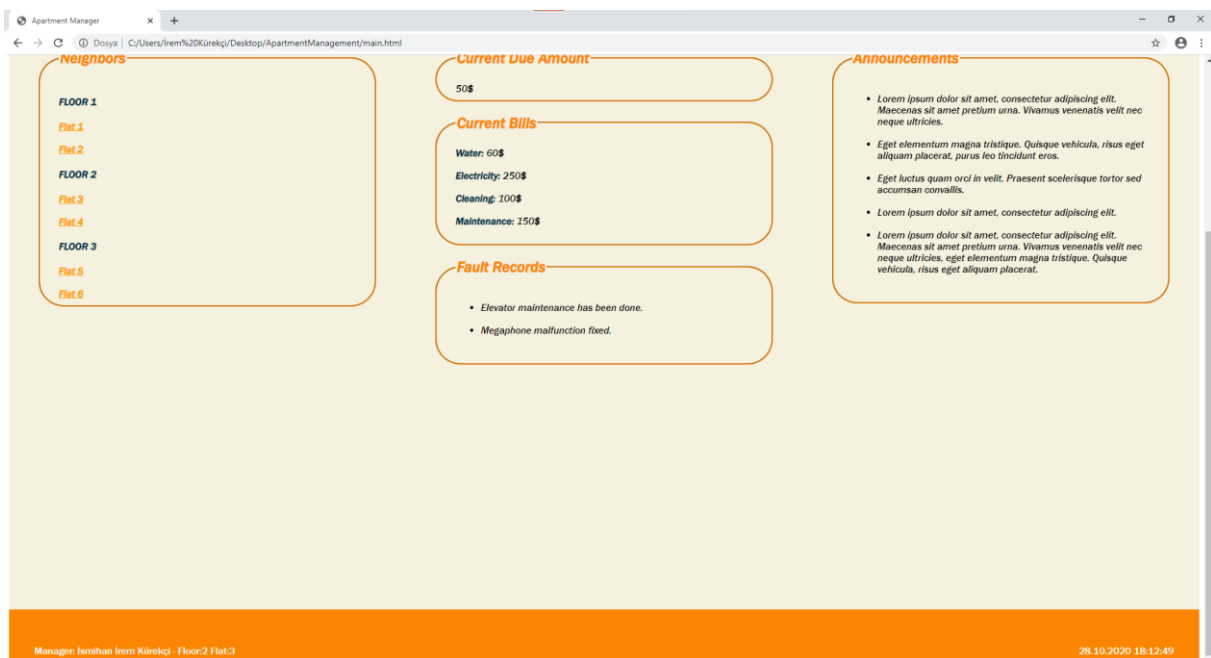
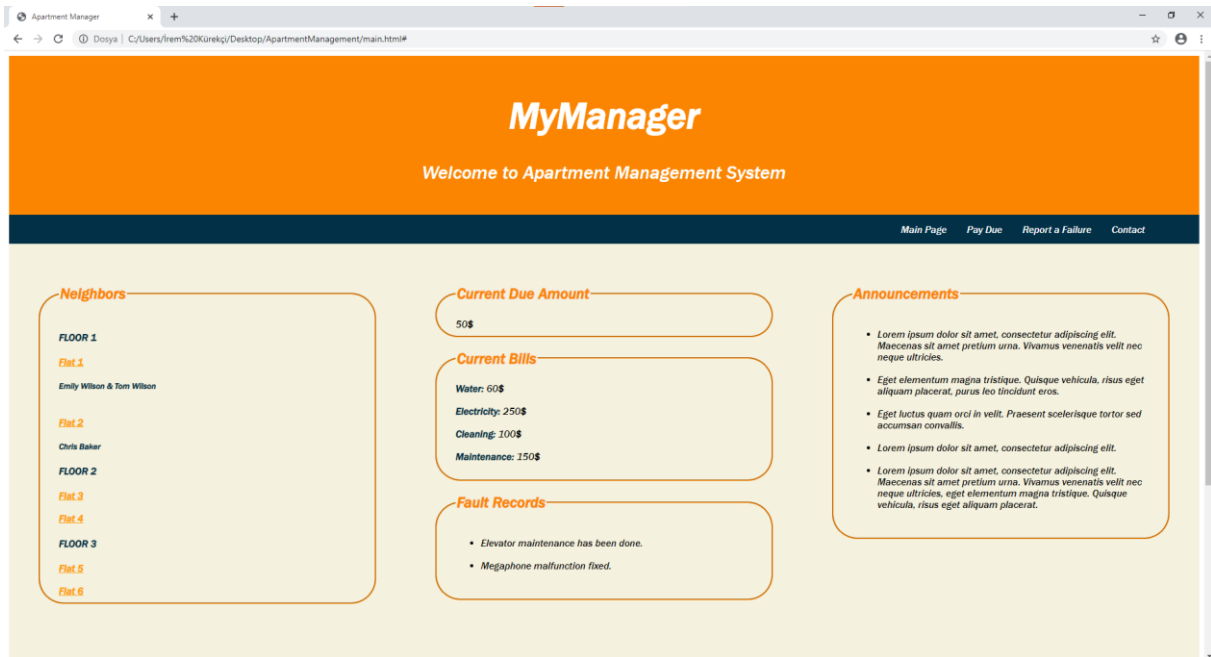
THE APARTMENT MANAGEMENT SYSTEM – USE CASES

İSMİHAN İREM KÜREKÇİ
20170808021





Use Case ID:	UC-1
Use Case Name:	MyManager Login
Oluşturan:	İsmihan İrem KÜREKÇİ
Created Date:	28.10.2020
Actor:	User
Definition:	This use case includes the user name and password of the actor registered in the system and the usage scenarios on the "The Apartment Management System Login" page.
Prerequisites:	1) The actor is viewing the "Management System Login" page.
Final Situation:	1) The system verifies the user name and password.
Main Scenario:	1) The actor enters the e-mail address registered in the system in the "User Name" section in accordance with the spelling criteria. 2) The actor enters her password, consisting of at least 8 digits, including 1 special character, 1 number and 1 letter, in the "Password" part. 3) The actor presses the login button. 4) The system checks the username and password. 5) System directs to UC-2.
Alternative Scenario:	Actor Entering Incorrect Information: 1) The actor entered the "Username" or "Password" fields incorrectly. 2) The system says "Username or Password is incorrect!" gives a warning message indicating that the "Username" or "Password" fields are incorrect.



Use Case ID:	UC-2
Use Case Name:	MyManager Main
Oluşturan:	İsmihan İrem KÜREKÇİ
Created Date:	28.10.2020
Actor:	User
Definition:	This use case contains the usage scenarios on the "MyManager Main" page of the actor.
Prerequisites:	1) UC-1 actual actor input has been verified.
Final Situation:	1) The actor displays the list of all neighbors registered in the system opening and hiding as she wishes.
Main Scenario:	1) The actor clicks to one of the flat buttons. 2) The actor displays the person who live in selected flat. 3) The actor displays the current due amount, current bills, current fault records and announcements. 4) The actor displays the manager knowledges and current date/time in the bottom.
Alternative Scenario:	Using the Pay Due Button: 1) The actor clicks the "Pay Due" button. 2) The system directs to UC-3.
Alternative Scenario:	Using the Report A Failure Button: 1) The actor clicks the " Report A Failure " button. 2) The system directs to UC-4.
Alternative Scenario:	Using the Contact Button: 1) The actor clicks the "Contact" button. 2) The system directs to UC-5.

The screenshot displays the 'MyManager' web application interface. The header is orange with the 'MyManager' logo and the text 'Welcome to Apartment Management System'. A dark blue navigation bar contains links: 'Main Page', 'Pay Due', 'Report a Failure', and 'Contact'. The main content area is light yellow and features a 'Pay Due' form. The form is titled 'Pay Due' and includes a dropdown menu for 'Select a Month'. Below this are three input fields for 'Name', 'Surname', and 'Email'. At the bottom of the form are two dropdown menus for 'Select your floor' and 'Select your flat', followed by a blue 'Pay' button.

Pay Due

C:\Users\irem%20Kurekçü\Desktop\ApartmentManagement\payDue.html

Bu sayfanın mesajı
Please select an option

Tamam

Welcome to Apartment Management System

Main Page Pay Due Report a Failure Contact

Pay Due

Select a Month

Name

Surname

E-mail

Select your floor

Select your flat

Pay

Pay Due

C:\Users\irem%20Kurekçü\Desktop\ApartmentManagement\payDue.html

Bu sayfanın mesajı
Please fill in the blank fields

Tamam

Welcome to Apartment Management System

Main Page Pay Due Report a Failure Contact

Pay Due

March

Name

Surname

E-mail

1

2

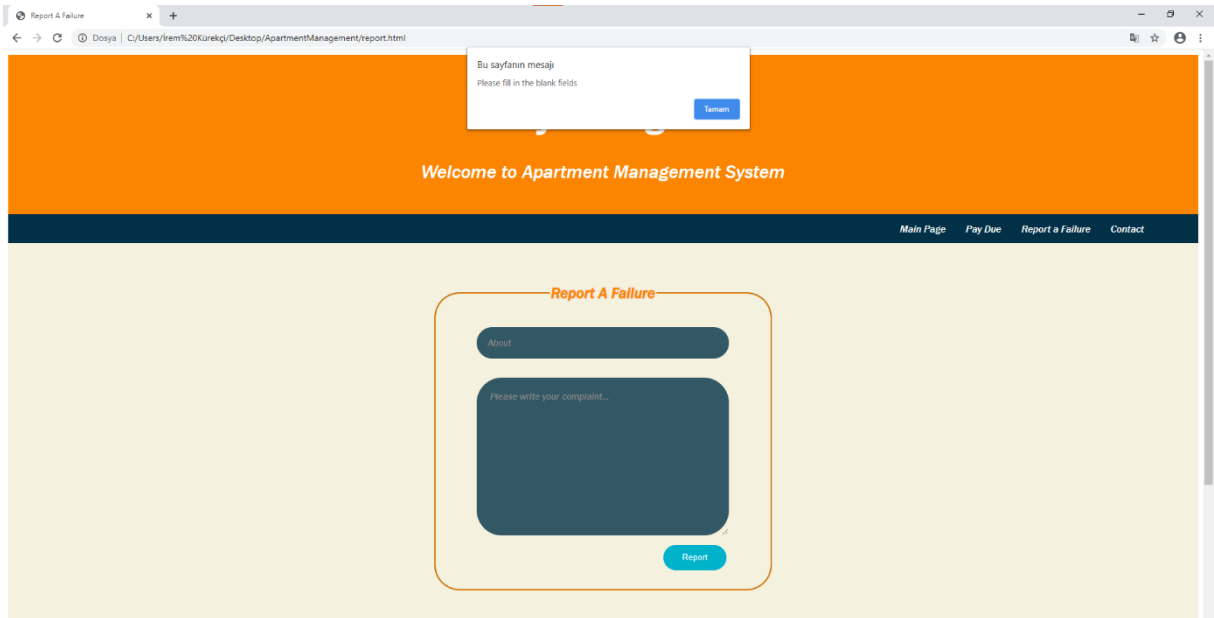
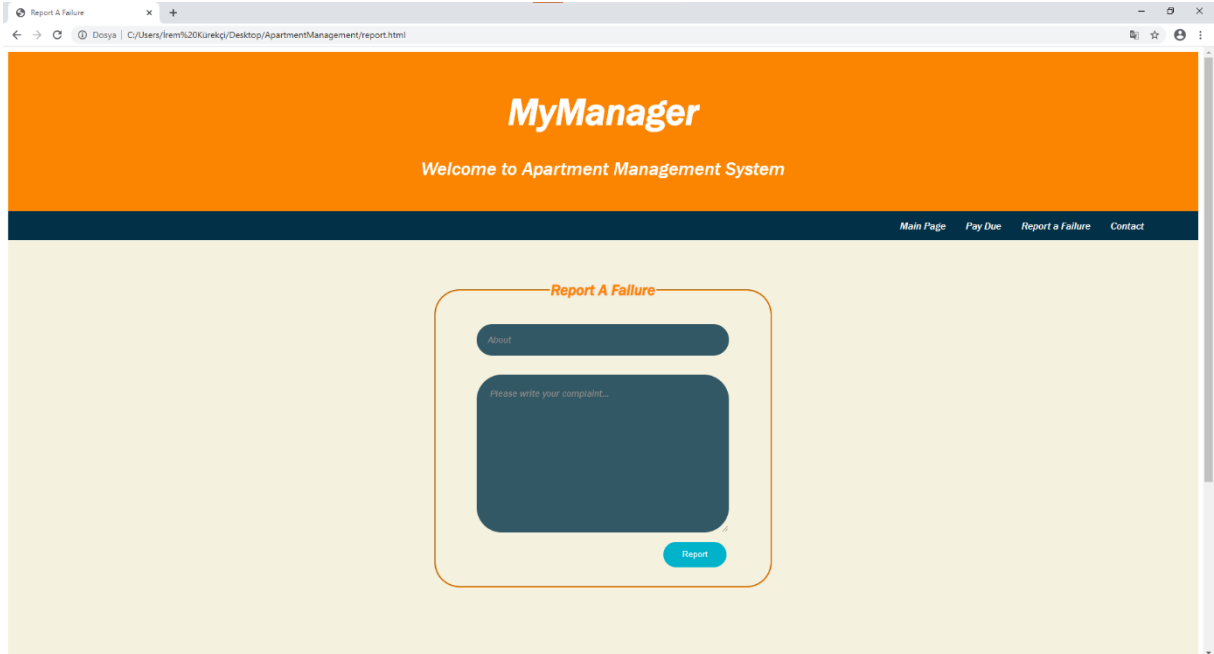
Pay

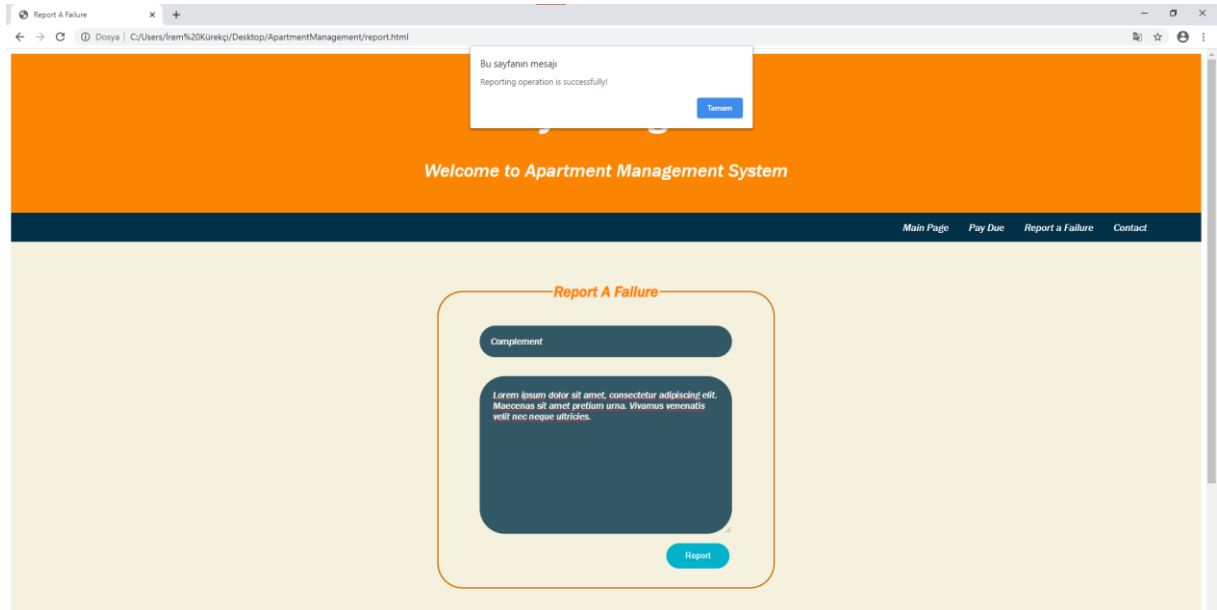
Use Case ID:	UC-3
Use Case Name:	MyManager Pay Due
Oluşturan:	İsmihan İrem KÜREKÇİ
Created Date:	28.10.2020
Actor:	User
Definition:	This use case contains the usage scenarios on the "MyManager Pay Due" page of the actor.
Prerequisites:	1) The actor used the pay due button
Final Situation:	1) The actor pays any time dues.
Main Scenario:	1) The actor selects a month with Month dropdown list. 2) The actor writes her/his name into the "Name" text area. 3) The actor writes her/his surname into the "Surname" text area. 4) The actor writes her/his e-mail into the "E-mail" text area. 5) The actor selects her/his floor with Floor dropdown list. 6) The actor selects her/his flat with Flat dropdown list. 7) The actor clicks "Pay it" button. 8) The system displays an alert which says the operation is successful. 9) The system directs to UC-2.
Alternative Scenario:	Not Selecting Dropdown Lists: 1) The actor did not choose any option of any dropdownlist. 2) The system displays an alert which warned for a choice.
Alternative Scenario:	Empty Text Fields: 1) The actor did not write any words into any text fields. 2) The system displays an alert which warned to fill in empty fields.
Alternative Scenario:	Using the Main Page Button: 1) The actor clicks the "Main Page" button. 2) The system directs to UC-2.
Alternative Scenario:	Using the Report A Failure Button: 1) The actor clicks the "Report A Failure" button. 2) The system directs to UC-4.

Alternative Scenario:

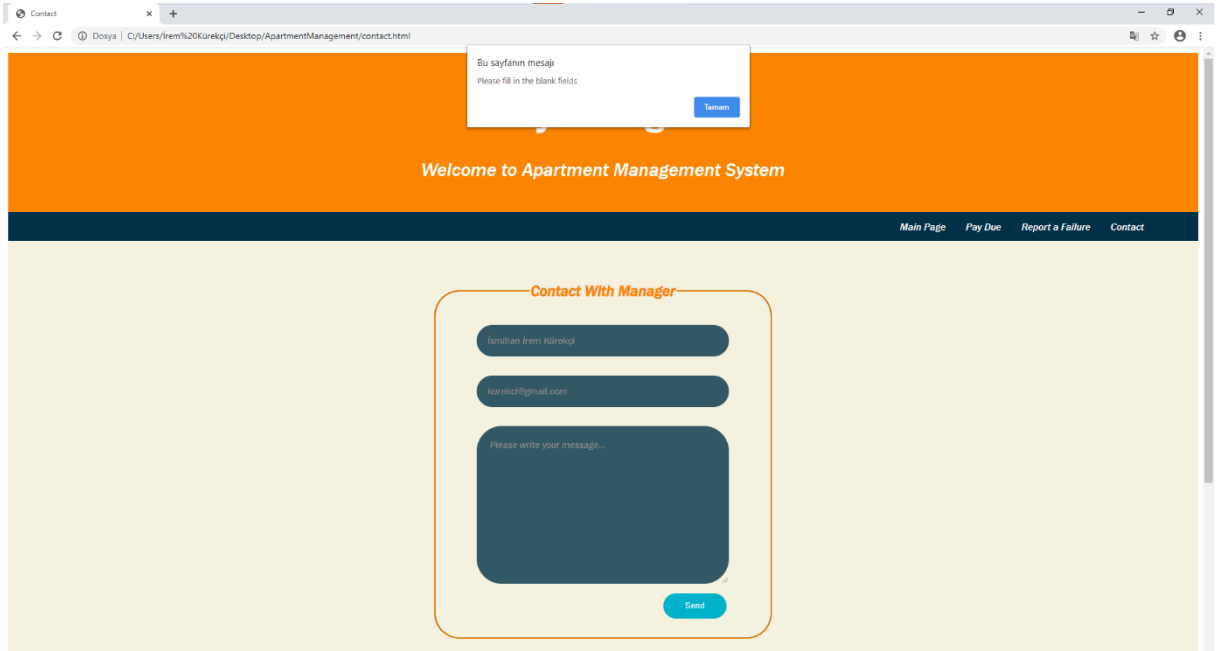
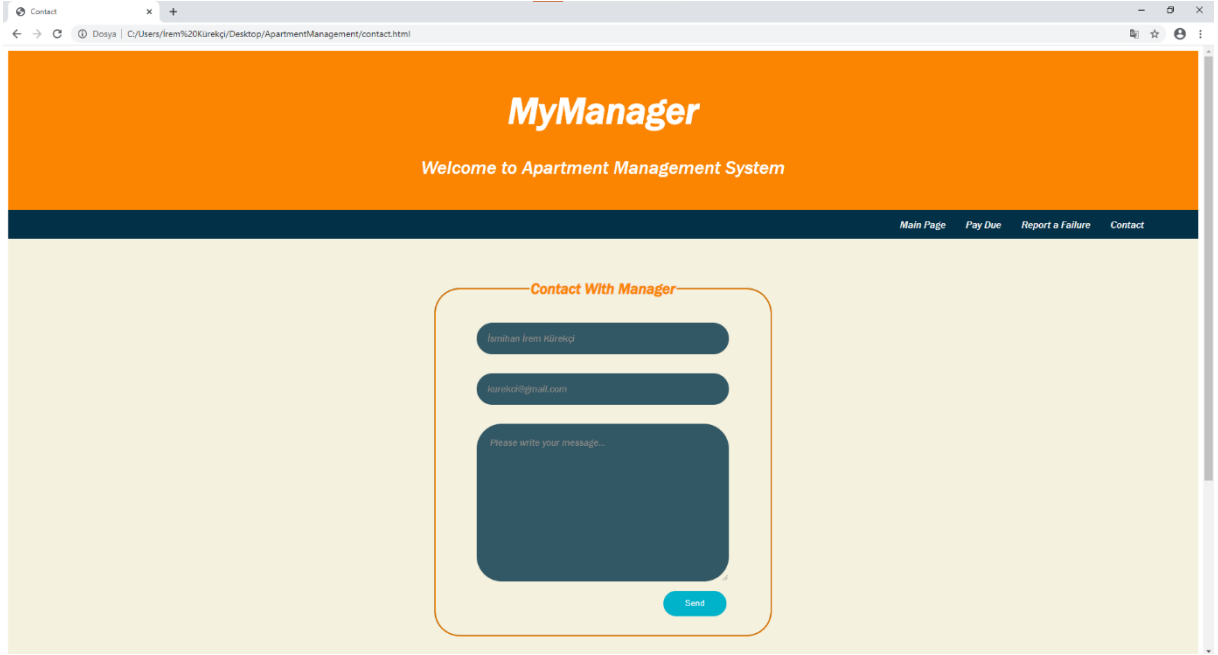
Using the Contact Button:

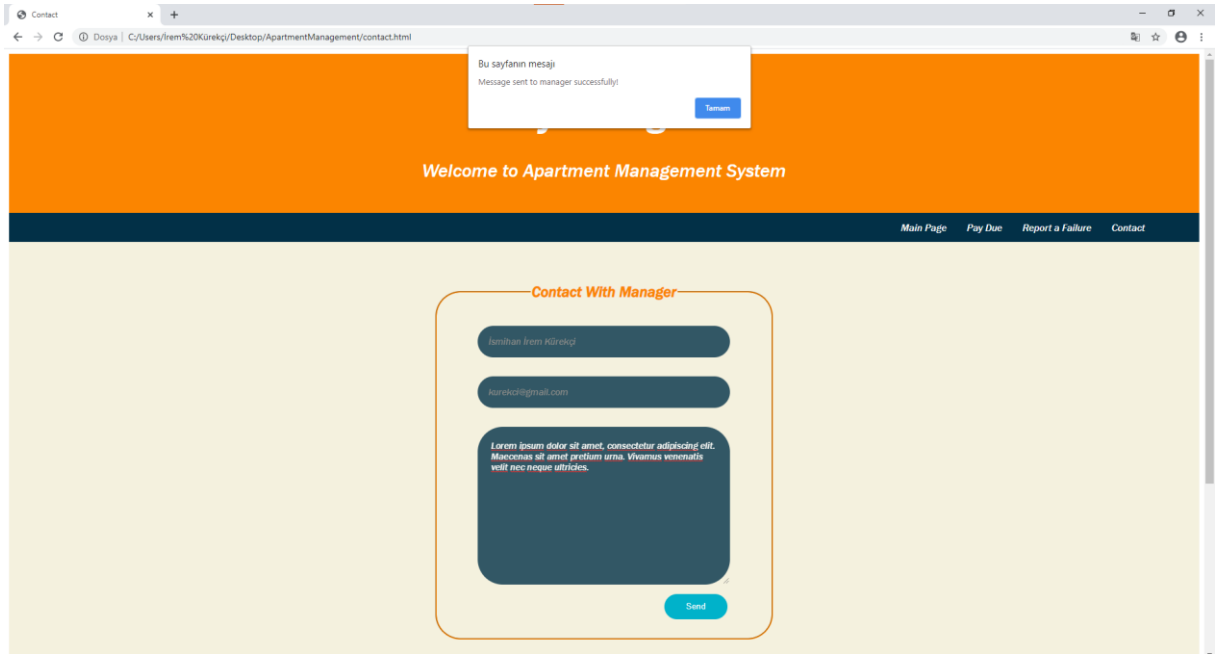
- 1) The actor clicks the "Contact" button.
- 2) The system directs to UC-5.





Use Case ID:	UC-4
Use Case Name:	MyManager Report A Failure
Oluşturan:	İsmihan İrem KÜREKÇİ
Created Date:	28.10.2020
Actor:	User
Definition:	This use case contains the usage scenarios on the "MyManager Report A Failure " page of the actor.
Prerequisites:	1) The actor used "Report A Failure" button.
Final Situation:	1) The actor reports any failures to the manager.
Main Scenario:	1) The actor writes what about her failure declaration. 2) The actor writes her failure report. 3) The actor clicks "Report" button. 4) The system displays an alert which says the operation is successful. 5) The system directs to UC-2.
Alternative Scenario:	Empty Text Fields: 1) The actor did not write any words into any text fields. 2) The system displays an alert which warned to fill in empty fields.
Alternative Scenario:	Using the Main Page Button: 1) The actor clicks the "Min Page" button. 2) The system directs to UC-2.
Alternative Scenario:	Using the Pay Due Button: 1) The actor clicks the "Pay Due " button. 2) The system directs to UC-3.
Alternative Scenario:	Using the Contact Button: 1) The actor clicks the "Contact" button. 2) The system directs to UC-5.





Use Case ID:	UC-5
Use Case Name:	MyManager Contact
Oluşturan:	İsmihan İrem KÜREKÇİ
Created Date:	28.10.2020
Actor:	User
Definition:	This use case contains the usage scenarios on the "MyManager Contact " page of the actor.
Prerequisites:	1) The actor used "Contact" button.
Final Situation:	1) The actor contacts with the manager.
Main Scenario:	1) The system displays the name and surname of manager. 2) The system displays the mail address of manager. 3) The actor writes her/his message to the manager. 4) The actor clicks "Send" button. 5) The system displays an alert which says the operation is successful. 6) The system directs to UC-2.
Alternative Scenario:	Empty Text Field: 1) The actor did not write any words into the text field. 2) The system displays an alert which warned to fill in empty field.
Alternative Scenario:	Using the Main Page Button: 1) The actor clicks the "Min Page" button. 2) The system directs to UC-2.
Alternative Scenario:	Using the Pay Due Button: 1) The actor clicks the " Pay Due " button. 2) The system directs to UC-3.
Alternative Scenario:	Using the Report A Failure Button: 1) The actor clicks the " Report A Failure" button. 2) The system directs to UC-4.