

# Credit card transaction report

Revenue

55.32M

Amount

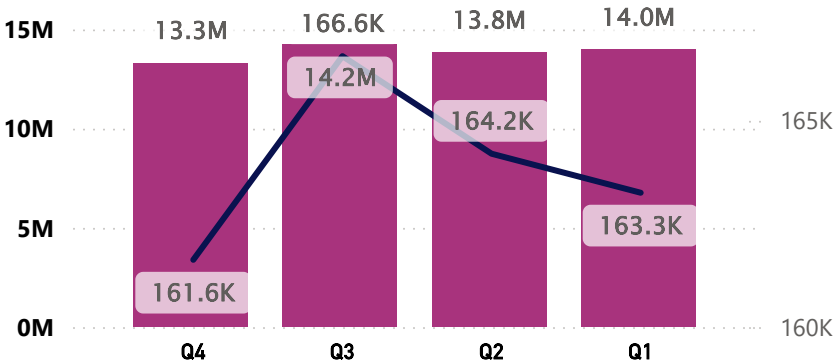
45M

Count

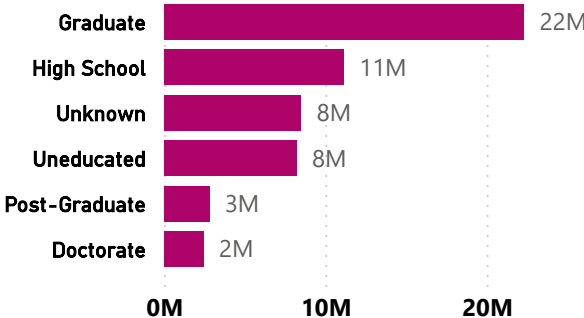
656K

## QTR Revenue and trans count

● Sum of Revenue ● Sum of Total\_Trans\_Vol



## Revenue by Expenditure



Week\_Start\_Date

All

Q2

Q3

Q1

Q4

F

M

Card\_Category Sum of Interest\_Earned Sum of Revenue Sum of Total\_Trans\_Amt

Blue	64,95,887.74	4,61,39,397.74	36957875
Gold	3,73,784.16	24,54,072.16	2024078
Platinum	1,61,629.05	11,35,608.05	953314
Silver	8,12,081.28	55,86,332.28	4586746
Total	78,43,382.23	5,53,15,410.23	44522013

Blue

Silver

Gold

Platinum

100%

9.21K

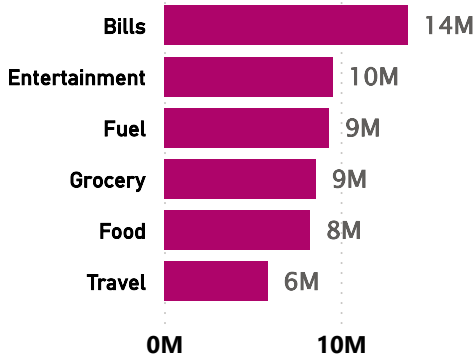
0.64K

0.19K

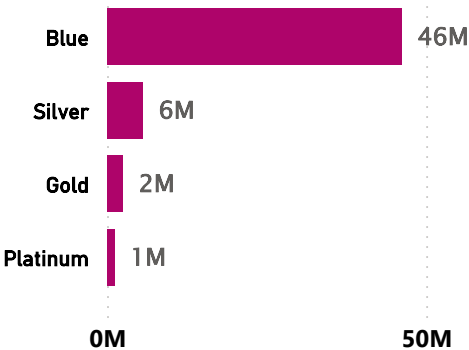
0.07K

0.7%

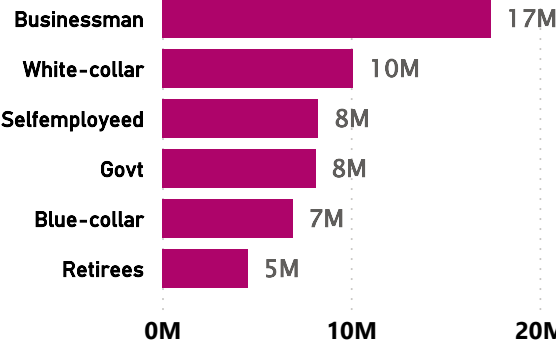
## Revenue by Expenditure



## Revenue by ACQ cost



## Revenue by Customer job



## Revenue by chip use

