

2012

2013

2014

2015

ECOMMERCE DASHBOARD

Sales

\$12.64M

Quantity

178.31K

Avg. Delivery Days

3.97

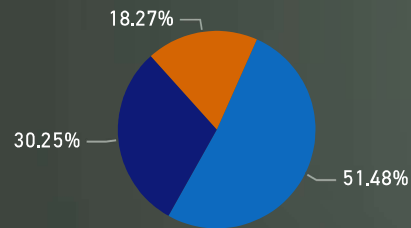
Returned Orders

1079

Sales by Segment

Segment

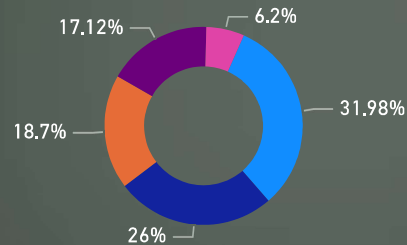
- Consumer
- Corporate
- Home Office



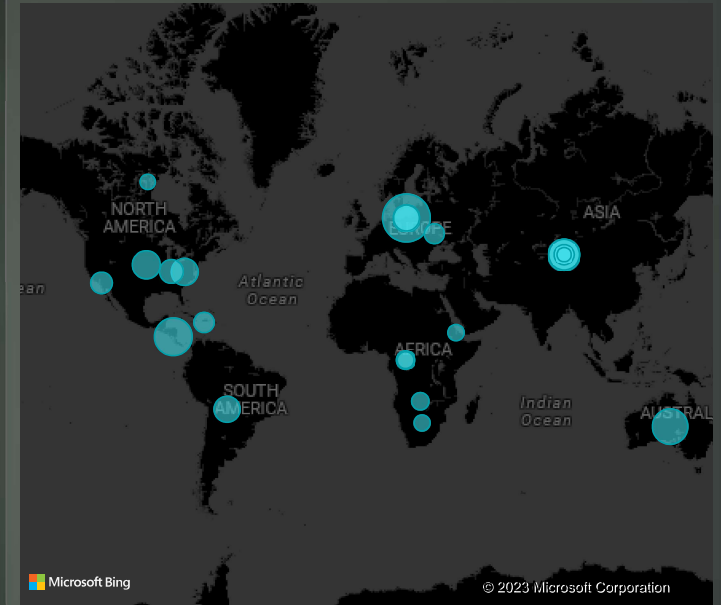
Sales by Market

Market

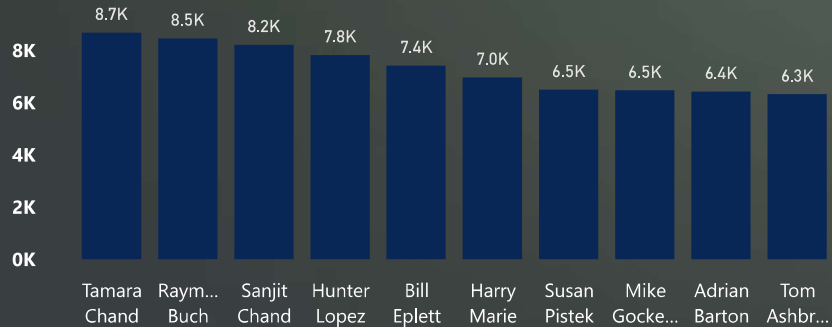
- Asia Pacific
- Europe
- USCA
- LATAM
- Africa




Sales by Region



Top 10 Customers



Top 6 Profit Products



Top 6 Loss Products

