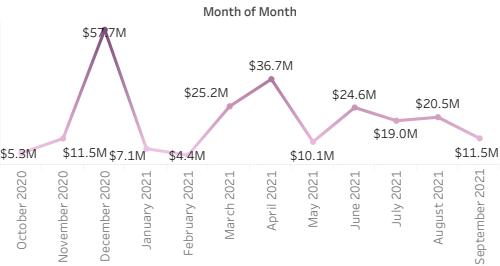


Customer Analysis

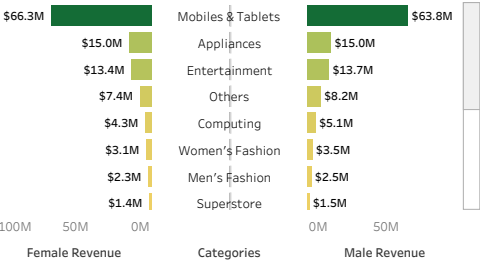
Select Category
All

Total Revenue
\$233,650,194.43

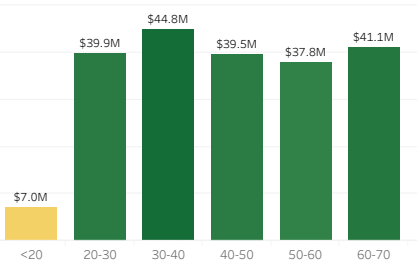
Month-Wise Revenue




Gender-wise Sales Analysis



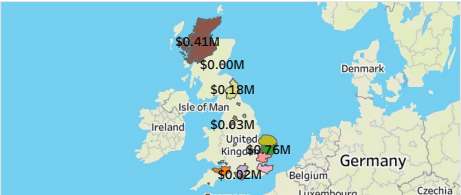
Age-Wise Sales Analysis



Region-Wise Percentage Share(%)



Revenue per state



Quantity -Discount Correlation

