

zomato

Data Analysis



OPERATIONAL ANALYSIS



Select Year

All

Select Month

All

9.55K

TOTAL RESTAURANTS



15

TOTAL COUNTRIES



141

TOTAL CITIES



9.54K

TOTAL CUISINESS



1M

TOTAL VOTES



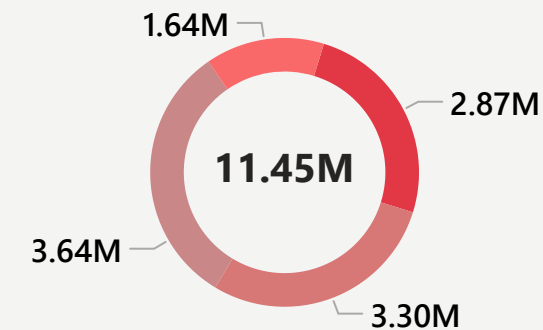
2.89

AVG RATINGS



Revenue by Financial Quarter

● FQ-1 ● FQ-2 ● FQ-3 ● FQ-4



Total Restaurants

Total Cuisiness

Total Country

Avg Rating

Online Delivery

● No ● Yes

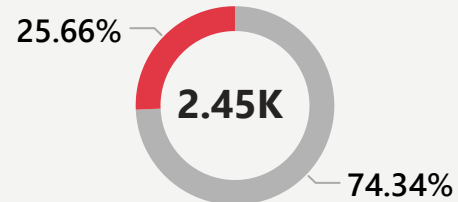
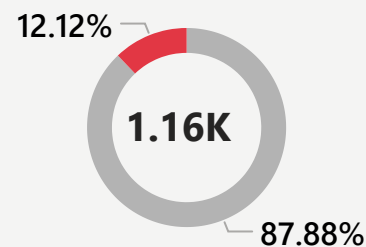
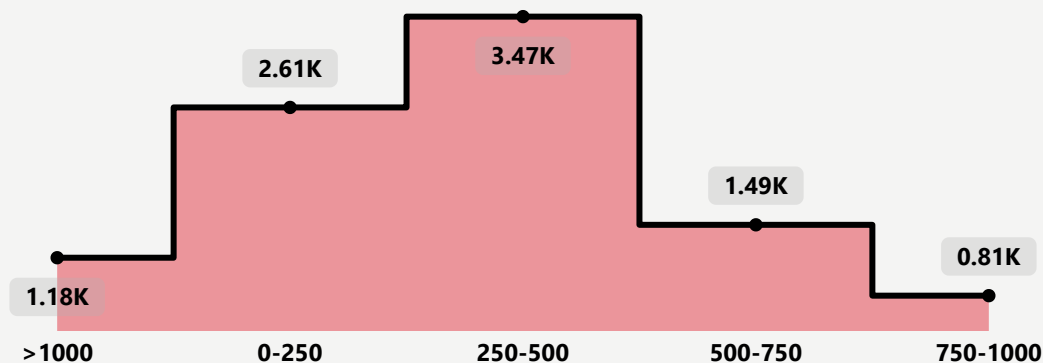


Table Booking

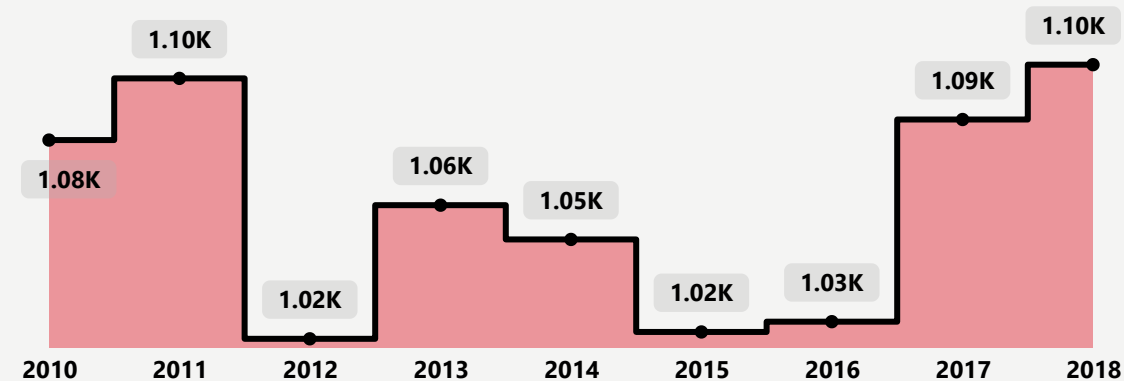
● No ● Yes



Price Bucket Range



Restaurants By Opening Year



Restaurants Ratings

