



L OVELY
P ROFESSIONAL
U NIVERSITY

Car Rental System

AS A PROJECT WORK FOR THE COURSE

INTERNET PROGRAMMING LABORATORY (CSE 326)

NAME: Isha Sharma

SUBMITTED TO: Ms. Geetika Sharma

REGISTRATION NUMBER: 12215892

DATE OF SUBMISSION: 23/12/2022

ROLL NUMBER: A-16

SEMESTER: FIRST SEMESTER

SCHOOL OF COMPUTER SCIENCE AND ENGINEERING

LOVELY PROFESSIONAL UNIVERSITY, JALANDHAR, PUNJAB, INDIA.

DECLARATION

I hereby Isha Sharma, Reg No.12215892 declare that the project work reported entitled "Car Rental System" in partial fulfilment of the requirement for the award of Degree for Bachelor of Technology in CSE at Lovely Professional University, Phagwara, Punjab is an authentic work carried out under supervision of my supervisor Ms. Geetika Sharma. The content of this project represents authentic and honest effort conducted, in its entirety, by me and my groupmates – Aniket kumar and Ayush Kumar. And the project is based on the collective efforts of the three of us.

Student Name: Isha Sharma

Registration Number: 12215892

INDEX

Sr No.	Topic	Page No.
1.1	Declaration	01-02
1.2	Introduction and Tags Used	03
1.3	Project	04
1.4	Result	05-06

HTML/CSS

1.1 INTRODUCTION

- **HTML** (Hyper Text Markup Language) is the code that is used to structure a web page and its content. For example, content could be structured within a set of paragraphs, a list of bulleted points, or using images and data tables.
- **CSS** (Cascading Style Sheets) is used to style and layout web pages — for example, to alter the font, colour, size, and spacing of your content, split it into multiple columns, or add animations and other decorative features.

1.2 TAGS

HTML

- `` This tag is used to add images in the web page.
- `<script src>` this tag is used to add icons in webpage.
- `<a href>` this tag is used to redirect image to another web page.
- `<button>` This tag is used to make a button in the web page.
- `<h>` This tag is used to make heading.
- `<p>` This tag is use to start new paragraph in the webpage.
- `
` This tag is used to start writing in new line.
- `` and `` This tag is used to create menu list f.or navbar
- `<#>` this is anchor tag used for connecting two webpage.
- `<div>` This tag is used to make division in webpage.
- `` this is a inline tag used inside a container of div class.
- `<i class>` this tag is used to add fa icons i.e; font awesome icons.

CSS

- **Padding** (padding) is used to maintain gap from the edges of desktop.
- **Border radius** (border-radius) is used to add curves in the elements.
- **Font Family** (font-family) is used to change the font of the elements.
- **Font size** (font-size) is used to change the font size.
- **Background image** (background-image) is used to apply background image or linear gradient.
- **Align items** use to align items in a specific order.
- **Float** used to shift the content o left or right side.
- **Transitions** used to provide transition when we click on the targeted item.
- **Hover selector**, used to select elements when we move our cursor over them.

PROJECT

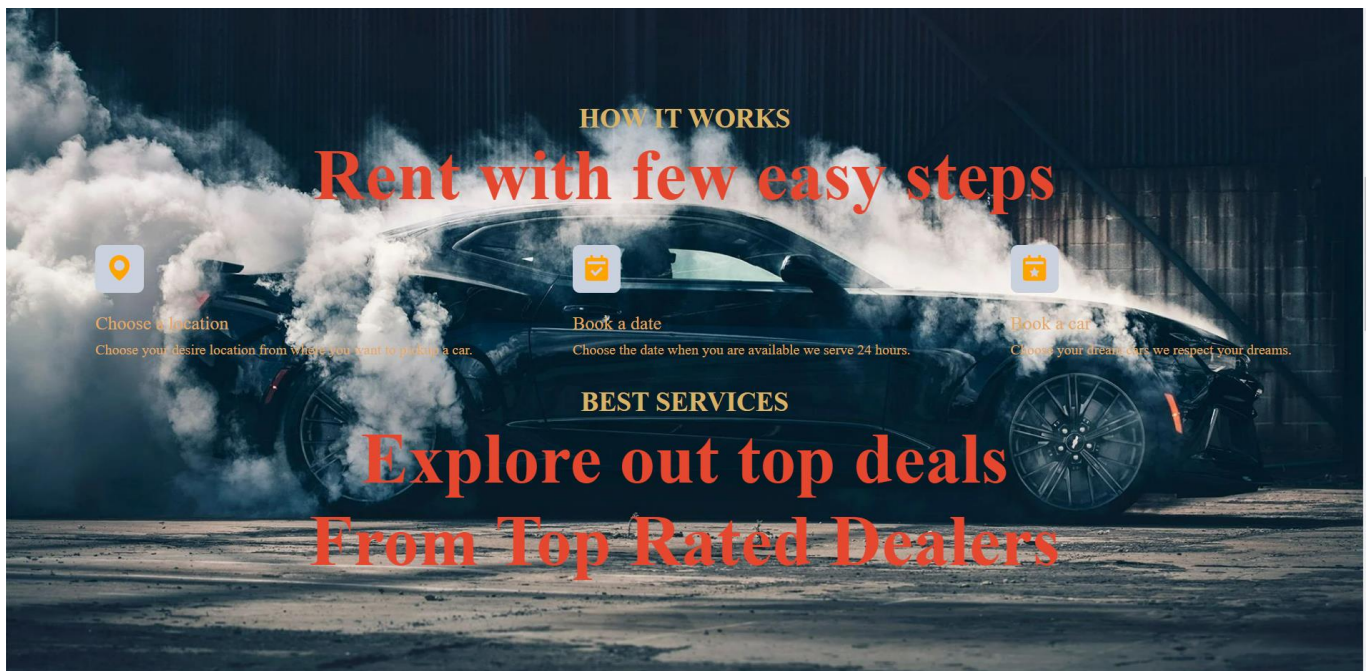
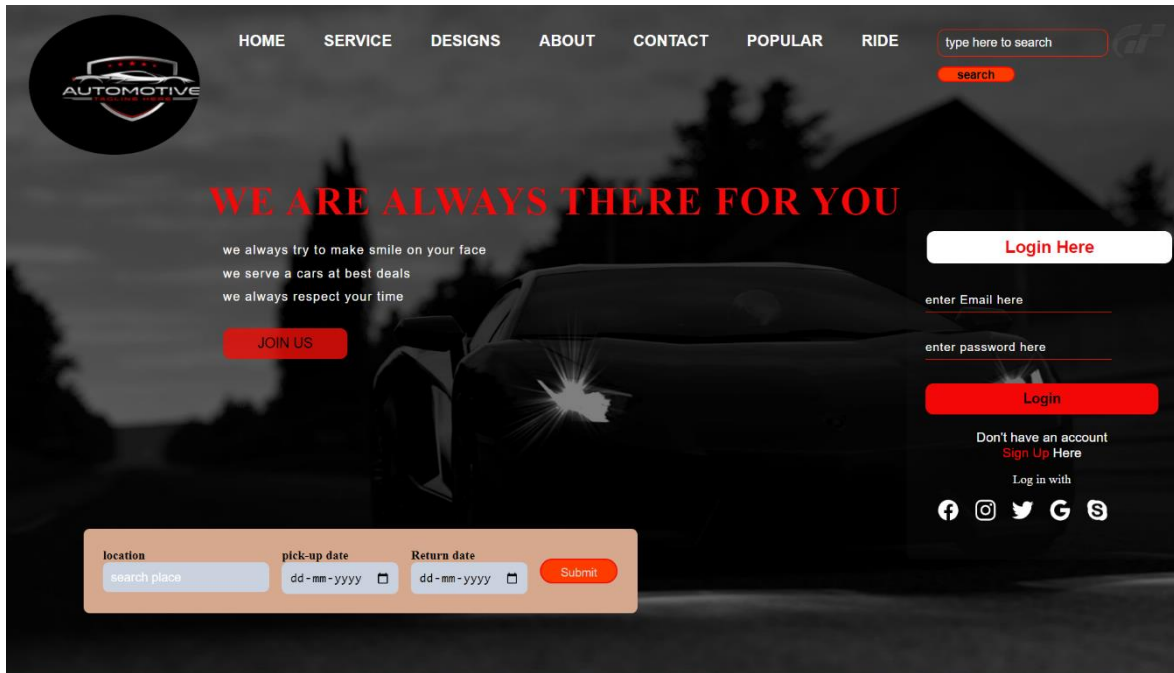
This project is based on a website on car rental system in which a person can explore different varieties of cars all over the world, and can easily rent any car shown in the webpage by just clicking on rent option, they also get to pick their date and time of car delivery. They can also follow us to know more about us.

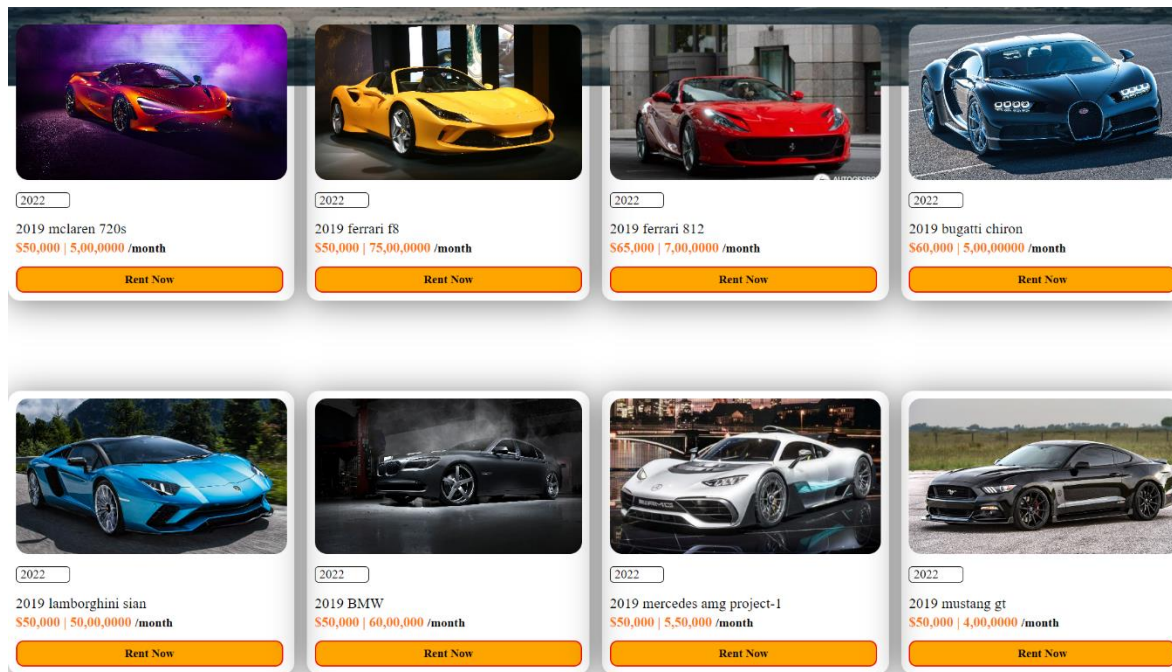
Link:

[web page design](#)

RESULTS:


https://github.com/isha056/coding_troops_KOC08_CipherSchools





ABOUT US

best customer experiences



ABOUT US

just about cars only where we serve you best deals for your grant value that measure a
that make happy every mommnt we try uou always that things which make you happy

[Learn More](#)

