



HOSPITAL EMERGENCY ROOM DASHBOARD

MONTHLY VIEW

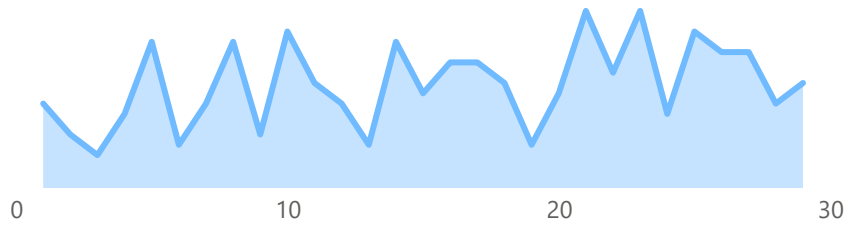
Feb 2024

Month & Year

Feb 2024

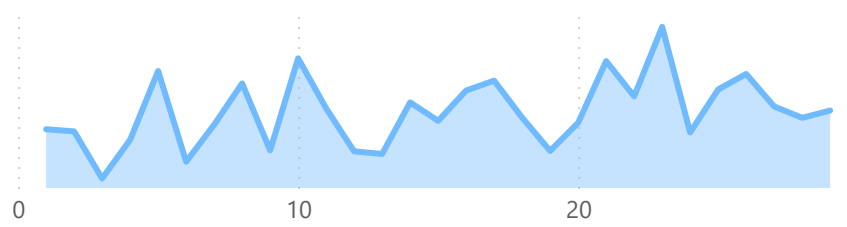
No. of Patients

431



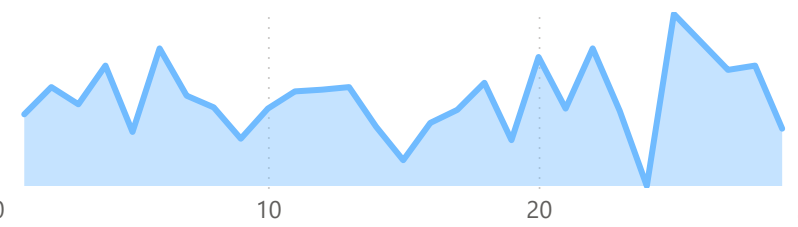
Average Wait Time

36.7Min



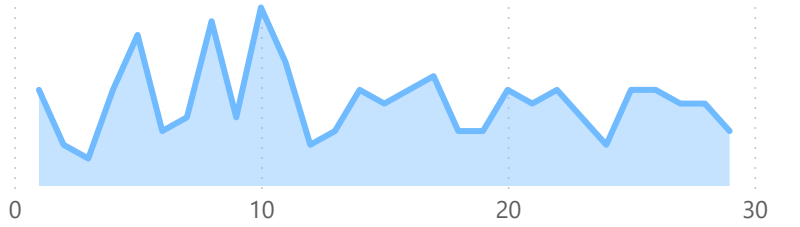
Patient Satisfaction Score

4.72



No. of Patients Referred

179

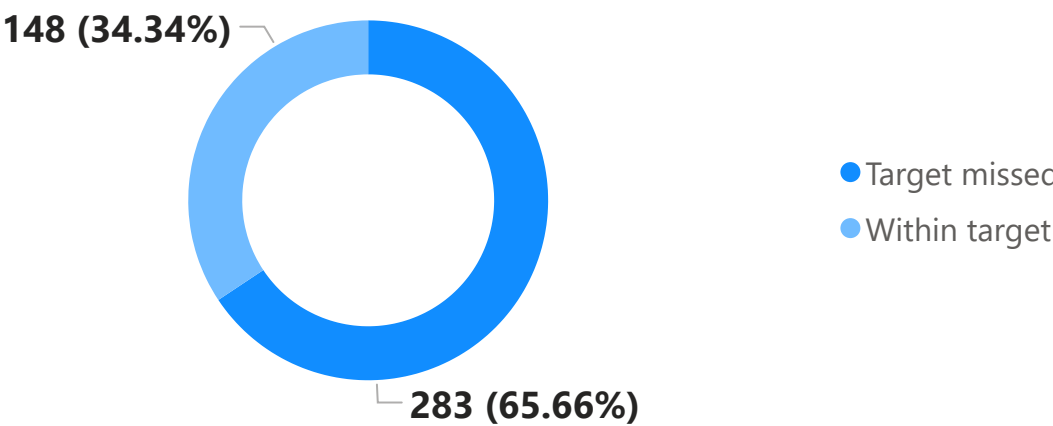


Patient Admission Status

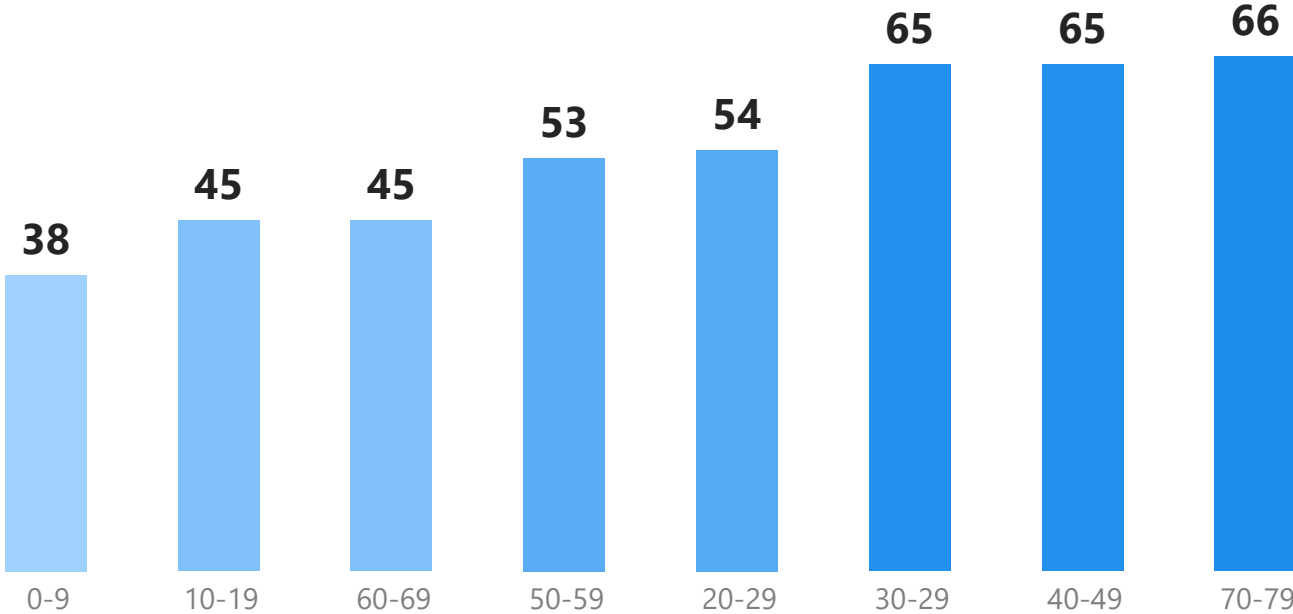
Admission Status	% of Total	Patients
Not Admitted	48.03%	207
Admitted	51.97%	224



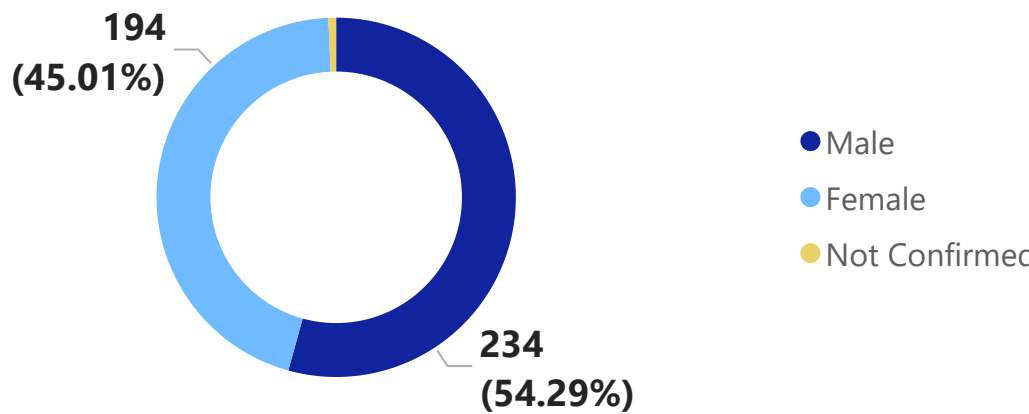
% of Patients seen within 30 Min



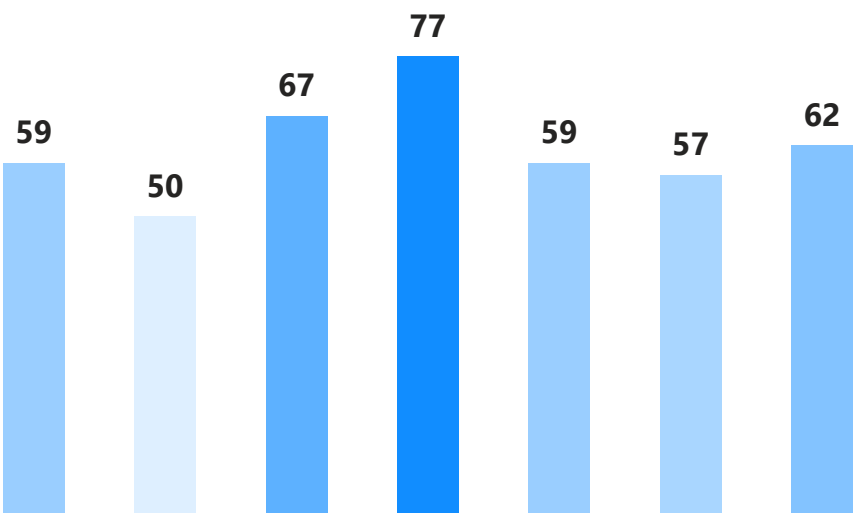
No. of Patients by Age Group



No. of Patients by Patient Gender

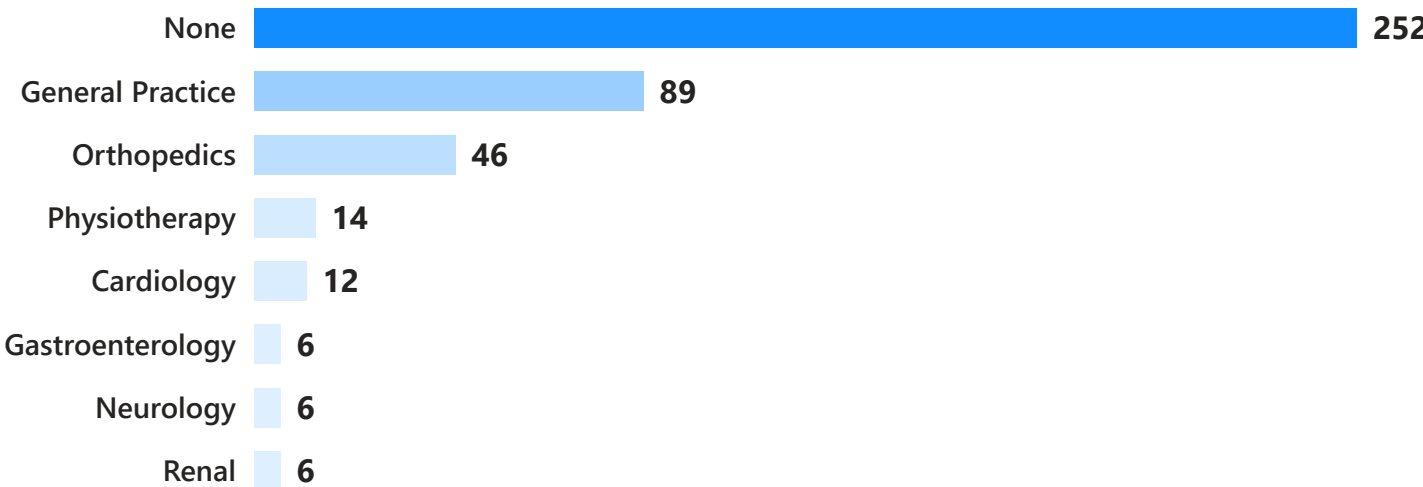


No. of Patients by Day & Hour

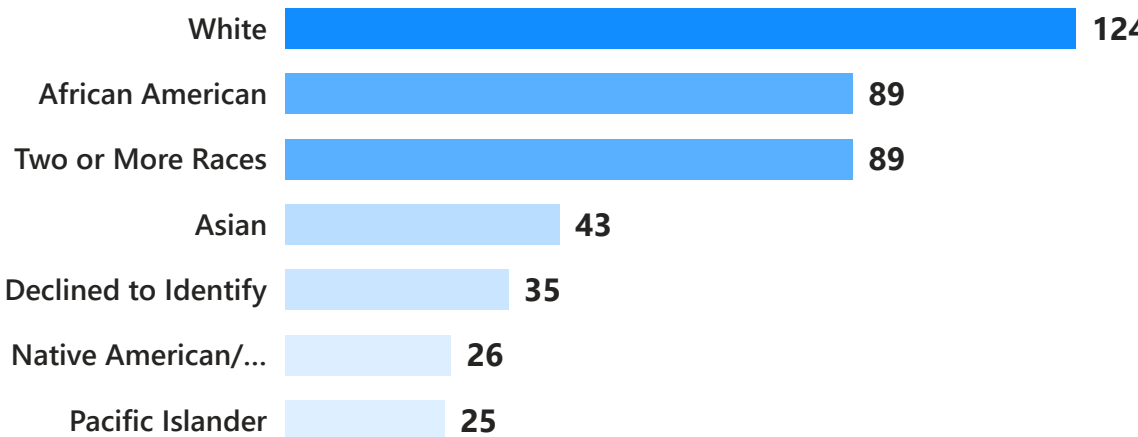


Hours	Mon	Tue	Wed	Thu	Fri	Sat	Sun
23-24	2	5	8	10	6	6	8
21-22	3	5	6	5	8	5	7
19-20	8	2	4	6	5	2	4
17-18	2	5	7	10	6	4	3
15-16	3	1	5	5	3	4	10
13-14	6	5	8	6	4	1	6
11-12	8	5	5	3	7	9	8
09-10	5	3	6	9	2	10	3
07-08	6	5	2	7	2	6	2
05-06	3	7	5	4	7	5	6
03-04	6	4	5	6	5	3	
00-02	7	3	6	6	4	2	5

No. of Patients by Department Referral



No. of Patients by Patient Race



Monthly View

Consolidated View

Patient Details



HOSPITAL EMERGENCY ROOM DASHBOARD

CONSOLIDATED VIEW

01-04-2023 30-10-2024

No. of Patients

9216




Average Wait Time

35.3Min



Patient Satisfaction Score

4.99



No. of Patients Referred

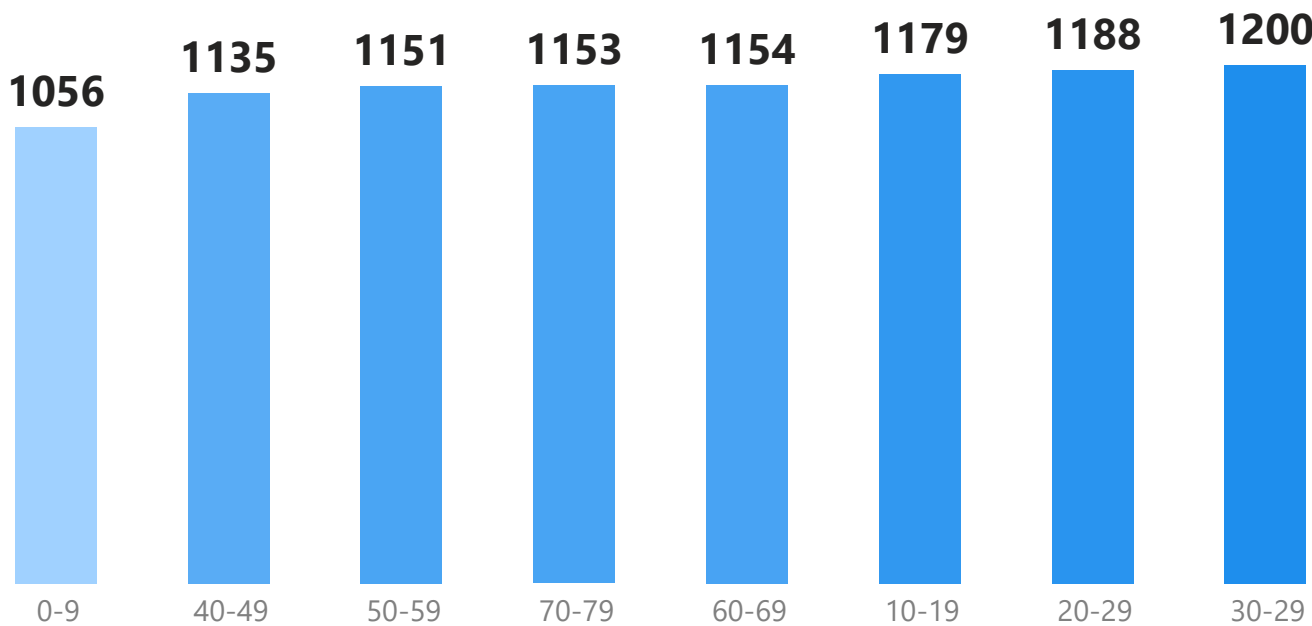
3816



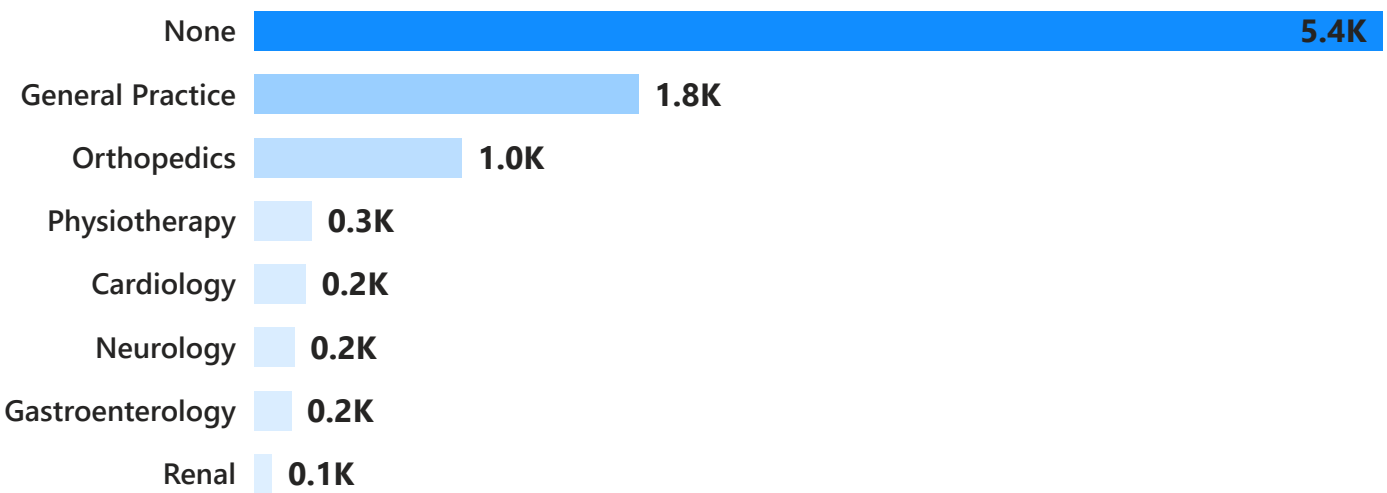
Patient Admission Status

Admission Status	% of Total	Patients	
Not Admitted	49.96%	4604	
Admitted	50.04%	4612	

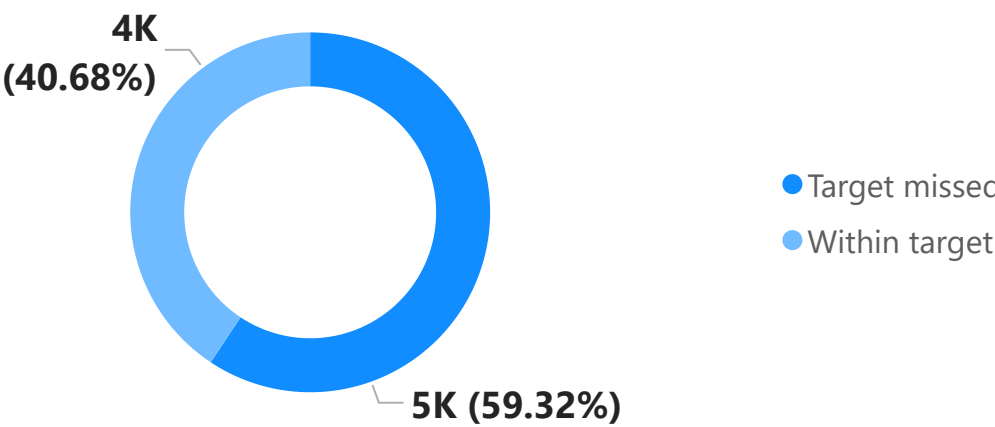
No. of Patients by Age Group



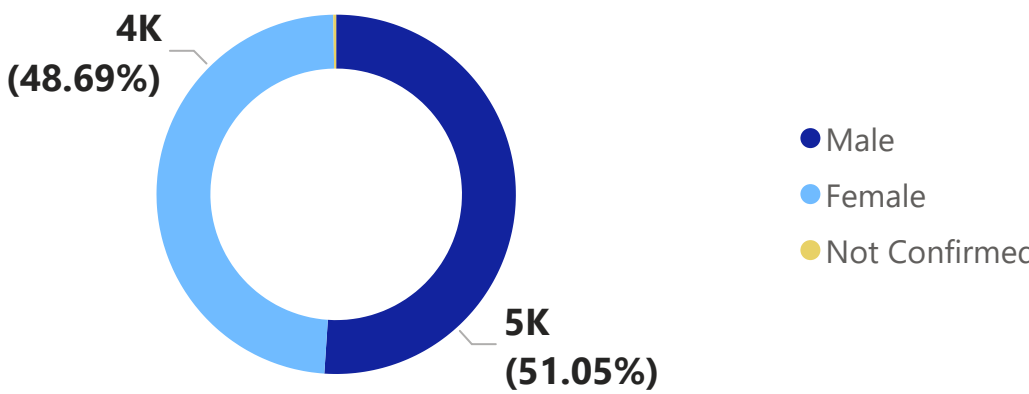
No. of Patients by Department Referral



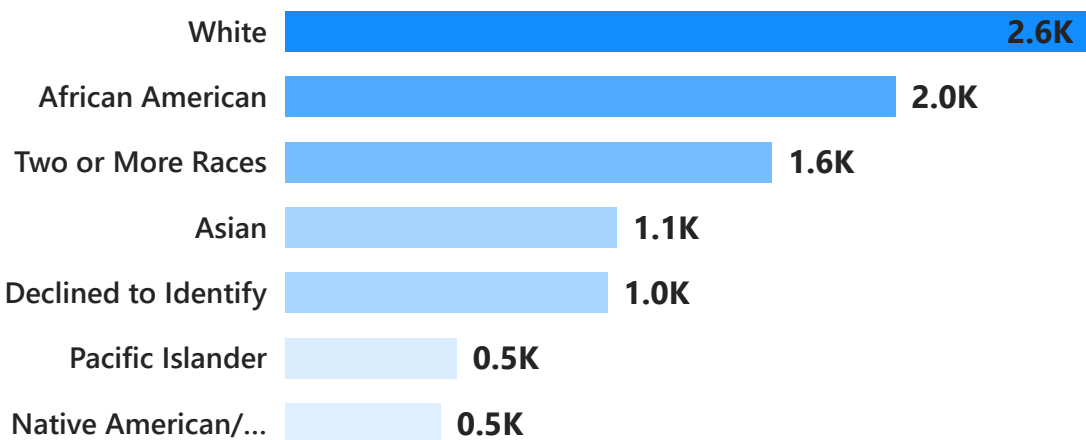
% of Patients seen within 30 Min



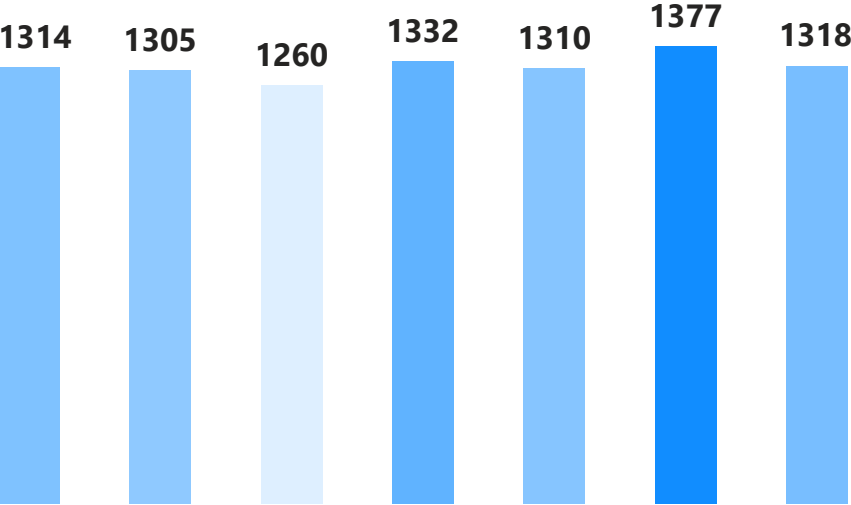
No. of Patients by Patient Gender



No. of Patients by Patient Race



No. of Patients by Day & Hour



Hours	Mon	Tue	Wed	Thu	Fri	Sat	Sun
23-24	106	122	107	116	115	127	115
21-22	110	105	97	116	89	110	121
19-20	123	84	94	105	124	113	110
17-18	104	116	102	121	98	99	97
15-16	99	94	117	111	102	110	129
13-14	115	107	117	105	107	123	102
11-12	107	106	98	111	122	109	99
09-10	116	112	107	113	102	124	100
07-08	84	122	111	124	12	102	110

Monthly View

Consolidated View

Patient Details



HOSPITAL EMERGENCY ROOM DASHBOARD

PATIENT DETAILS

01-04-2023



30-10-2024



Patient Id	Patient Name	Patient Gender	Patient Age	Patient Race	Patient Waittime	Department	Referral	Admission Status	Year	Month	Day
100-21-9648	W Marran	Female	39	Pacific Islander	22	None		Admitted	2024	January	17
100-34-6753	B Paulus	Male	43	Pacific Islander	25	General Practice		Admitted	2024	May	13
100-66-0896	I Prickett	Male	2	African American	23	Orthopedics		Admitted	2024	March	26
100-67-1276	S Hallbird	Male	55	White	11	Orthopedics		Admitted	2023	November	3
100-72-5705	N Dudny	Female	60	African American	45	None		Admitted	2024	June	19
100-74-3943	M Hallard	Female	3	White	14	None		Admitted	2023	September	17
100-79-0109	P Ulyatt	Female	19	Pacific Islander	36	Neurology		Admitted	2024	February	27
100-81-9769	Y Moncaster	Male	28	White	59	None		Admitted	2024	March	9
101-08-8798	L Willeson	Female	72	Two or More Races	48	None		Admitted	2024	July	31
101-13-4808	V Gowdridge	Female	30	Declined to Identify	30	None		Admitted	2023	April	25
101-35-3930	W Andreotti	Female	30	White	25	None		Admitted	2024	January	24
101-35-7039	T Ganter	Male	26	White	56	General Practice		Admitted	2024	February	8
101-38-5868	J Saddington	Male	14	White	20	None		Admitted	2024	October	8
101-50-7359	D Sabey	Female	50	White	56	None		Admitted	2023	October	13
101-56-3319	M Kilduff	Female	44	Asian	55	None		Admitted	2023	October	8
101-66-4553	R Odd	Female	14	Two or More Races	57	General Practice		Admitted	2024	March	30
101-85-4810	R McBoyle	Female	74	White	55	None		Admitted	2023	August	7
102-07-2442	C Crees	Male	35	Asian	38	None		Admitted	2024	October	7
102-47-6709	L Lovick	Male	66	White	27	None		Admitted	2023	June	17
102-78-5313	L Glacken	Male	48	Declined to Identify	28	None		Admitted	2024	July	17
103-16-8002	R Avon	Female	27	Two or More Races	14	None		Admitted	2024	October	14
103-34-9671	S Brissard	Male	38	African American	54	None		Admitted	2023	September	24
103-36-3561	U Shuttlewood	Male	17	African American	49	Physiotherapy		Admitted	2024	May	18
103-66-1502	I MacBean	Female	20	White	20	General Practice		Admitted	2023	June	3

Monthly View

Consolidated View

Patient Details