

01-01-2015 31-12-2015



PIZZA SALES REPORT

pizza_category

All

Home

Best/Worst seller

BUSIEST DAYS & TIME

DAYS

Orders are highest on weekends, Friday/Saturday evenings.

MONTHLY

There are maximum orders from month of July and January

SALES PERFORMANCE

CATEGORY

Classic Category contributes to maximum sales & total orders.

SIZE

Large size pizza contributes to maximum sales

817.8...



Total Revenue

38.31



Avg Order Value

2.32



Avg Pizzas Per Order

21K



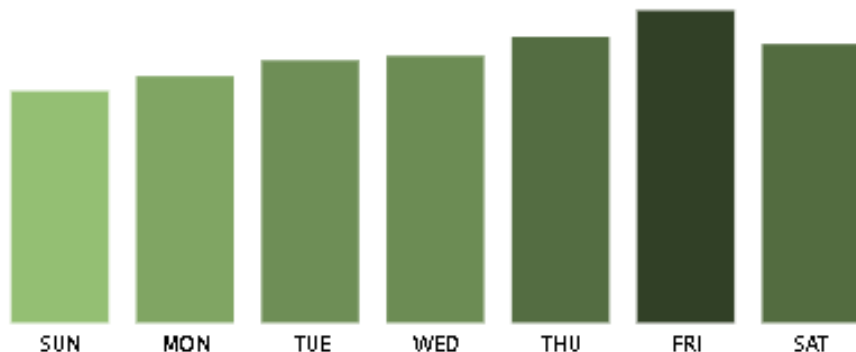
Total Orders

50K

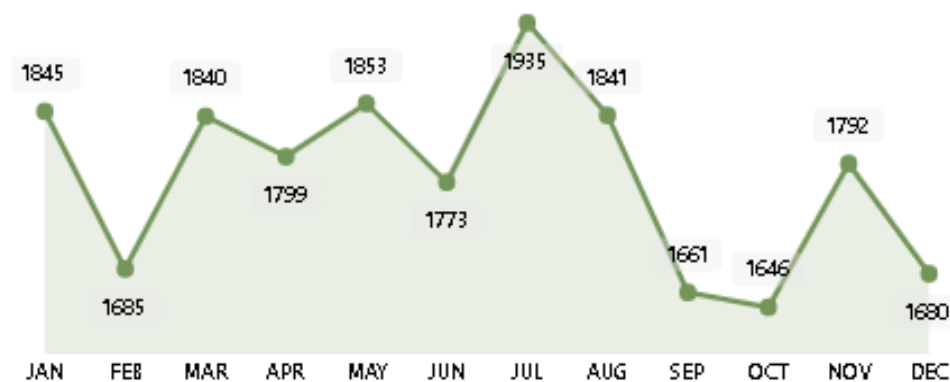


Total Pizzas Sold

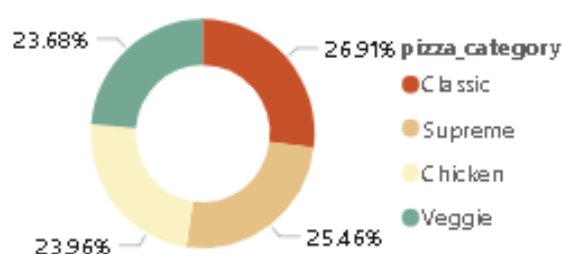
Daily Trend For Total Orders



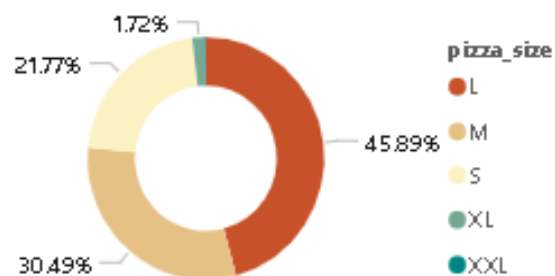
Monthly Trend for Total Orders




% of Sales by Pizza Category



% of Sales by Pizza Size



Total Pizzas Sold by Pizza Category



01-01-2015

31-12-2015



PIZZA SALES REPORT

pizza_category

All



Home

Best/Worst seller

BEST SELLERS

REVENUE

The Thai Chicken Pizza
contributes to maximum

QUANTITY

The Classical Deluxe Pizza
Contributes To Maximum

TOTAL ORDERS

The Classical Deluxe Pizza
Contributes to Maximum

SALES PERFORMANCE

REVENUE

The Brie Carre Pizza
contributes to maximum

QUANTITY

The Brie Carre Pizza
Contributes To Maximum

TOTAL ORDERS

The Brie Carre Pizza
Contributes to Maximum

817.8...



Total Revenue

38.31



Avg Order Value

2.32



Avg Pizzas Per Order

21K



Total Orders

50K

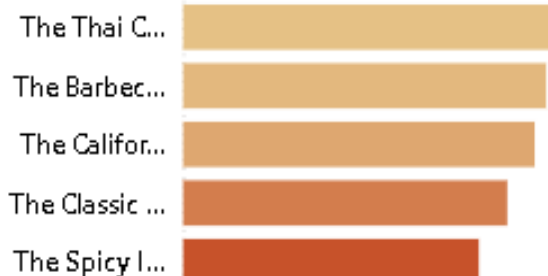


Total Pizzas Sold



Top 5 Pizzas By Revenue

Total Revenue 34.83K 43.43K



0K

50K

Top 5 Pizzas By Quantity

Total Revenue 30.16K 43.43K

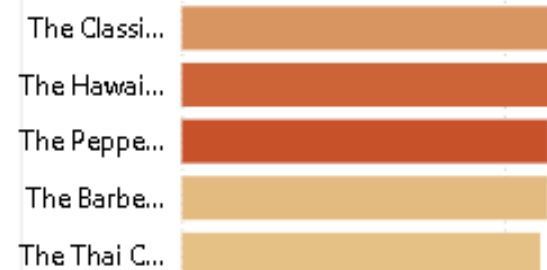


0K

2K

Top 5 Pizzas By Total Orders

Total Revenue 30.16K 43.43K

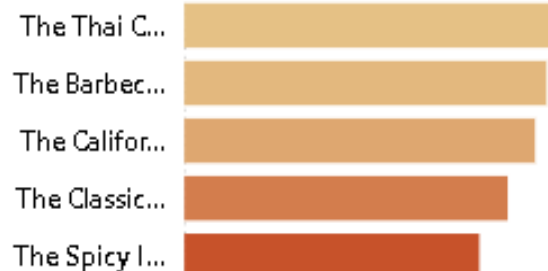


0K

2K

Bottom 5 Pizzas By Revenue

Total Revenue 34.83K 43.43K



0K

50K

Bottom 5 Pizzas By Quantity

Total Revenue 11.59K 16.43K



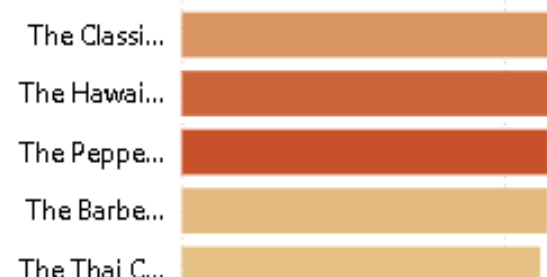
0

500

1000

Bottom 5 Pizzas By Total Orders

Total Revenue 30.16K 43.43K



0K

2K