

E-COMMERCE SALES DASHBOARD

Consumer

Corporate

Home Office

YTD Sales

\$3.5M

▼ -0.66%



YTD Profit

\$388.95K

▼ -2.95%



YTD Profit

#32.9 k

▼ -6.55%



YTD Profit Margin

11.12%

▼ -2.31%

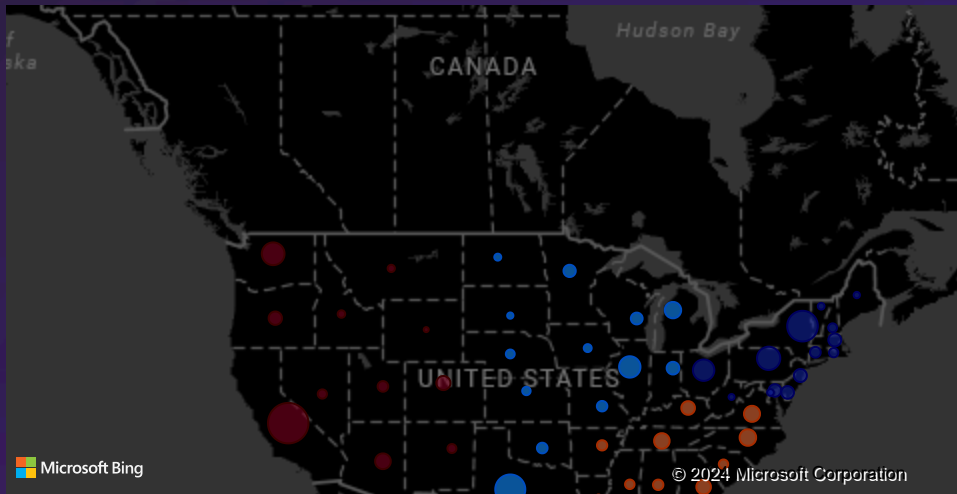


Sales by category

Category	YTD Sales	PYTD Sales	YoY Sales	Trend
Furniture	\$0.77M	0.78M	-1.80%	▼
Office Supplies	\$2.09M	2.09M	-0.08%	▼
Technology	\$0.64M	0.64M	-1.13%	▼

Sales by state

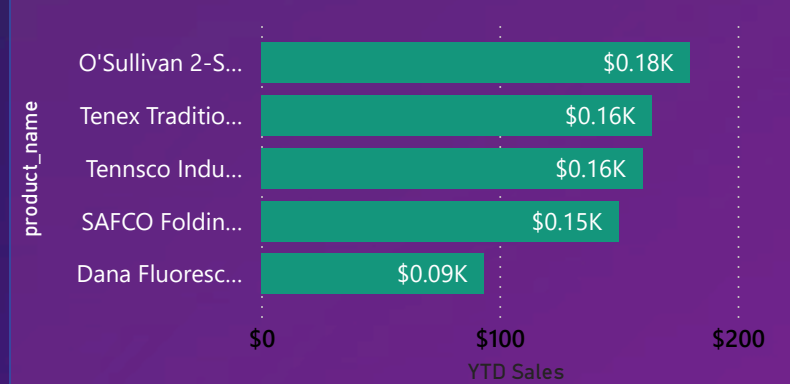
customer_region ● Central ● East ● South ● West



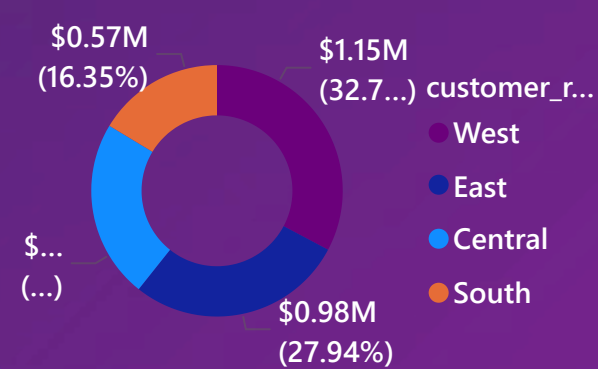
Top 5 products by YTD slaes



Bottom5 products by YTD slaes



YTD Sales by region



YTD Sales by region

