

Employee Attrition Analysis

Employee Count

1470

Average Age

37

Avg Income

7K

Working year

7

Attrition

237

EducationField

All

AgeGroup

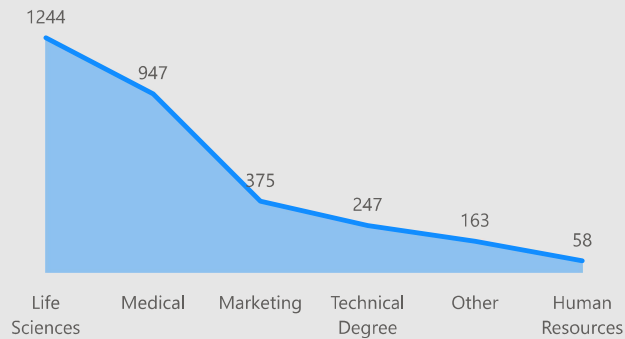
All

Human Resources

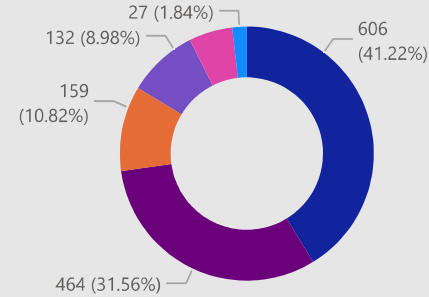
Research & Development

Sales

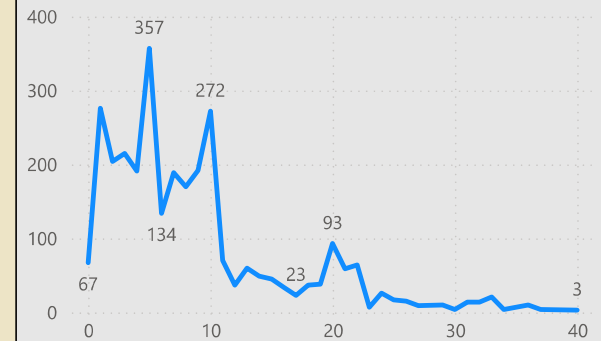
Attrition by Education Field



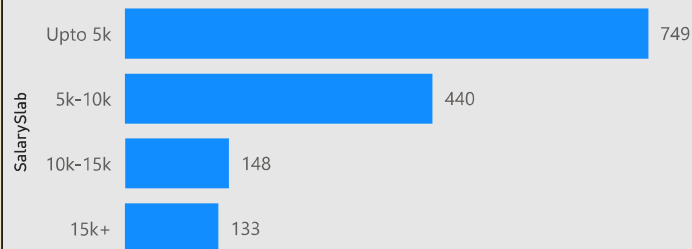
Attrition by Education



Attrition by Working Year



Attrition by Salary



JobRole	1	2	3	4	Total
Healthcare Representative	2	2	1	4	9
Human Resources	5	2	3	2	12
Laboratory Technician	20	8	21	13	62
Manager	1	2	1	1	5
Manufacturing Director	2	2	4	2	10
Research Director	0	1	1	0	2
Research Scientist	13	10	15	9	47
Sales Executive	16	9	18	14	57
Sales Representative	7	10	9	7	33
Total	66	46	73	52	237

Attrition by Age

