

Credit Card Transaction Report

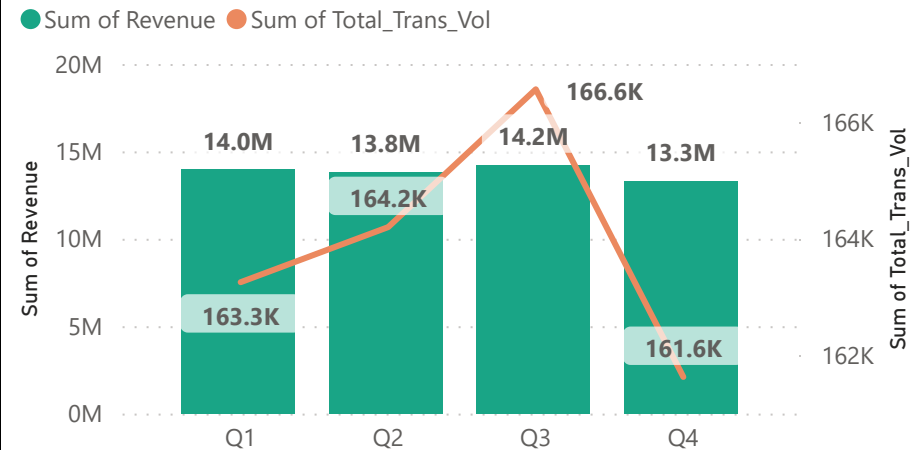
Interest Earned
7.84M

Revenue
55M

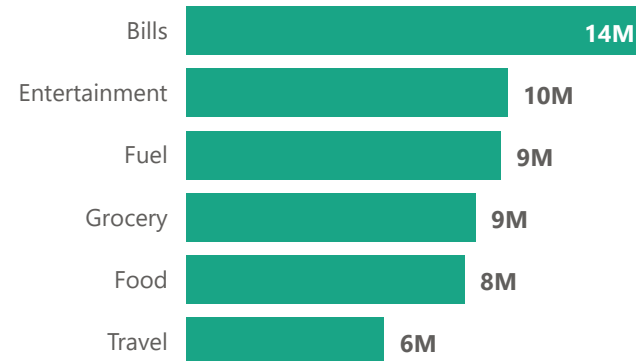
Total Transaction Amt
45M

Transaction Count
656K

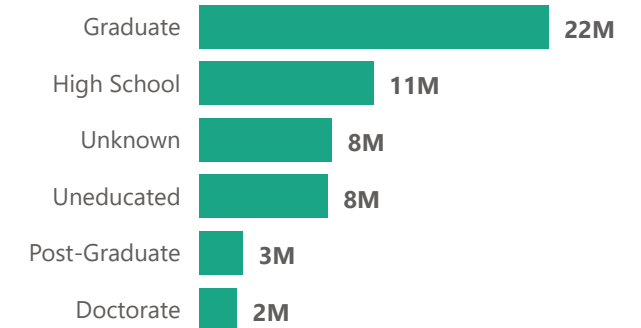
QTR Revenue and total transaction count



Revenue by Job




Revenue by Education level

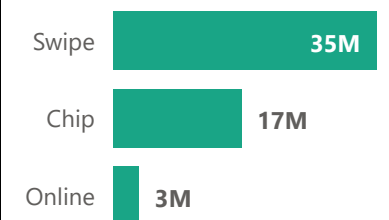


Week_Start_Date

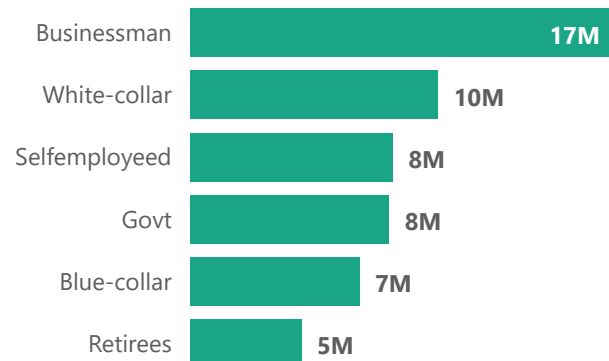
All




Revenue by Use Chip



Revenue by Expenditure Type



Revenue by Card category



Card_Category	Sum of Total_Trans_Amt	Sum of Revenue	Sum of Interest_Earned
Blue	36957875	4,61,39,397.74	64,95,887.74
Silver	4586746	55,86,332.28	8,12,081.28
Gold	2024078	24,54,072.16	3,73,784.16
Platinum	953314	11,35,608.05	1,61,629.05
Total	44522013	5,53,15,410.23	78,43,382.23

Credit Card Customer Report

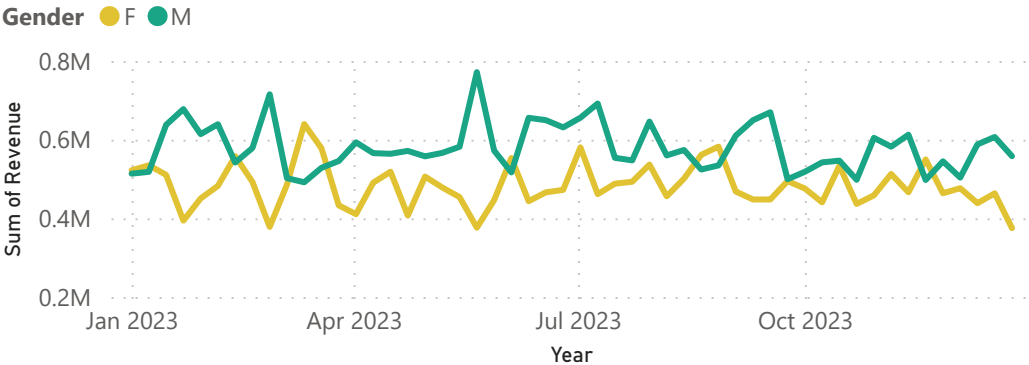
Interest Earned
7.84M

Income
576M

CSS
3.19

Revenue
55.32M

Sum of Revenue by Year, Month, Day and Gender

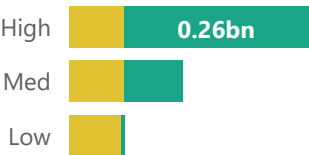


Customer_Job	Sum of Revenue	Sum of Interest_Earned	Sum of Income
Blue-collar	69,04,278.57	9,52,800.57	72262158
Businessman	1,73,87,832.31	25,39,390.31	186959919
Govt	81,11,701.37	11,60,016.37	88773989
Retirees	45,35,184.24	6,30,359.24	48675030
Selfemployeed	82,61,757.81	11,19,741.81	75313288
White-collar	1,01,14,655.93	14,41,073.93	103930055
Total	5,53,15,410.23	78,43,382.23	575914439


Low 3.99K Med 3.15K High 2.97K

M 30.22M F 25.09M

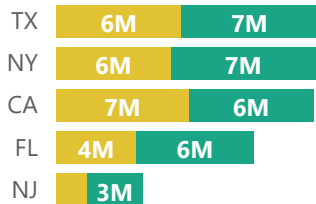
Revenue by Expenditure Type




Revenue by Martital Status



Top 5 States



Revenue by Age Group

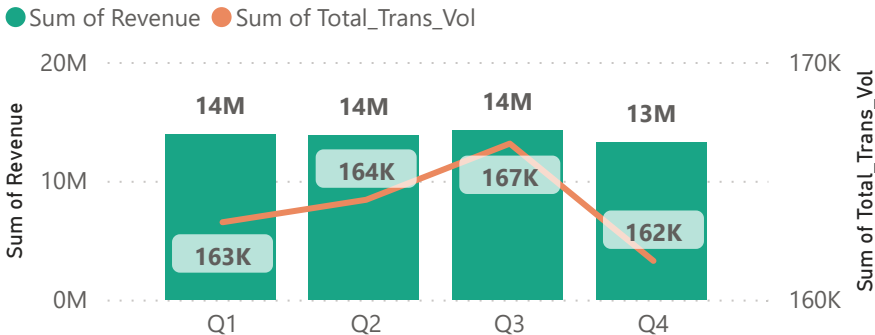


Week_Start_Date

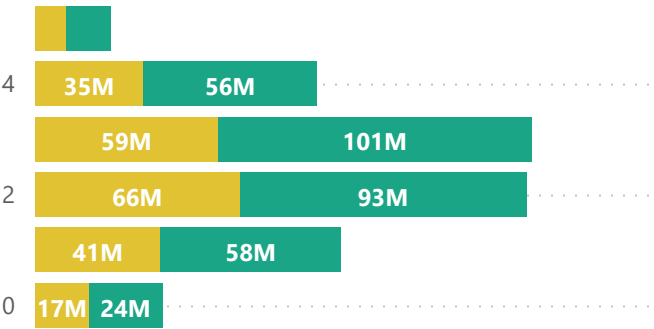
All

Q2 2.54K Q3 2.54K Q1 2.53K Q4 2.50K

QTR Revenue and total transaction count



Revenue by Dependent Count



Revenue by Education

