



TOTAL CONFIRMED



TOTAL DEATHS



NEW CONFIRMED



NEW DEATHS



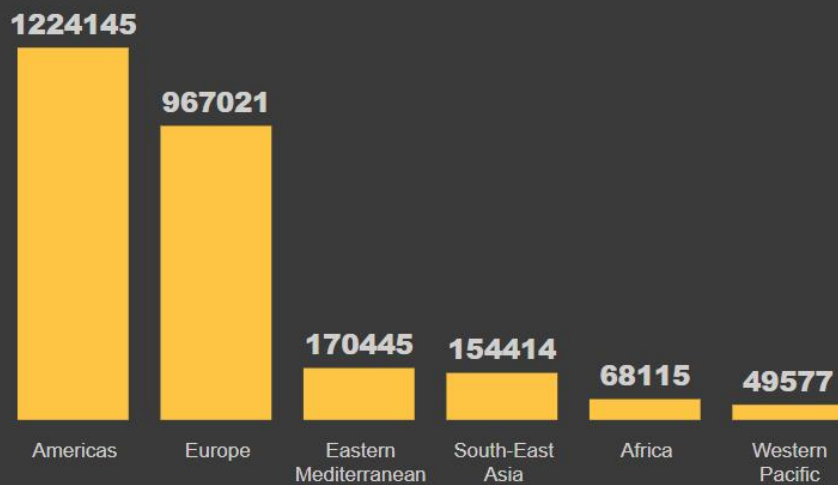
TOP 5 COUNTRIES WITH THE HIGHEST CONFIRMED CASES




TOP 5 COUNTRIES WITH HIGHEST DEATHS

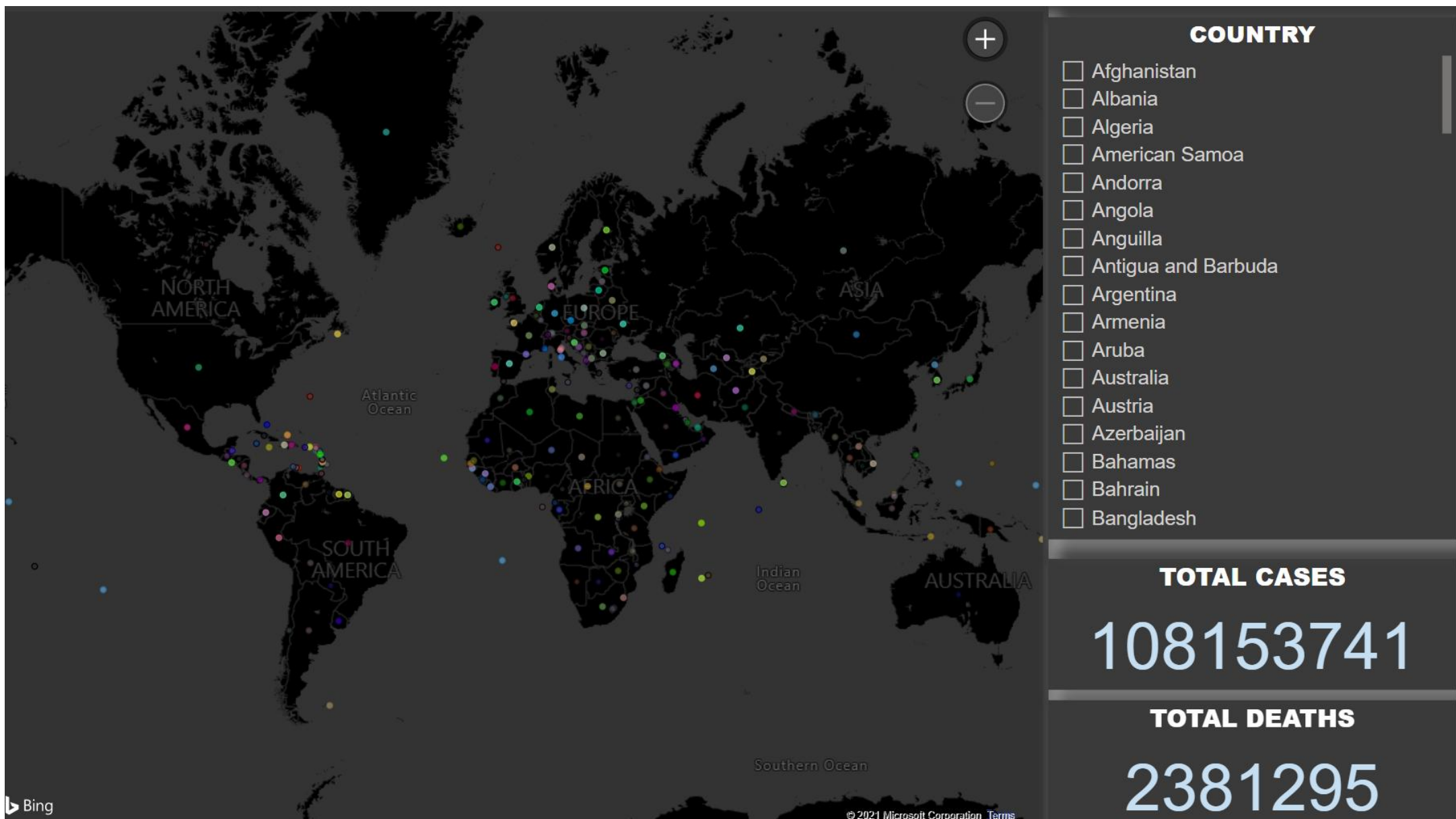


NEW CASES REPORTED IN LAST 7 DAYS (WHO REGIONS)



TOP TRANSMISSION CRITERIAS





STATE

- ☐ WB
- ☐ UP
- ☐ UK
- ☐ TR
- ☐ TN
- ☐ TG
- ☐ SK
- ☐ RJ
- ☐ PY
- ☐ PB
- ☐ OR
- ☐ NL
- ☐ MZ
- ☐ MP
- ☐ MN
- ☐ ML
- ☐ MH
- ☐ LD
- ☐ Ladakh
- ☐ KL
- ☐ KA
- ☐ JK
- ☐ JH
- ☐ HR
- ☐ HP
- ☐ GJ
- ☐ GA



CONFIRMED CASES

10963394

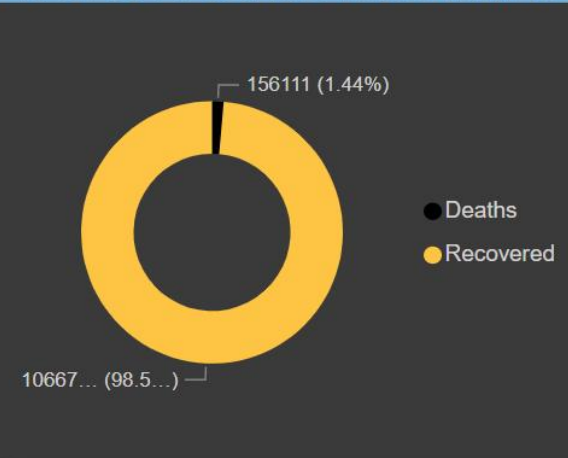
TOTAL DEATHS

156111

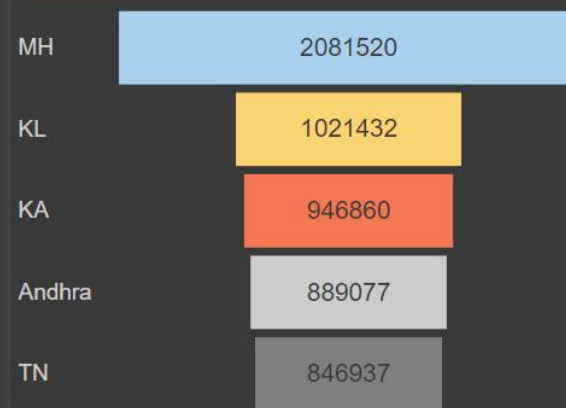
RECOVERED CASES

10667741

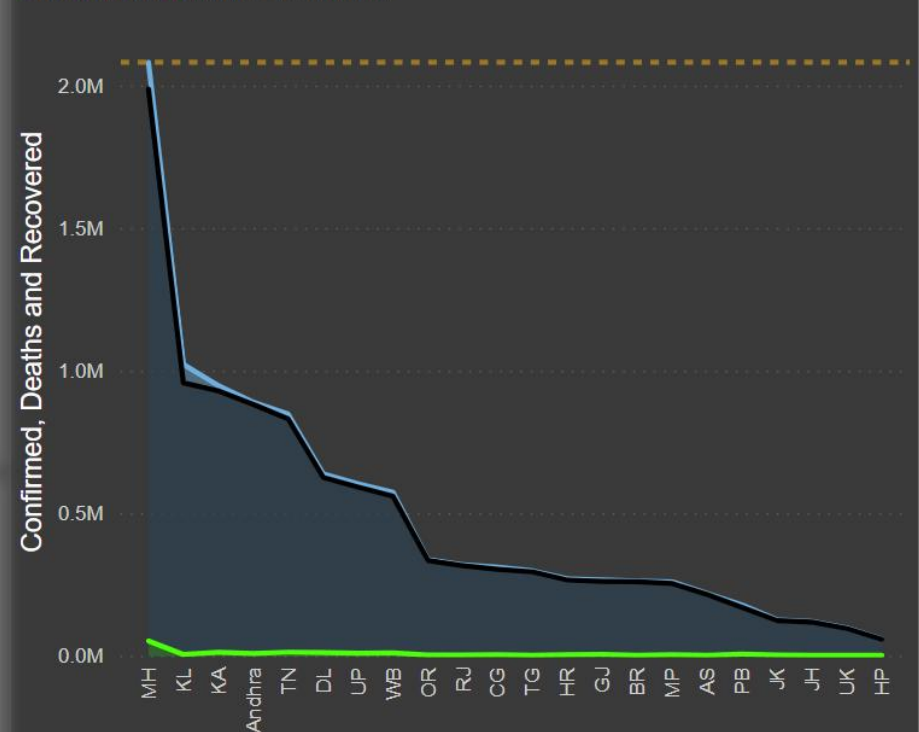
% OF DEATHS AND RECOVERIES



5 HIGHEST AFFECTED STATES



Confirmed Deaths Recovered



State/UT

POSITIVE RATE



STRINGENCY INDEX

location ● India



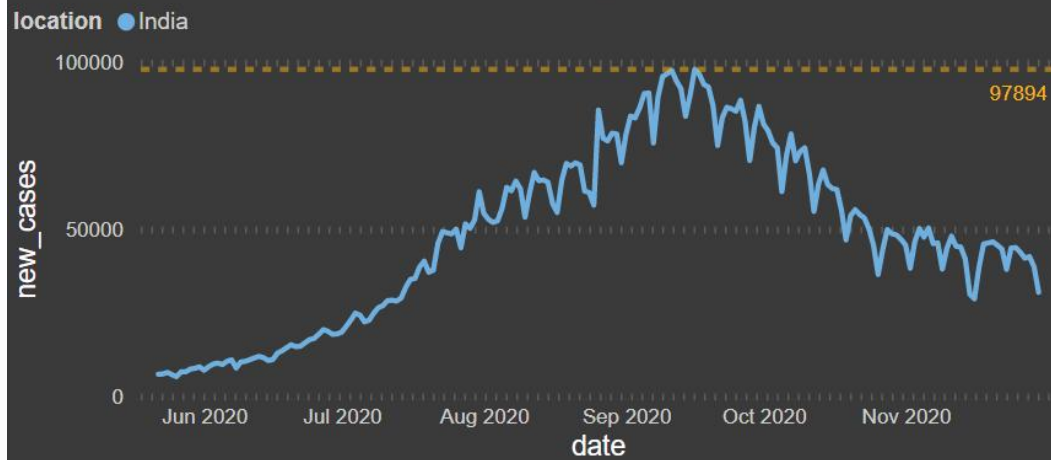
DATE

5/22/2020

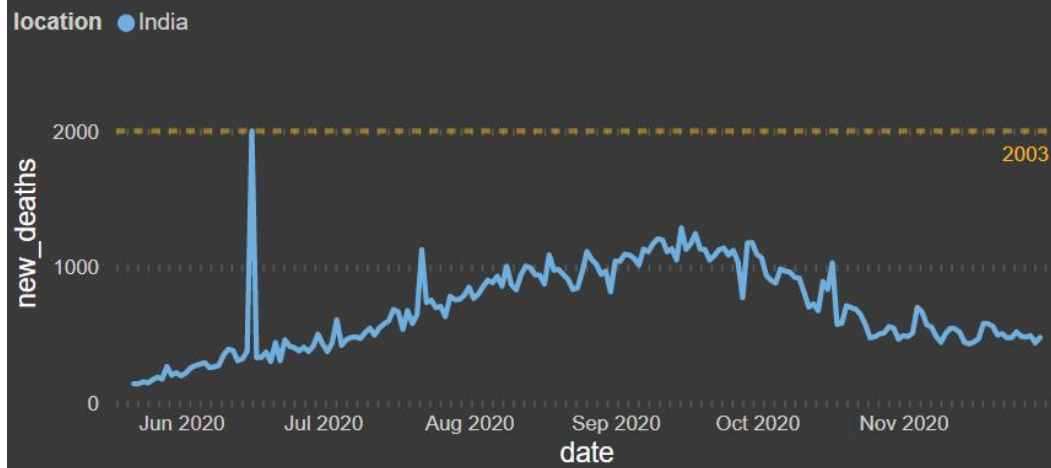
11/30/2020

date	aged_65_older	aged_70_older	median_age	life_expectancy	population	diabetes_prevalence	human_development_index
22 May 2020	5.99	3.41	28.20	69.66	1380004385	10.39	0.65
23 May 2020	5.99	3.41	28.20	69.66	1380004385	10.39	0.65
24 May 2020	5.99	3.41	28.20	69.66	1380004385	10.39	0.65
25 May 2020	5.99	3.41	28.20	69.66	1380004385	10.39	0.65
26 May 2020	5.99	3.41	28.20	69.66	1380004385	10.39	0.65
27 May 2020	5.99	3.41	28.20	69.66	1380004385	10.39	0.65
28 May 2020	5.99	3.41	28.20	69.66	1380004385	10.39	0.65
29 May 2020	5.99	3.41	28.20	69.66	1380004385	10.39	0.65
30 May 2020	5.99	3.41	28.20	69.66	1380004385	10.39	0.65
31 May 2020	5.99	3.41	28.20	69.66	1380004385	10.39	0.65
01 June 2020	5.99	3.41	28.20	69.66	1380004385	10.39	0.65
02 June 2020	5.99	3.41	28.20	69.66	1380004385	10.39	0.65
03 June 2020	5.99	3.41	28.20	69.66	1380004385	10.39	0.65
04 June 2020	5.99	3.41	28.20	69.66	1380004385	10.39	0.65
Total	1,155.88	658.90		13,444.38	266340846305	2,005.27	124.48

New cases by date



New deaths by date



DATE

5/22/2020

11/30/2020

Total cases by date

