

SALES TRANSACTION REPORT

category

payment_method

Pilih rentang tanggal

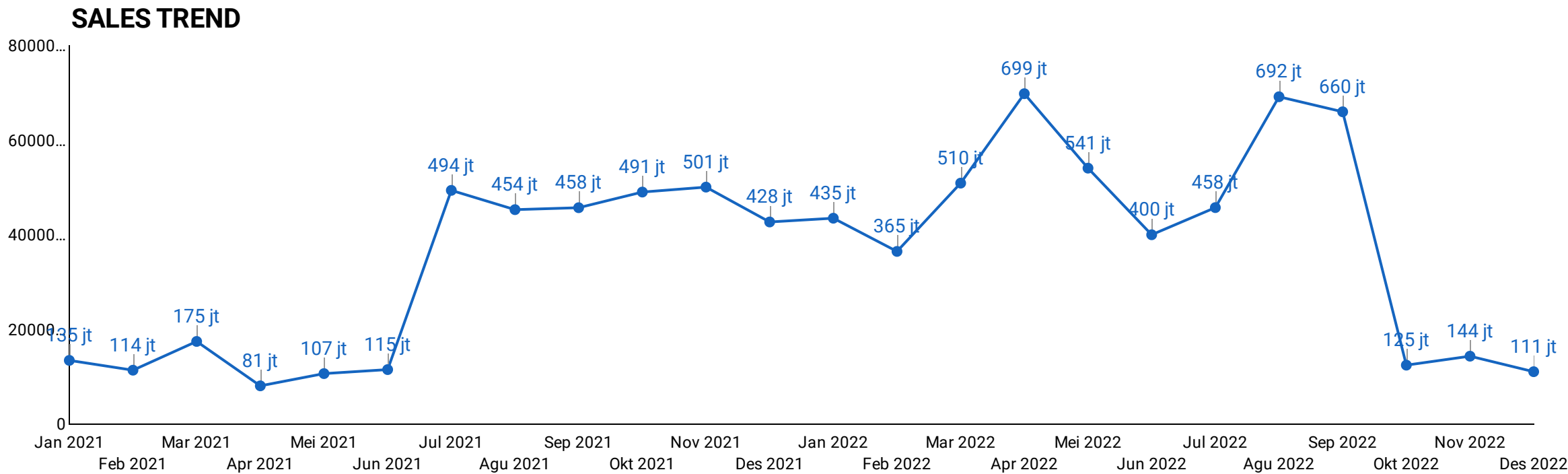
Revenue
\$8,69 M

Profit
\$2,03 M

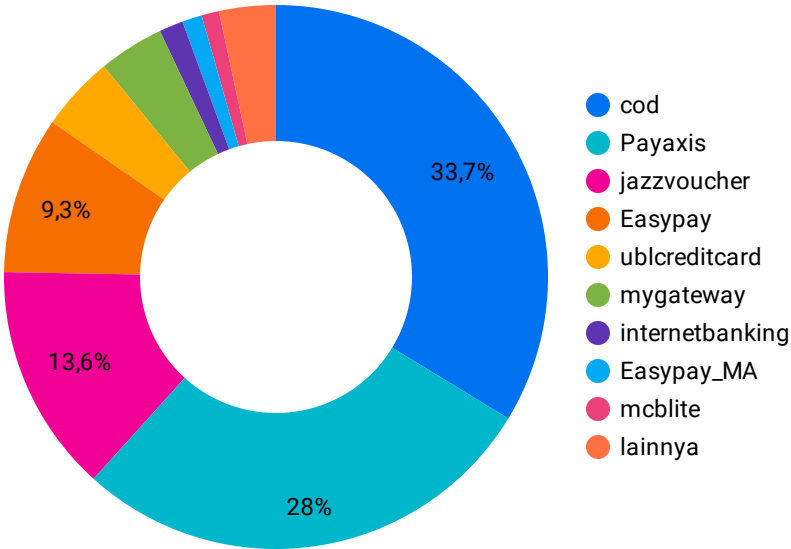
Customer
4,0 rb

Discount
\$33,83 jt

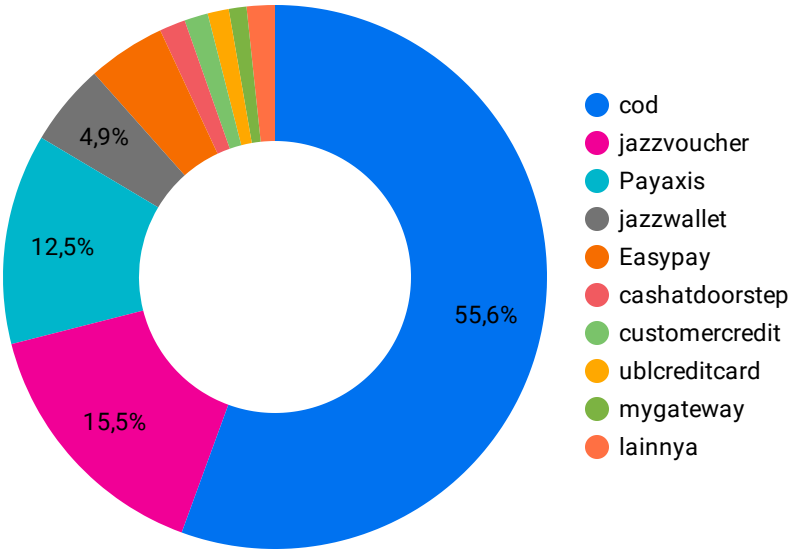
Products Quantity
13,6 rb



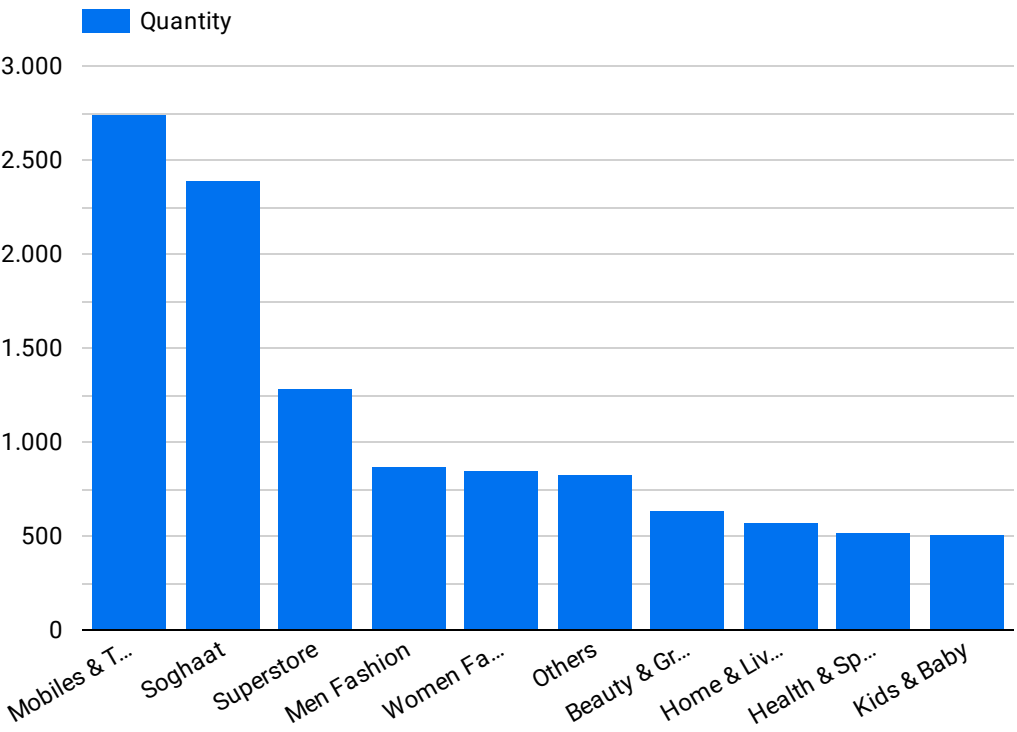
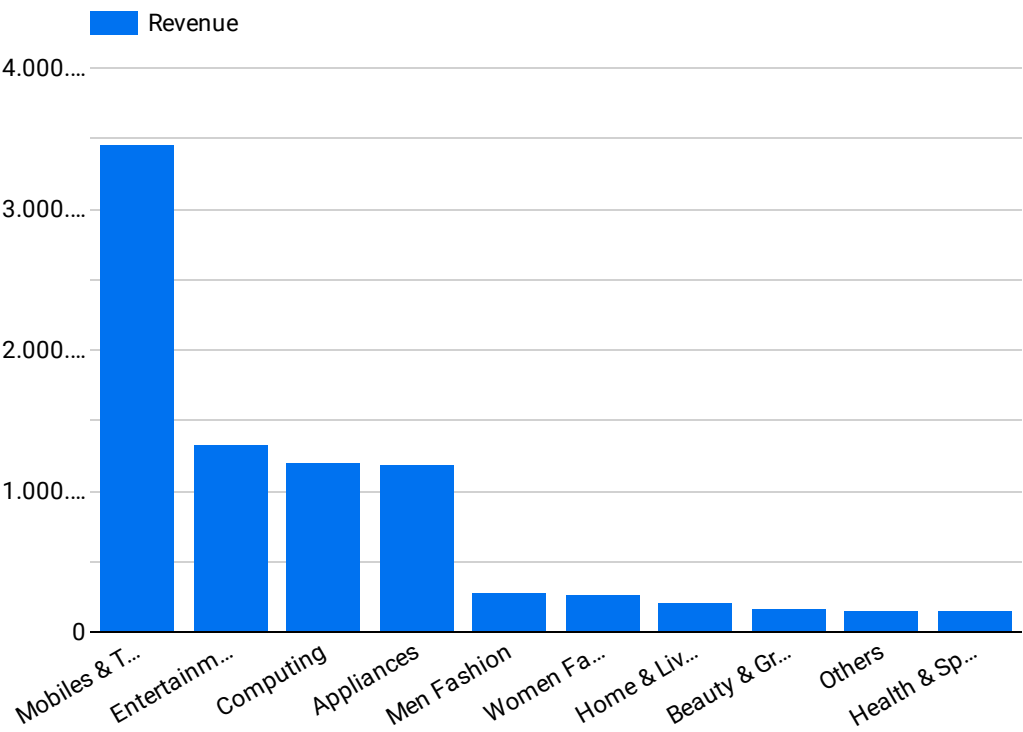
PAYMENT METHOD by REVENUE



PAYMENT METHOD by QUANTITY



CATEGORY PRODUCTS



SUMMARY OF CUSTOMER AND PRODUCT

	Customer	Revenue ▾	Profit	Quantity	Discount
1.	C206125L	520.122.250	66.519.620	1.010	0
2.	C460487L	518.752.000	66.120.000	1.000	0
3.	C378684L	122.152.408	31.572.474	33	0
4.	C492850L	114.752.710	29.353.162	47	440.800
5.	C374672L	109.412.998	26.888.858	71	0
6.	C200115L	102.398.478	24.867.442	33	0
7.	C781213L	86.534.202	20.157.146	36	0
8.	C862627L	76.320.750	11.449.200	25	0
9.	C873525L	74.238.840	8.166.400	20	0
10.	C215074L	73.783.482	19.468.338	35	760.101

	Product	Revenue ▾	Profit	Quantity	Discount
1.	IDROID_BALRX7...	1.037.504.0...	132.240.0...	2.000	0
2.	samsungGALA...	188.106.238	21.687.360	41	440.800
3.	MACBOOK PRO ...	177.190.000	63.788.400	13	0
4.	iphone_7-128G...	130.456.732	16.720.356	23	58.000
5.	Apple iPhone 6...	129.997.720	24.619.608	26	0
6.	iphone_7-128G...	118.927.086	20.374.704	21	0
7.	samsung_K600...	103.887.280	27.815.640	20	0
8.	GMZV_PS4 Pro ...	91.685.240	13.739.040	30	0
9.	infinix_Zero 4-G...	89.374.114	11.619.140	67	0
10.	samsung_galax...	88.044.000	27.329.600	16	0