

Candidate: **Isma rianto**

Course/Test: **codeigniter Test**

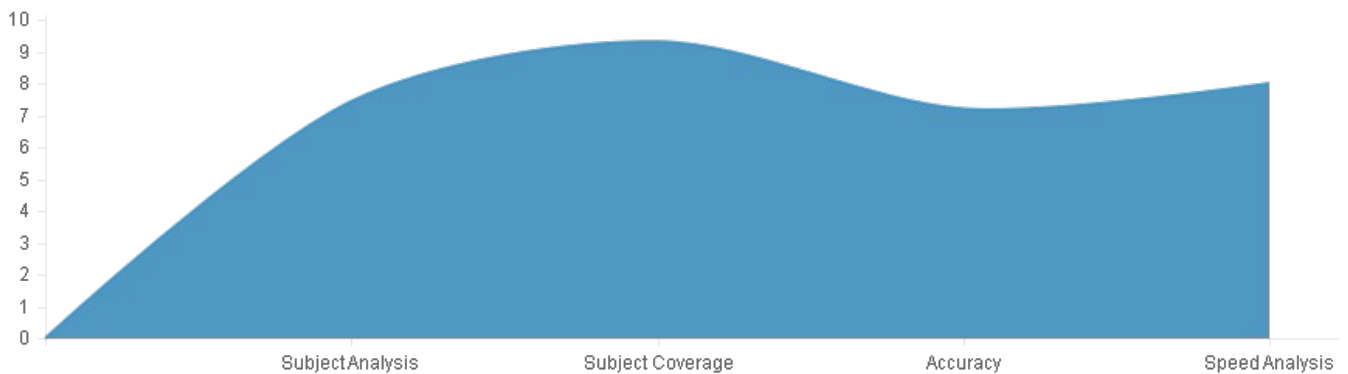
Transcript Id: **116921**

Test Date: **Friday, Sep 14, 2018**

## Overall Score

This section explains how a candidate has fared in his test. It gives you a panoramic view of candidate's knowledge on the subject for which he/she has been tested.

Isma rianto has achieved overall score 7 out of 10. Good performance in this Test.



▼7.428571  
Subject Analysis

▼9.31  
Subject Coverage

▼7.2  
Accuracy

▲8  
Speed Analysis

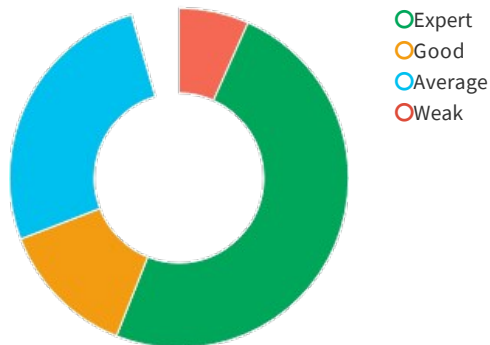
## Subject Analysis

Using subject Analysis report you can judge how well candidate understands various aspects of the subject as in this section topic wise analysis of test takers ability has been explained using different colored bands.

Topics	SCORE BAR	Score	GRADE
Application architecture	<div><div></div></div>	70%	Average
MVC framework	<div><div></div></div>	62%	Average
functional specification	<div><div></div></div>	80%	Good
Optimization content	<div><div></div></div>	50%	Weak
Learning — Variables, Conditionals, and	<div><div></div></div>	100%	Expert
Error handling	<div><div></div></div>	100%	Expert
Filtering and Analyzing Your Data	<div><div></div></div>	60%	Average

## Subject Coverage

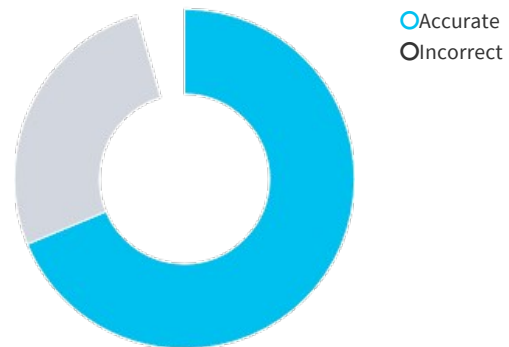
This section gives you an overview of how well the candidate knows his subject, use this pie diagram to evaluate candidates knowledge topic wise, if you see large proportion of green and blue color in this diagram then this means that the candidate has good knowledge of the subject and should be hired for the job.



Hover on Chart to see Values

## Accuracy

This section has been designed to give you a ratio of no. of questions attempted vs. No. of correct answers.  
100% accuracy means all the attempted questions are right



Hover on Chart to see Values

## Speed Analysis

This section has been designed to judge the speed of the test taker and it has been calculated as No of question solved Vs time taken to solve them.  
Ideally 60 sec have been allotted for each question, the results for speed has been shown as



Above 60 Sec. per question - **Slow**

About 60 Sec. per question - **Average**

46 to 58 Sec. per question - **Fast**

Below 45 Sec. per question - **Very Fast**

## Accuracy Vs Speed Analysis

Using information provided in this section you can judge if the candidate is suitable for time sensitive jobs where deadlines are mandatory, this section gives you an insight of how well and quickly the candidate understands, comprehends and processes the given piece of information and how correctly he answers the questions.



There are 5 Levels of work speed **Very Slow, Below Average, Average, Above Average and Very Fast**

Isma riantoat an average has exhibited "**Above Average**" speed in reading, Understanding and answering te questing in the test.