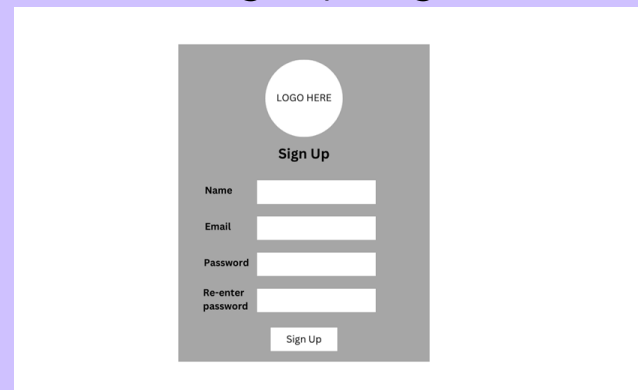


✦ SMART TOURIST GUIDE IN EAS COAST MALAYSIA ✦

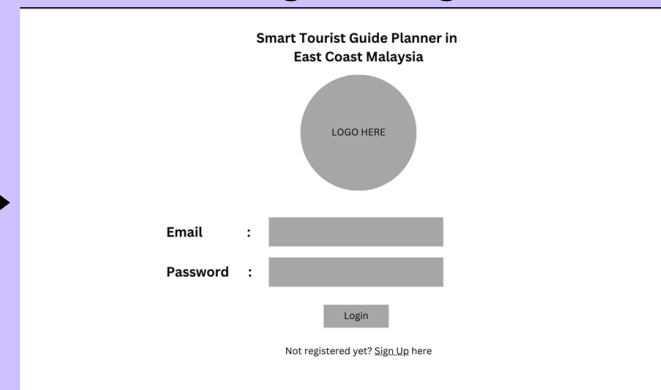
Sign up Page



A sign-up form with a circular logo placeholder at the top. Below it is the title "Sign Up". The form contains four input fields: "Name", "Email", "Password", and "Re-enter password". A "Sign Up" button is located at the bottom right of the form.

* In Sign Up page, user can register their account to STGP system. User needs to fill in their name, email, password and re-enter password followed by clicking the “Sign Up” button to proceed the registration.

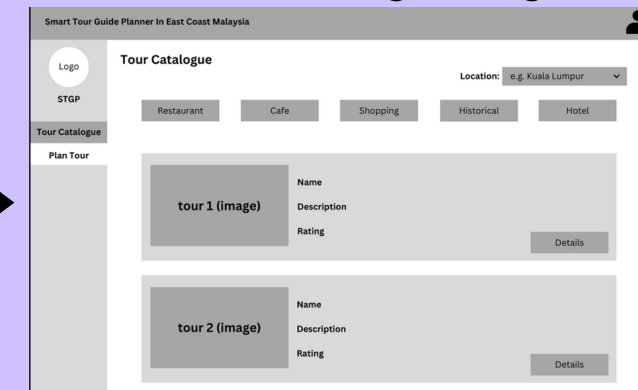
Sign In Page



A sign-in form with a circular logo placeholder at the top. Below it is the title "Smart Tourist Guide Planner in East Coast Malaysia". The form contains two input fields: "Email" and "Password". A "Login" button is located below the password field. At the bottom, there is a link: "Not registered yet? Sign Up here".

* In Sign In page, user can enter their email and password, followed by clicking “Login” button to access STGP system. If the user does not have account registered yet, they can click “Sign Up” button to register.

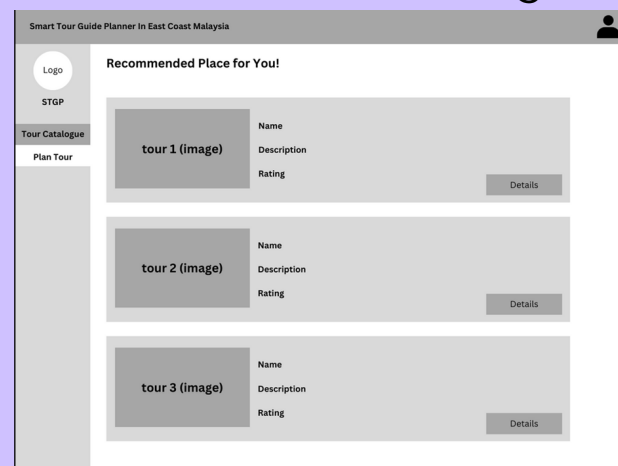
Tour Catalogue Page



A tour catalogue page with a header bar containing a logo, the title "Smart Tour Guide Planner in East Coast Malaysia", and a user icon. Below the header is a sidebar with "STGP", "Tour Catalogue", and "Plan Tour". The main area shows a "Tour Catalogue" section with a location filter (e.g., Kuala Lumpur) and category buttons (Restaurant, Cafe, Shopping, Historical, Hotel). Below these are two tour cards, each with an image placeholder, name, description, rating, and a "Details" button.

* Once logged in, user will view Tour Catalogue page. In this page, user can filter the catalogue to specify their desired tour based on selected categories. User also can read the details of each tour by clicking “Details” button to go to the selected Tour Details page.

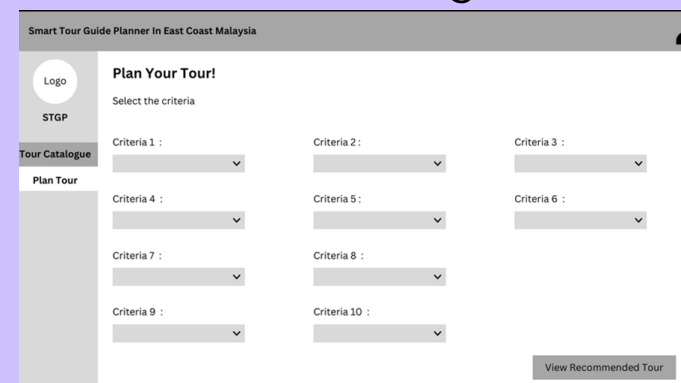
Recommended Tour Page



A recommended tour page with a header bar containing a logo, the title "Smart Tour Guide Planner in East Coast Malaysia", and a user icon. Below the header is a sidebar with "STGP", "Tour Catalogue", and "Plan Tour". The main area shows a "Recommended Place for You!" section with three tour cards, each with an image placeholder, name, description, rating, and a "Details" button.

* Recommended Tour page is where user can view the result of recommended tours based on selected criterias in Plan Tour page. User can also view the details of each tour by clicking “Details” button

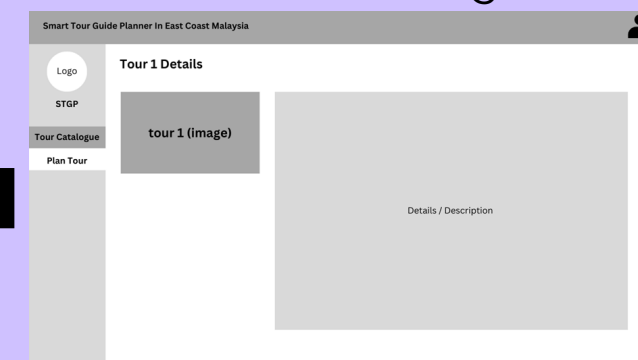
Plan Tour Page



A plan tour page with a header bar containing a logo, the title "Smart Tour Guide Planner in East Coast Malaysia", and a user icon. Below the header is a sidebar with "STGP", "Tour Catalogue", and "Plan Tour". The main area shows a "Plan Your Tour!" section with a "Select the criteria" label and ten criteria dropdown menus (Criteria 1 to 10). A "View Recommended Tour" button is located at the bottom right.

* In Plan Tour page, user can plan their tour by selecting the criterias followed by clicking “View Recommended Tour” button. STGP will process the selection and recommends user suitable tours. Results will be shown in Recommended Tour page.

Tour Details Page



A tour details page with a header bar containing a logo, the title "Smart Tour Guide Planner in East Coast Malaysia", and a user icon. Below the header is a sidebar with "STGP", "Tour Catalogue", and "Plan Tour". The main area shows a "Tour 1 Details" section with a tour image placeholder and a large area for "Details / Description".

* In Tour Details Page is where user can read the details/description of the selected tour.