

FITWITHME - FITNESS & WORKOUT APP UI IN REACT NATIVE V1.2

Fabulous UI in React Native

Created: 30/10/2021
Last Update: 23/08/2022
By: [RenderCodeTechnology](#)
Profile:
www.codecanyon.net.com/user/rendercodetechnology
E-mail: rendercodetechnology@gmail.com

TABLE OF CONTENTS














- A. [Basic Information](#)
- B. [Directories & File Uses](#)
- C. [Still have a question?](#)
- D. [Contact US](#)

A) Basic Information

- **Environment Setup** - Please visit this link and setup Expo CLI <https://reactnative.dev/docs/environment-setup>
- **Run our app with Expo** - Open **rn-ChatApp** folder on your selected IDE (VSCode is Recommended). Then follow below step.
 - Run **npm install** command in terminal.
Note: If you get error in **npm install** then please try **npm install --legacy-peer-deps**.
 - Run **expo start** command in terminal.
 - After above command Expo start metro server and open webpage. In this webpage you get QR code. You can scan that QR Code in **Expo Client** App. Congratulation, Your app run successfully.
- For more detail please visit this link <https://docs.expo.io/workflow/expo-cli/>
- **Build & Release App**- <https://docs.expo.dev/build/introduction/>

B) Directories & File Uses

- **assets(Folder)** - Put all Static images & fonts in this folder

	.expo	29-10-2021 10:36	File folder	
	.expo-shared	29-10-2021 09:54	File folder	
	.vscode	18-10-2021 15:14	File folder	
	assets	29-10-2021 09:54	File folder	
	components	29-10-2021 09:54	File folder	
	constants	29-10-2021 09:54	File folder	
	screens	29-10-2021 09:54	File folder	
	.gitignore	26-10-1985 13:45	Text Document	1 KB
	App.js	18-10-2021 15:12	JavaScript File	3 KB
	app.json	29-10-2021 10:07	JSON File	1 KB
	babel.config.js	26-10-1985 13:45	JavaScript File	1 KB
	package.json	18-10-2021 12:01	JSON File	2 KB
	package-lock.json	18-10-2021 12:01	JSON File	370 KB

- **component(Folder)** - Contain Bottom navigation bar & other components in this folder.

.expo	29-10-2021 10:36	File folder	
.expo-shared	29-10-2021 09:54	File folder	
.vscode	18-10-2021 15:14	File folder	
assets	29-10-2021 09:54	File folder	
components	29-10-2021 09:54	File folder	
constants	29-10-2021 09:54	File folder	
screens	29-10-2021 09:54	File folder	
.gitignore	26-10-1985 13:45	Text Document	1 KB
App.js	18-10-2021 15:12	JavaScript File	3 KB
app.json	29-10-2021 10:07	JSON File	1 KB
babel.config.js	26-10-1985 13:45	JavaScript File	1 KB
package.json	18-10-2021 12:01	JSON File	2 KB
package-lock.json	18-10-2021 12:01	JSON File	370 KB

- **constant(Folder)** - Put common style file in this folder
- **screens(Folder)** - Contain all screens in this folder

.expo	29-10-2021 10:36	File folder	
.expo-shared	29-10-2021 09:54	File folder	
.vscode	18-10-2021 15:14	File folder	
assets	29-10-2021 09:54	File folder	
components	29-10-2021 09:54	File folder	
constants	29-10-2021 09:54	File folder	
screens	29-10-2021 09:54	File folder	
.gitignore	26-10-1985 13:45	Text Document	1 KB
App.js	18-10-2021 15:12	JavaScript File	3 KB
app.json	29-10-2021 10:07	JSON File	1 KB
babel.config.js	26-10-1985 13:45	JavaScript File	1 KB
package.json	18-10-2021 12:01	JSON File	2 KB
package-lock.json	18-10-2021 12:01	JSON File	370 KB

C) Still Have a Question?

Please mail us on rendercodetechnology@gmail.com

D) Contact US

If you have any kind of problem with this code then please mail us on rendercodetechnology@gmail.com

Once again, thank you so much for purchasing this item. As I said at the beginning, I'd be glad to help you if you have any questions relating to this item. No guarantees, but I'll do my best to assist. If you have a more general question relating to the application on Codecanyon, you might consider visiting the forums and asking your question in the "Item Discussion" section.



Take a moment to rate & review us

Thank you