

Editing a Isomer page that has a Data.gov.sg search view

Pre-requisites

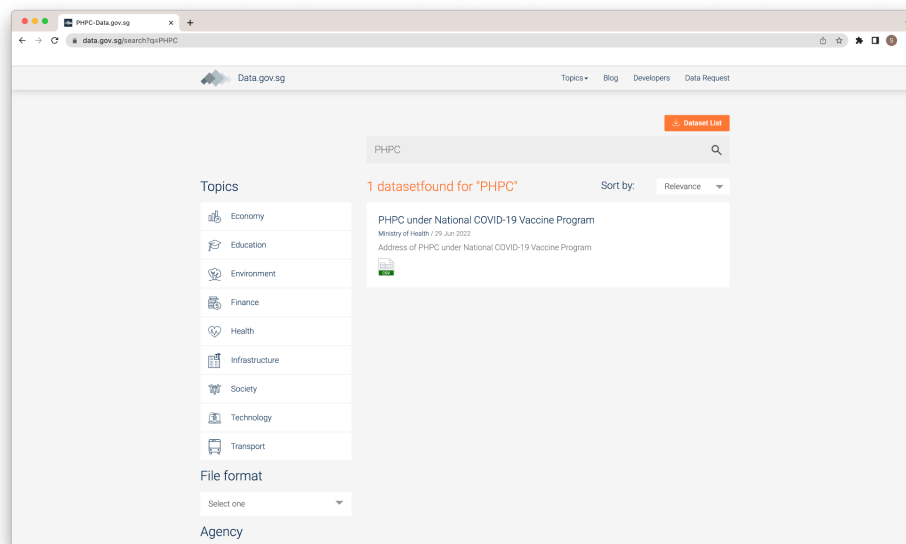
1. Your Isomer page has been configured with the datagov-search layout
2. You have the dataset readily available on Data.gov.sg
3. You understand GitHub
4. You are fully aware of what you are doing

Steps

1. Get the Dataset's `resource_id`

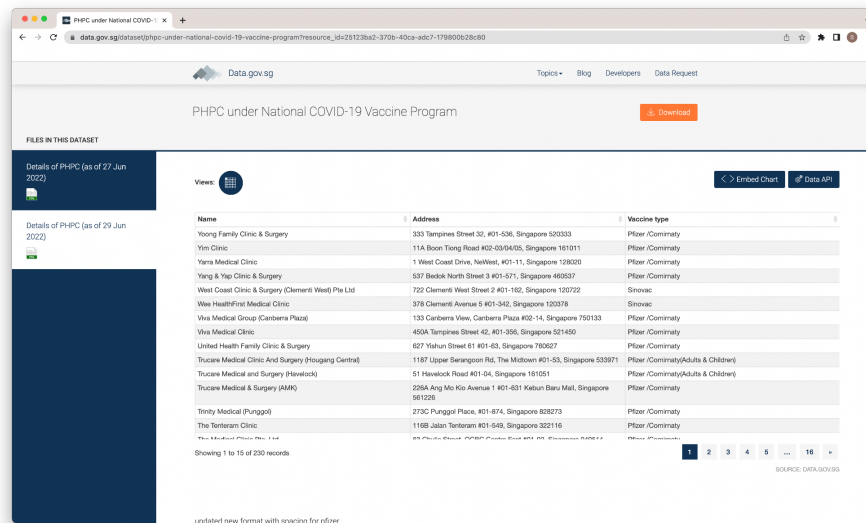
This step assumes that the dataset has been approved and is live on Data.gov.sg.

- a. The `resource_id` can be retrieved by searching the dataset on Data.gov.sg



Last updated: 4th July 2022

- b. Click on the dataset that you would want to populate your Isomer page with



The screenshot shows the Data.gov.sg interface for the dataset 'PHPC under National COVID-19 Vaccine Program'. The table contains the following data:

Name	Address	Vaccine type
Young Family Clinic & Surgery	333 Tampines Street 32, #01-536, Singapore 520333	Pfizer /Cominarty
Yim Clinic	11A Boon Tiong Road #02-03/04/05, Singapore 161011	Pfizer /Cominarty
Yara Medical Clinic	1 West Coast Drive, N/West, #01-11, Singapore 120020	Pfizer /Cominarty
Yang & Yap Clinic & Surgery	537 Bedok North Street 3 #01-571, Singapore 460537	Pfizer /Cominarty
West Coast Clinic & Surgery (Clementi West) Pte Ltd	722 Clementi West Street 2 #01-162, Singapore 120722	Sinovac
Wes HealthFirst Medical Clinic	378 Clementi Avenue 5 #01-342, Singapore 120378	Sinovac
Via Medical Group (Carberra Plaza)	132 Carberra View, Carberra Plaza #02-14, Singapore 750133	Pfizer /Cominarty
Via Medical Clinic	420A Tampines Street 42, #01-366, Singapore 521450	Pfizer /Cominarty
United Health Family Clinic & Surgery	627 Yuhua Street #1 #01-63, Singapore 760627	Pfizer /Cominarty
Trucare Medical Clinic And Surgery (Hougang Central)	1187 Upper Serangoon Rd, The Midtown #01-53, Singapore 533971	Pfizer /Cominarty(Adults & Children)
Trucare Medical and Surgery (Hawthick)	51 Hawthick Road #01-04, Singapore 161051	Pfizer /Cominarty(Adults & Children)
Trucare Medical & Surgery (AMK)	256A Ang Mo Kio Avenue 1 #01-631 Kabun Baru Mall, Singapore 861056	Pfizer /Cominarty
Trinity Medical (Punggol)	273C Punggol Place, #01-874, Singapore 828273	Pfizer /Cominarty
The Tentram Clinic	116B Jalan Tentram #01-649, Singapore 322116	Pfizer /Cominarty
The Medical Plaza Pte Ltd	67 Puchong Road, Puchong Road #01-01, Singapore 660671	Pfizer /Cominarty

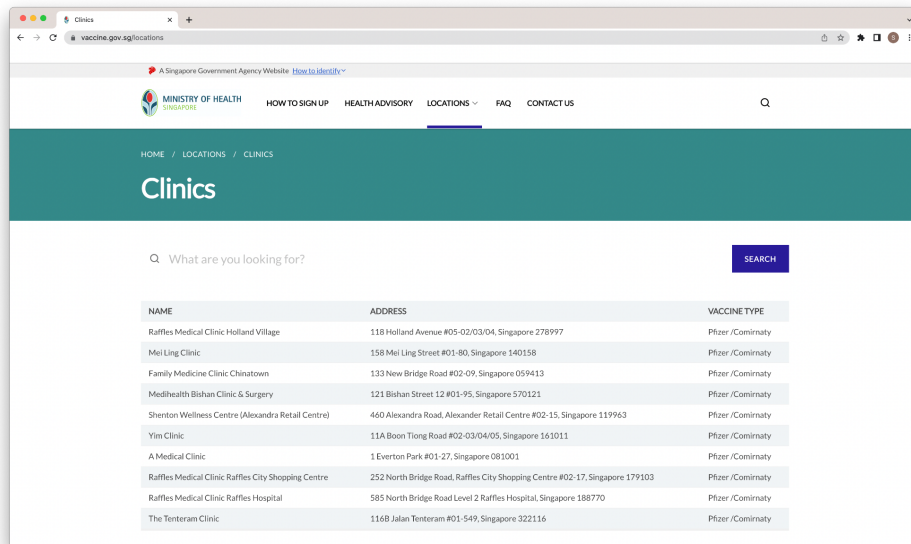
- c. Retrieve the `resource_id` from the URL
(In the example below it will be: **25123ba2-370b-40ca-adc7-179800b28c80**)

9-vaccine-program?resource_id=25123ba2-370b-40ca-adc7-179800b28c80

2. Locate the webpage on the GitHub page

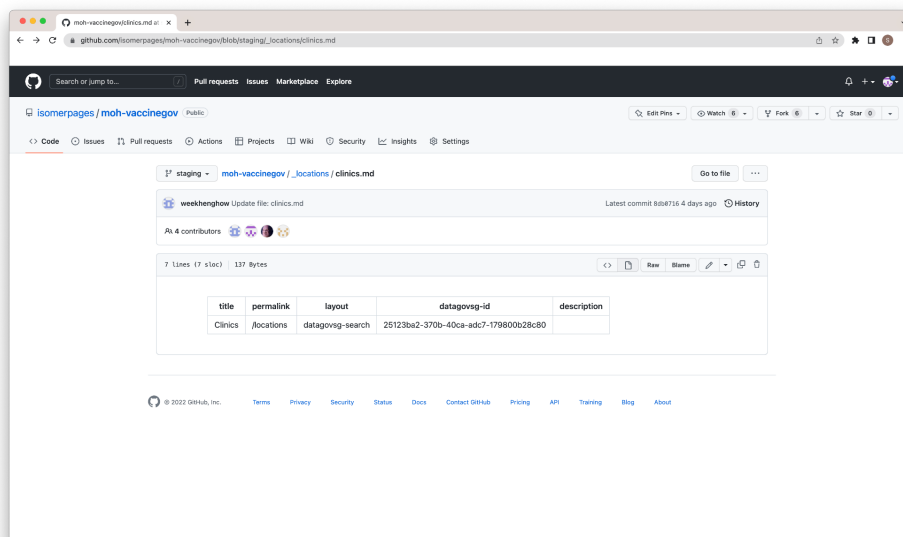
This part assumes that you know how GitHub works

- Take note of where you would want to use the Data.gov.sg dataset in (In the example below it will be in **vaccine.gov.sg > Locations > Clinics**)



NAME	ADDRESS	VACCINE TYPE
Raffles Medical Clinic Holland Village	118 Holland Avenue #05-02/03/04, Singapore 278997	Pfizer /Cominaty
Mei Ling Clinic	158 Mei Ling Street #01-80, Singapore 140158	Pfizer /Cominaty
Family Medicine Clinic Chinatown	133 New Bridge Road #02-09, Singapore 059413	Pfizer /Cominaty
Medihealth Bishan Clinic & Surgery	121 Bishan Street 12 #01-95, Singapore 570121	Pfizer /Cominaty
Shenton Wellness Centre (Alexandra Retail Centre)	460 Alexandra Road, Alexander Retail Centre #02-15, Singapore 119963	Pfizer /Cominaty
Yim Clinic	11A Boon Tiong Road #02-03/04/05, Singapore 161011	Pfizer /Cominaty
A Medical Clinic	1 Everton Park #01-27, Singapore 081001	Pfizer /Cominaty
Raffles Medical Clinic Raffles City Shopping Centre	252 North Bridge Road, Raffles City Shopping Centre #02-17, Singapore 179103	Pfizer /Cominaty
Raffles Medical Clinic Raffles Hospital	585 North Bridge Road Level 2 Raffles Hospital, Singapore 188770	Pfizer /Cominaty
The Tenteram Clinic	116B Jalan Tenteram #01-549, Singapore 322116	Pfizer /Cominaty

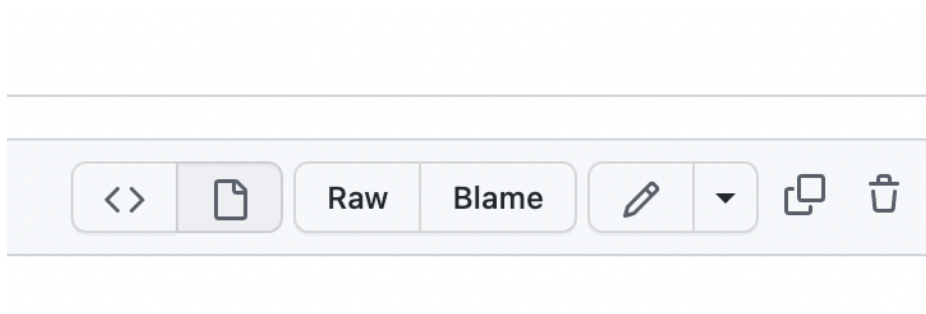
- Head over to your GitHub repository: **isomerpages/(repo name)** and locate the Markdown (.md) file that showcases the dataset.
(Following the example above it will be in **/_locations/clinics.md**)



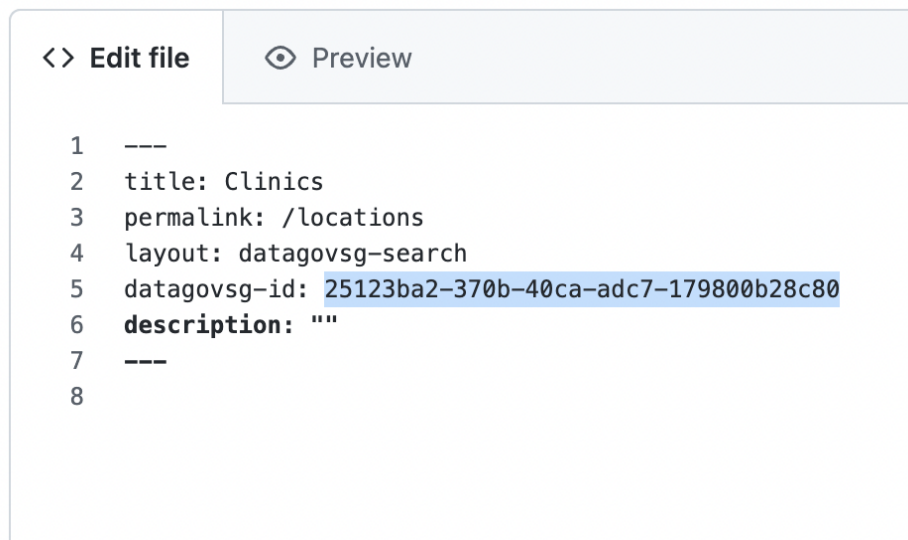
title	permalink	layout	datagovsg-id	description
Clinics	/locations	datagovsg-search	25123ba2-370b-40ca-adc7-179800b28c80	

3. Make the Edit

- a. Click on the **Pencil icon**

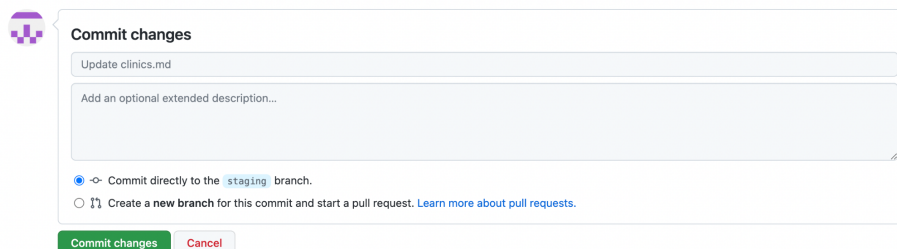


- b. Replace the `datagovsg-id` with the `resource_id` that you have retrieved from Step 1



- c. Once done, click **Commit Changes**.

⚠ This will trigger a change in the Staging site! Wait 1 to 2 minutes for the Staging site to show the updated dataset. You can access the Staging site through the CMS or directly if you know your staging site URL.



4. Verify, Make a PR and Merge for it to Go Live

Upon verifying on Staging that things are working as it should be, raise a PR and merge it just like how you would.

You may follow the guide here: <https://guide.isomer.gov.sg/guide/publish-your-changes>

Any questions?

Drop us an email at support@isomer.gov.sg for us to help you out on this.