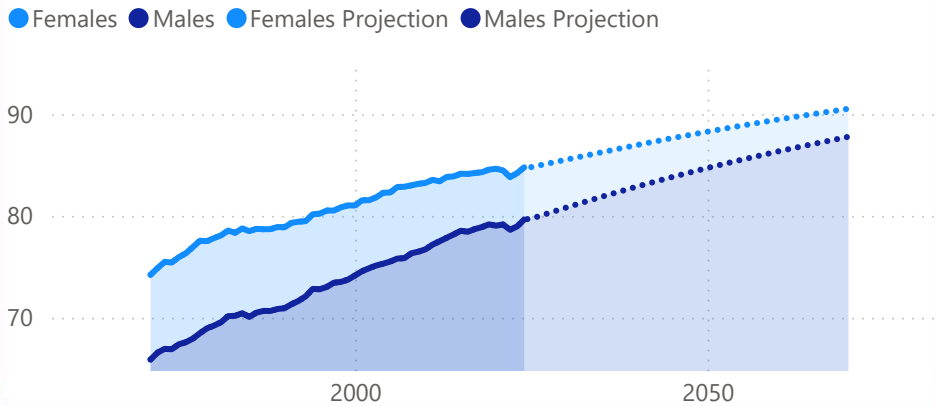


Life Expectancy in Finland: Trends, Gender Gaps, and Regional Insights

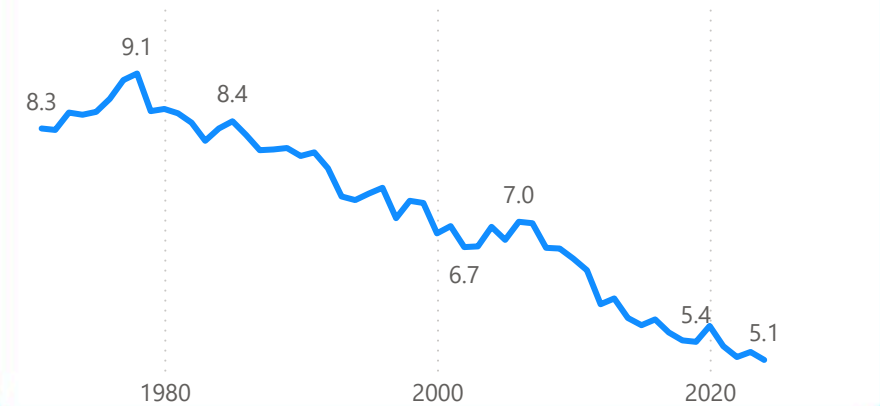
Average Life Expectancy	Gender Gap	Projected LE (2070)	LE Improvement Rate (5...	Highest LE Region	Lowest LE Region
82.20	5.12	89.14	0.32 %	ÅLAND	Kainuu

Region	Avg LE	Gender Gap
ÅLAND	83.73	4.72
Ostrobothnia	83.12	4.54
Central Ostrobothnia	82.22	3.40
Uusimaa	82.15	4.72
Southwest Finland	81.98	5.23
Kanta-Häme	81.84	4.93
Pirkanmaa	81.84	5.20
North Ostrobothnia	81.77	5.01
South Karelia	81.45	6.23
Central Finland	81.43	5.96
South Ostrobothnia	81.16	4.94
North Savo	81.07	5.87
North Karelia	80.94	6.15
Lapland	80.84	4.70
Päijät-Häme	80.84	5.28
Kymenlaakso	80.82	6.26
South Savo	80.69	5.47
Satakunta	80.67	5.87
Kainuu	80.18	6.32

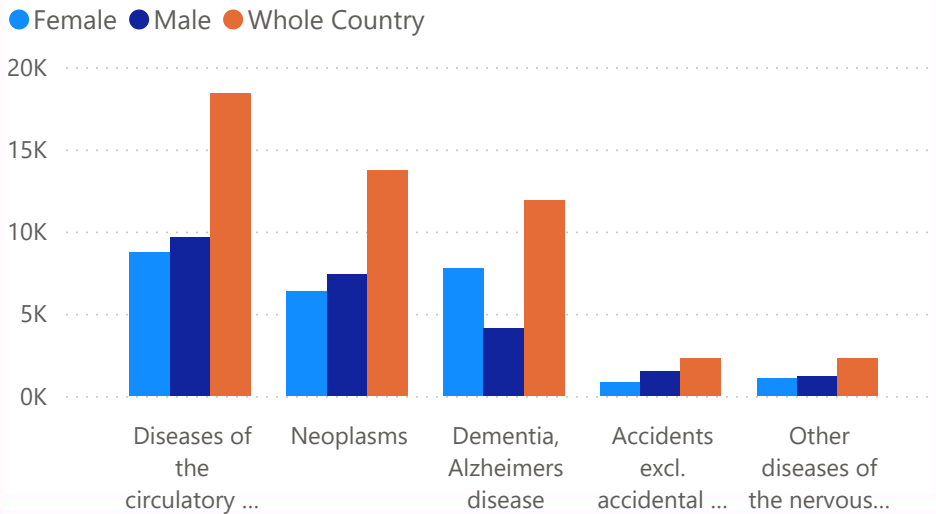
Life Expectancy Trend and Projection Forecast



Gender Trend Over time (1971 -Current)



Top Causes of Death



Death Occurrence by Month

