

# BANK LOAN REPORT | SUMMARY



Summary

Overview

Detail

States

All

Grade

All

Purpose

All

Total Loan Application

38.6K

MTD

4.3K

MoM

6.9%

Total Funded Amount

\$435.8M

MTD

\$54.0M

MoM

13.0%

Total Amount Received

\$473.1M

MTD

58.1M

MoM

15.8%

Average Interest Rate

12.0%

MTD

12.4%

MoM

3.5%

Average DTI

13.3%

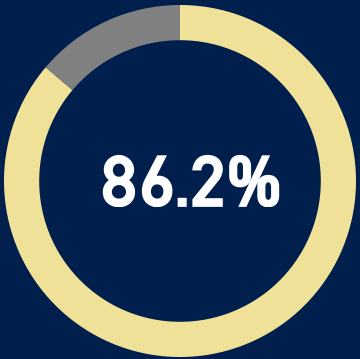
MTD

13.7%

MoM

2.7%

GOOD LOAN ISSUED



good loan received amount

\$435.8M

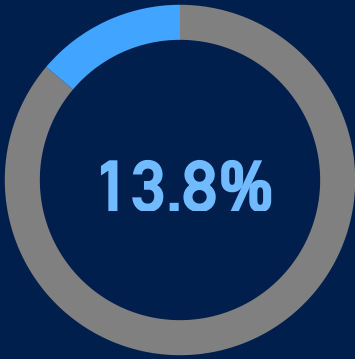
good loan funded amount

\$370.2M

good loan application

33.2K

BAD LOAN ISSUED



bad loan received amount

\$37.3M

Bad loan funded amount

\$65.5M

bad loan application

5.3K

LOAN STATUS

loan_status	Total loan Application	Total Funded Amount	Total Amount Recived	MTD Funded Amount	MTD Amount Received	Avg Interest Rate	Average dti
Fully Paid	32145	\$35,13,58,350	\$41,15,86,256	\$4,13,02,025	47815851	11.64%	13.17%
Charged Off	5333	\$6,55,32,225	\$3,72,84,763	\$87,32,775	5324211	13.88%	14.00%
Current	1098	\$1,88,66,500	\$2,41,99,914	\$39,46,625	4934318	15.10%	14.72%
Total	38576	\$43,57,57,075	\$47,30,70,933	\$5,39,81,425	58074380	12.05%	13.33%

# BANK LOAN REPORT | OVERVIEW



Summary

Overview

Detail

Select Measure

Total loan App...

States

All

Grade

All

Good VS Bad Loan

All

Total Loan Application

38.6K

MTD

4.3K

MoM

6.9%

Total Funded Amount

\$435.8M

MTD

\$54.0M

MoM

13.0%

Total Amount Received

\$473.1M

MTD

58.1M

MoM

15.8%

Average Interest Rate

12.0%

MTD

12.4%

MoM

3.5%

Average DTI

13.3%

MTD

13.7%

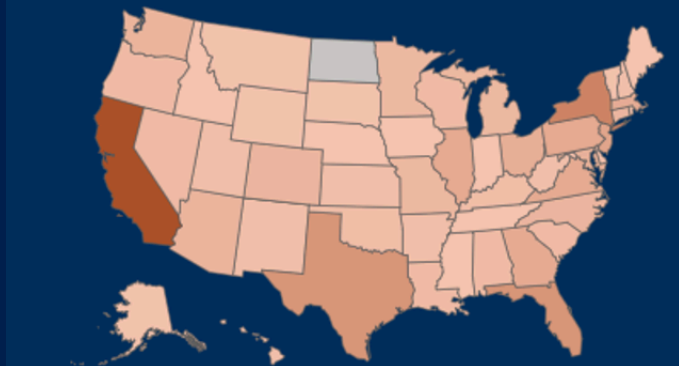
MoM

2.7%

Total Loan Applications by Month

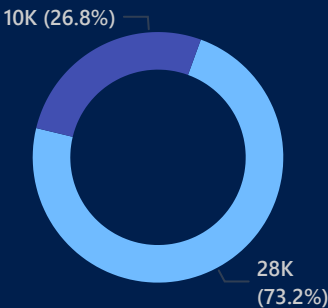


Total Loan Applications by State

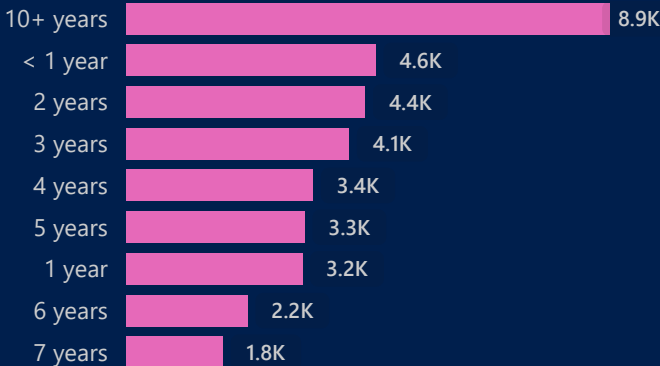


Total loan Application by term

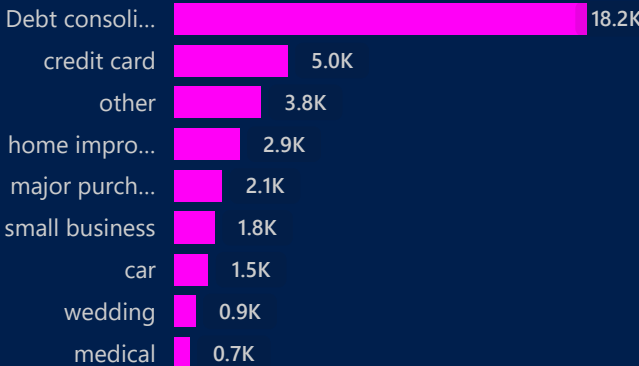
36 months 60 months



Total loan Application by Employee Length



Total loan Application by purpose



Total loan Application by Home Ownership





# BANK LOAN REPORT | OVERVIEW

Summary

Overview

Detail

## States

All

## Grade

All

## Good VS Bad Loan

All

Total Loan Application		Total Funded Amount		Total Amount Received		Average Interest Rate		Average DTI	
38.6K		\$435.8M		\$473.1M		12.0%		13.3%	
MTD	MoM	MTD	MoM	MTD	MoM	MTD	MoM	MTD	MoM
4.3K	6.9%	\$54.0M	13.0%	58.1M	15.8%	12.4%	3.5%	13.7%	2.7%

ID	Purpose	Home Ownership	Grade	Sub Grade	Issue Date	Funded Amount	Interest rate	Installment	Amount Recived
61390	credit card	MORTGAGE	A	A5	10 February 2021	\$4,000	0.08	125.13	\$4,452
67503	Debt consolidation	MORTGAGE	A	A4	09 October 2021	\$10,000	0.09	316.11	\$11,280
68163	small business	MORTGAGE	A	A3	10 February 2021	\$3,000	0.07	92.82	\$3,342
68381	Debt consolidation	RENT	A	A5	08 March 2021	\$6,625	0.09	209.54	\$7,542
69001	credit card	MORTGAGE	A	A5	09 September 2021	\$15,000	0.09	476.58	\$17,136
69251	other	MORTGAGE	A	A3	08 May 2021	\$6,000	0.08	188.02	\$6,784
69828	other	OWN	A	A5	08 March 2021	\$15,000	0.09	474.42	\$17,208
69990	credit card	RENT	A	A5	10 February 2021	\$15,500	0.08	484.85	\$17,438
84918	other	MORTGAGE	A	A2	07 September 2021	\$5,000	0.07	155.38	\$5,200
88854	house	RENT	A	A2	07 August 2021	\$5,000	0.07	155.38	\$5,174
90376	other	MORTGAGE	A	A2	07 July 2021	\$5,000	0.07	155.38	\$5,174
90395	Debt consolidation	MORTGAGE	A	A4	07 July 2021	\$5,000	0.08	156.84	\$5,272
90966	home improvement	MORTGAGE	A	A2	07 July 2021	\$5,000	0.07	155.38	\$5,174
92187	home improvement	MORTGAGE	A	A4	07 July 2021	\$2,500	0.08	78.42	\$2,823
92440	vacation	MORTGAGE	A	A2	07 July 2021	\$5,000	0.07	155.38	\$5,594
92507	credit card	OWN	A	A2	07 July 2021	\$5,000	0.07	155.38	\$5,594
92676	home improvement	MORTGAGE	A	A4	07 July 2021	\$5,000	0.08	156.84	\$5,646
93061	Debt consolidation	MORTGAGE	A	A2	07 July 2021	\$5,000	0.07	155.38	\$5,594