

Healthcare Representative

Human Resources

Laboratory Technician

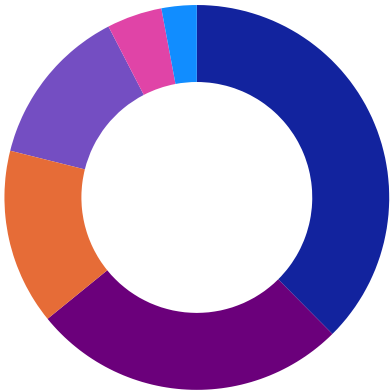
Manufacturing Director

Research Scientist

Sales Executive

Sales Representative

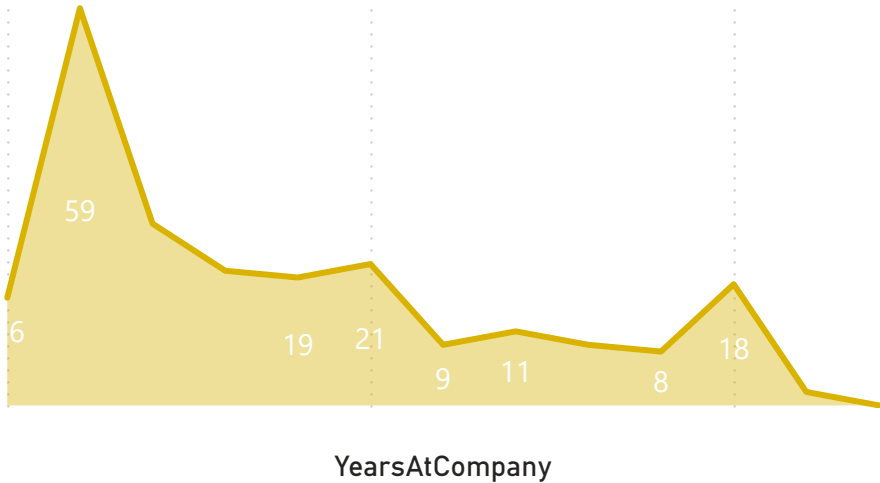
Attrition by Education Field



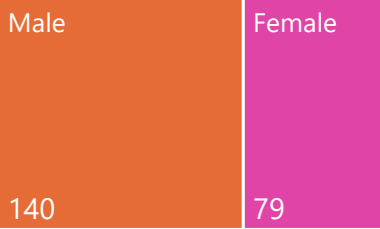
Average age of Employees



Attrition by Years



Attrition by Gender



Gender

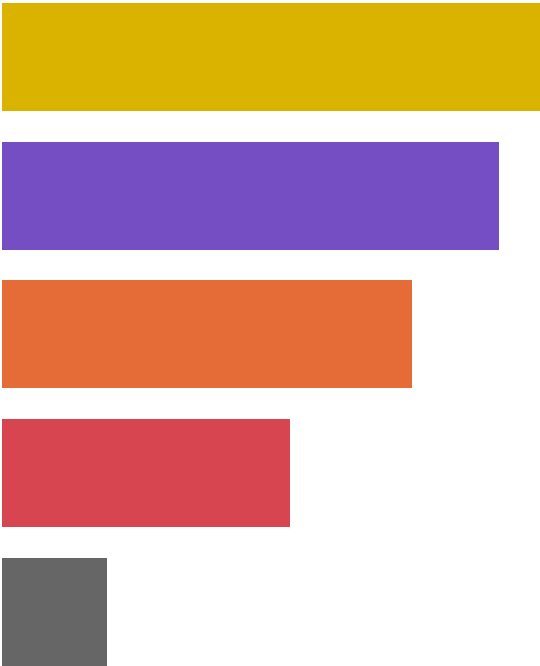
Female

Male

Number of Attrition

Average Salary

Attrition by Job Role



Attrition %

Number of Employees

Average age

Average Years

Attrition by Age



AgeGroup

Stars Given by Job Role

JobRole	1	2	3	4	Total
Healthcare Representative	2	2	1	4	9
Human Resources	5	2	3	2	12
Laboratory Technician	20	8	21	13	62
Manager	1	2	1	1	5
Manufacturing Director	2	2	4	2	10
Research Director	0	1	1	0	2
Research Scientist	13	10	15	9	47
Sales Executive	16	9	18	14	57
Sales Representative	7	10	9	7	33
Total	66	46	73	52	237