

An all-in-one guide for the general user

Friendly Fixtures

User Guide

Bradley Archer 121203

Contents

INTRODUCTION2

NAVIGATION.....2

START PAGE2

HOME PAGE..... ERROR! BOOKMARK NOT DEFINED.

MY PROFILE PAGE3

EDIT FIXTURES PAGE3

VIEW FIXTURES PAGE4

HELP PAGE4

LINKS ERROR! BOOKMARK NOT DEFINED.

Introduction

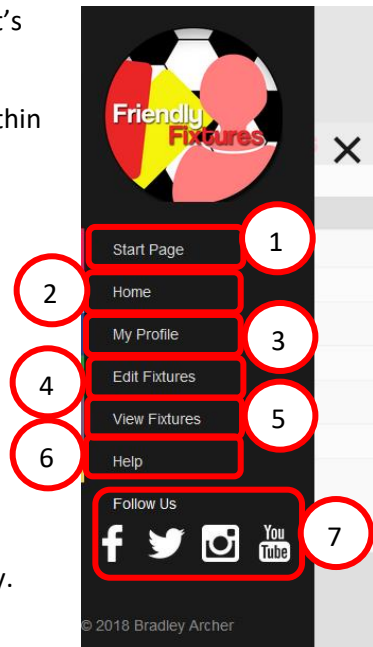
This is the user guide for the Friendly Fixtures application, this should be used if you are having trouble navigating or identifying certain features of the web application.

Navigation

The navigation for this web application was made incredible simple. It's an effortless process of popping out the nav.

This will then open the user to all the navigation options that exist within the website.

1. This will return the user back to the start page of the application
2. This will take the user to the home page
3. To the my profile section of the website
4. Allow the user to add fixtures to the website
5. Allow the users to view the fixtures they have added
6. Allow the user to obtain help from within the website
7. Clickable social media links to get in touch or research the company.



Start Page

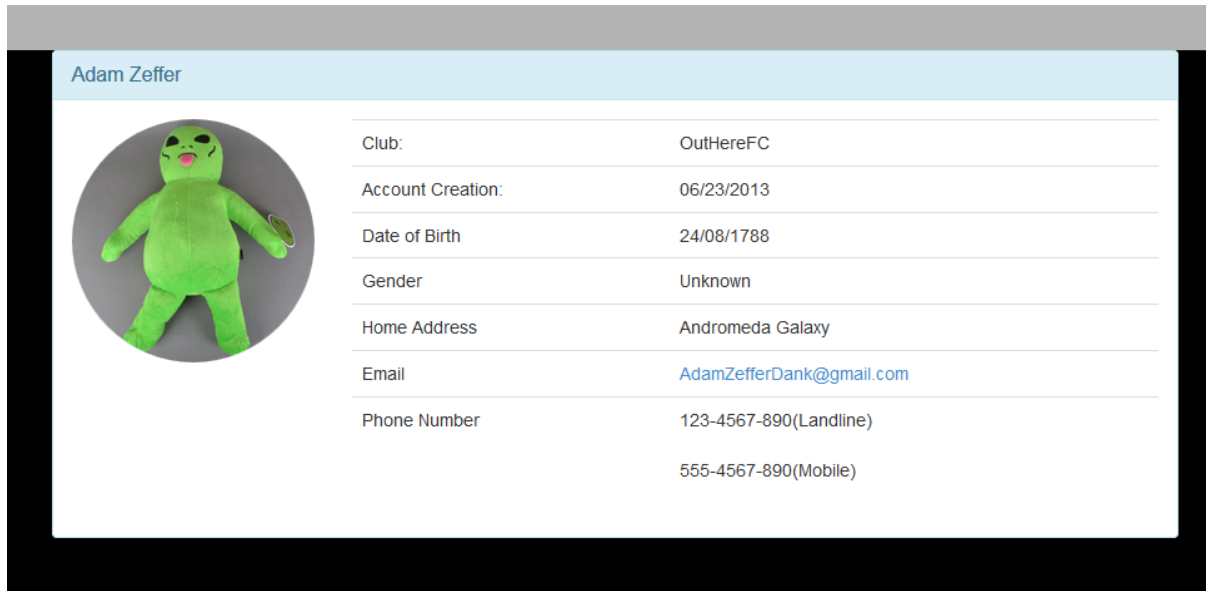


This is the start page of the website, its what you're first greeted with upon opening the website. There aren't many buttons on this page so its easy to navigate.

1. This is the button the user can click to enter the home page, entering the site

2. This will take the user to the contact section of the webpage, where they can download the user guide or contact the company

My Profile Page



Adam Zeffer

Club:	OutHereFC
Account Creation:	06/23/2013
Date of Birth	24/08/1788
Gender	Unknown
Home Address	Andromeda Galaxy
Email	AdamZefferDank@gmail.com
Phone Number	123-4567-890(Landline) 555-4567-890(Mobile)

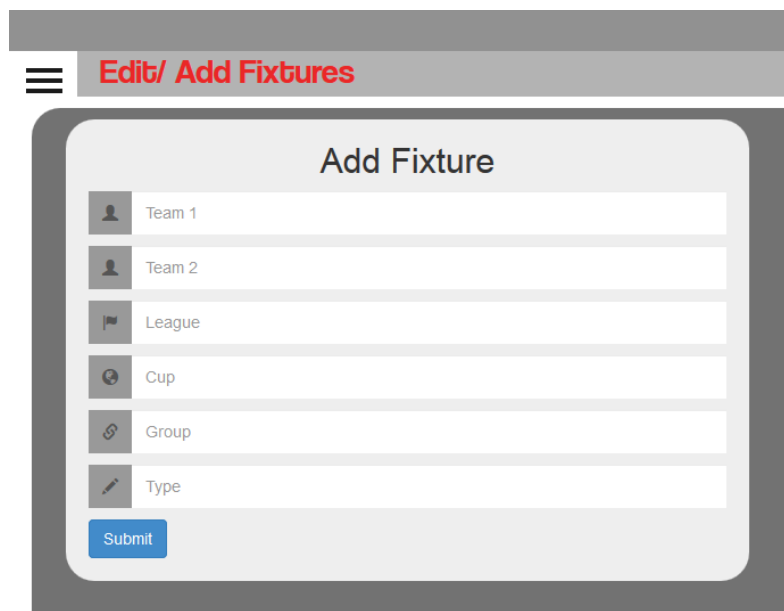
This page will allow the user to view all their personal information that they have added to their profile from within the site. This information cannot be changed unless you use the contact section to get in touch with an admin.

Edit Fixtures Page

Adding fixtures within this application was made very simple by this form that was created for the user.

Simply fill in the input boxes with correct information and then hit 'Submit' this information will then be added to the database.

This information can then be viewed in the 'View Fixtures' part of the website



≡ Edit/ Add Fixtures

Add Fixture

	Team 1
	Team 2
	League
	Cup
	Group
	Type

Submit

View Fixtures Page




[View Fixtures](#)

Team 1	Team 2	League	Cup	Group	Type
Leeds FC	All Whites	FriendCA	FriendGold	A	Friendly
Banber	YoloFC	McMuffins	McMuffinCup	C	Match
Harumba	Tullies	FA Cup	FA Trophy	A	Final
Banana	Apples	Fruit Bowl	Plum	D	Brawl
rerer	rerere	rerere	rerere	rerere	rerere


This is where the user can view all the fixtures that have been added into the database, either manually, or on the application itself

Help Page



This is the help page, here the user can contact the company for queries, or help using the website. This is also where they can download the help document for the site, teaching them how to navigate and use it.

Contact Page


[Contact Us](#)


Name

Email Address

Subject

Choose One:

Message


Our office

Archer, Inc.
369 Cotton Wool Avenue
San Boolesco, NC89 6GN
P: (0115) 9763205

Email Directly:
brad@archer121203@gmail.com

The contact section on this web application allows the user to fill in the form with appropriate information, and then send this information to the company when they hit 'send message'.