



Total Death Percentage

0.91

Total Cases

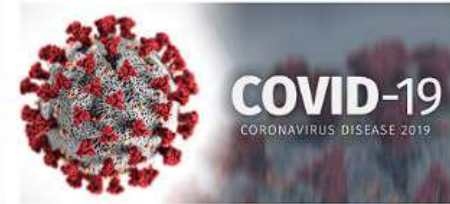
767M

Total Deaths

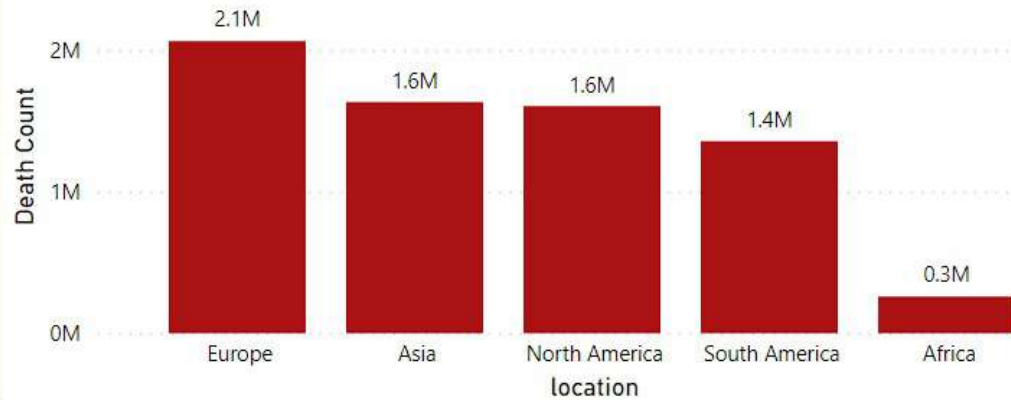
7M

Recovered Cases

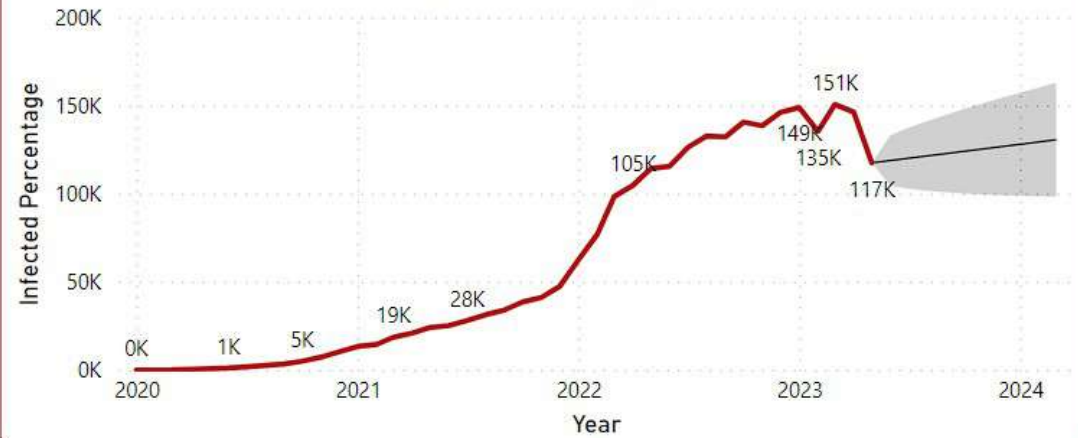
166.29K



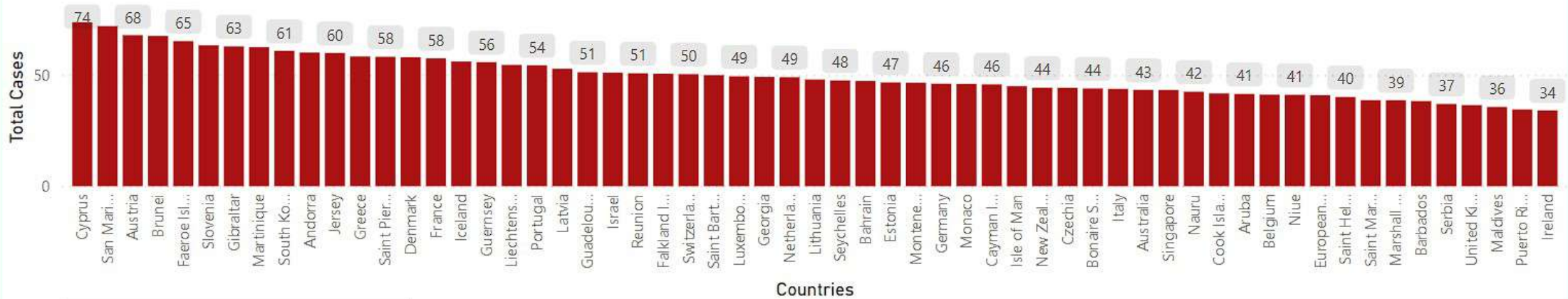
Total Death Count



Total Cases Count



Covid Infected Locations





Total Vaccinations administered

28.87T

Boosters Vaccinated People

4.14T

People Vaccinated

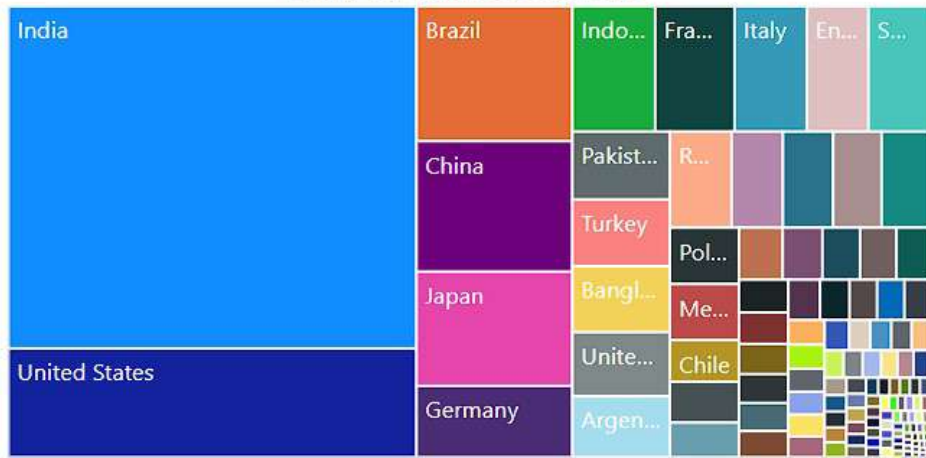
12.33T

Fully Vaccinated People

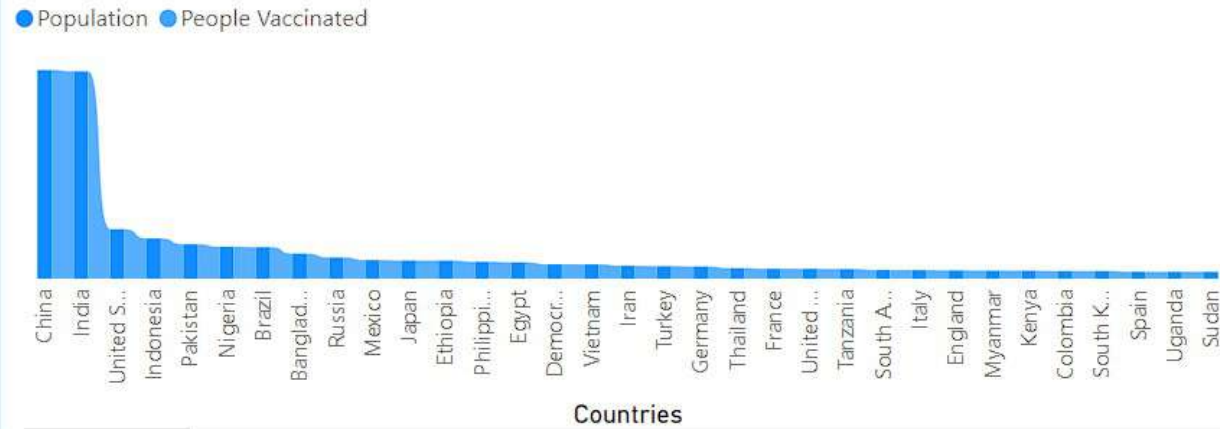
10.61T



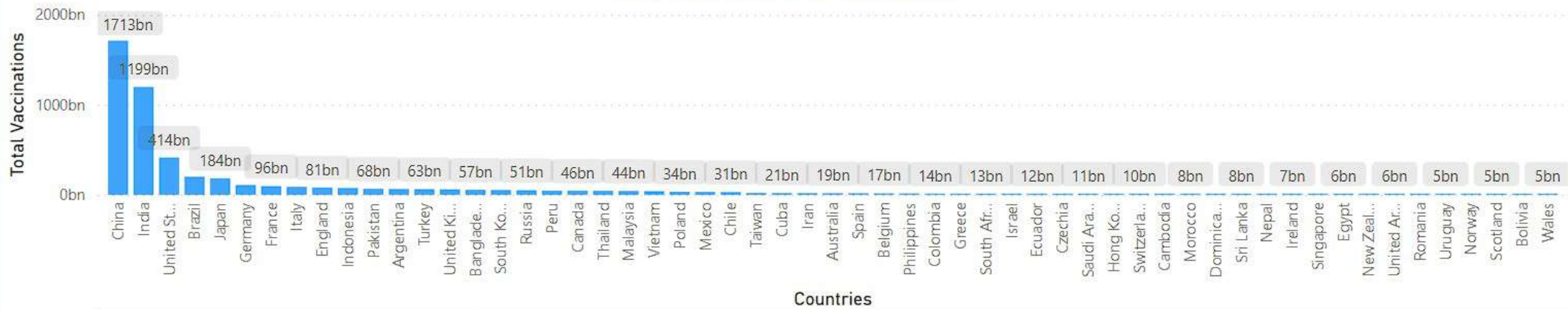
Fully Vaccinated Coverage



People Vaccinated Compared to Population



Vaccinations Administered Countries



Cause Of Deaths

Location	Cardiovascular Deaths	Diabetes Deaths
Afghanistan	739,121.90	11,872.42
Albania	376,593.41	12,479.04
Algeria	344,614.63	8,331.74
American Samoa	351,282.50	0.00
Andorra	135,109.13	9,866.86
Angola	341,743.71	4,877.72
Anguilla	0.00	0.00
Antigua and Barbuda	237,090.62	16,304.46
Argentina	237,834.84	6,847.50
Armenia	422,170.38	8,802.18
Aruba	0.00	14,408.80
Australia	133,553.05	6,281.73
Austria	180,607.65	7,899.40
Azerbaijan	693,047.26	8,802.18
Bahamas	292,111.05	16,304.46
Bahrain	187,790.98	20,451.76
Bangladesh	370,715.73	10,424.72
Barbados	210,521.90	16,799.66
Belarus	548,593.70	6,412.84
Belgium	142,243.72	5,311.02
Belize	219,072.77	21,182.18
Benin	291,979.82	1,225.62
Bermuda	172,759.19	16,094.00
Bhutan	268,727.71	12,070.50
Bolivia	252,922.16	8,529.82
Bonaire Sint Eustatius and Saba	0.00	0.00
Bosnia and Herzegovina	408,088.13	12,479.04
Total	63,622,420.61	2,173,662.60

Diabetes Deaths

2.18M

Cardiovascular Deaths

64.15M

Smokers Deaths

7.87M

Cause Of Deaths



Aged Deaths

● Age 70 Deaths ● Age 65 Deaths ● Age 18+ Deaths



Female Smokers and Male Smokers by Location

● Female Smokers ● Male Smokers

