

Credit Card Transactions Report

Q4

Q3

Q2

Q1

F

M

Revenue

57M

Amount

46M

Total Interest

8.0M

Count

667K

week_start_date

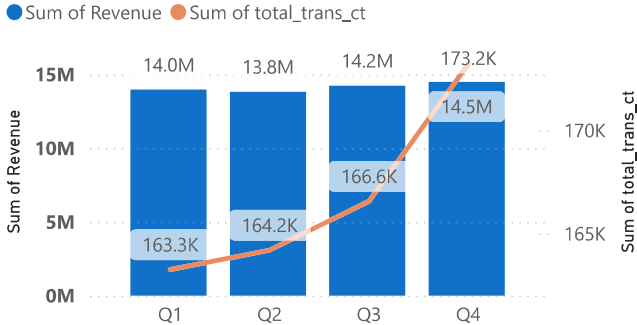
All

Low

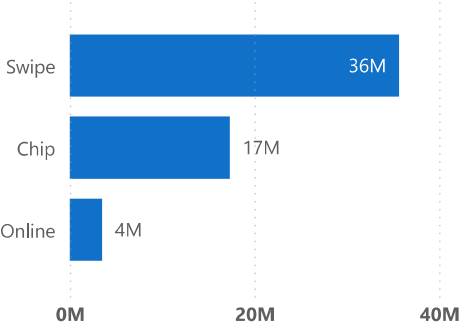
Med

High

QTR Revenue & Total Txn Count



Revenue by Use Chip



Gold

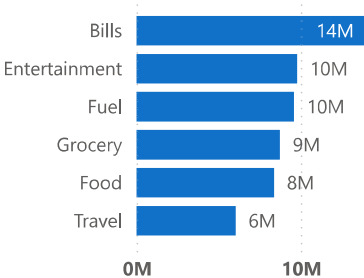
Silver

Blue

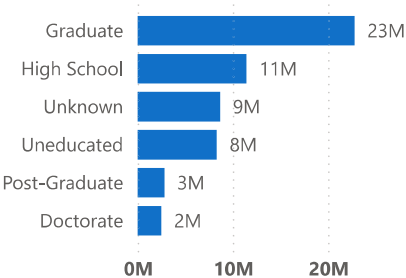
Platinum

card_category	Sum of Revenue	Sum of total_trans_amt	Sum of interest_earned
Blue	47188612	37840749	6614173
Gold	2533682	2091362	384755
Platinum	1135608	953314	161629
Silver	5659109	4647596	821923
Total	56517011	45533021	7982480

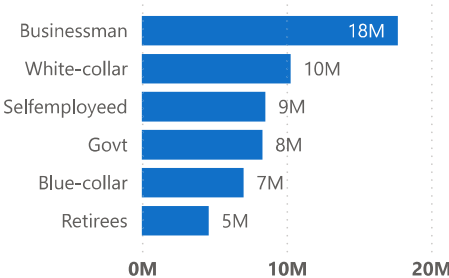
Revenue by Expenditure type



Revenue by Education Level



Revenue by Customer Job



Revenue by Card Category

